# New Jersey Resident Return

#### This Booklet Contains:

- Form NJ-1040 Resident Return
- Form NJ-1040-HW Property Tax Credit/ Wounded Warrior Caregivers Credit Application
- Form NJ-1040-V Payment Voucher
- Form NJ-2450 Claim for Excess Unemployment/ Disability/Family Leave Insurance Contributions
- Form NJ-630 Application for Extension
- Form ST-18 Use Tax Return

**Did you make online, catalog, or out-of-State purchases?** You may owe New Jersey Use Tax. See page 34.

# 2021 NJ-1040

NJ DIVISION OF TAXATION PO BOX 269 TRENTON, NJ 08695-0269

## **File Electronically**

Before you fill out a paper form, consider these reasons why you should file electronically using NJ E-File or New Jersey Online Filing:

- Fastest and most secure way to complete your return
- Easy and accurate
- Direct deposit available

## NJ E-File

You can file your Form NJ-1040 for 2021 using NJ E-File, whether you are a full-year resident or a partyear resident. Use tax software you purchase, go to an online tax preparation website, or have a tax preparer file your return. (You may file both federal and State Income Tax returns.)

INSERT

## **New Jersey Online Filing**

Use the free, enhanced, and upgraded New Jersey Online Filing Service to file your 2021 NJ-1040 return. It's simple and easy to follow the instructions, complete your NJ tax return, and file it online. Any resident (or part-year resident) can use it to file their 2021 NJ-1040 for free.



**State of New Jersey** Department of the Treasury Division of Taxation

Dear Taxpayer,

While much has changed in our world this past year, some things have not. As we do each year, we are introducing the annual NJ-1040 return and instructions. There are some notable changes for 2021, in particular for seniors and young adults. For example, the retirement income exclusions, previously limited to those with income of \$100,000 or less, were expanded. Retirees who are 62 or older and earn:

- More than \$100,000 (up to \$125,000), can exclude 50 percent of their pension and retirement income if they file jointly. Married and civil union couples each can exclude 25 percent if they file separately. Single, Head-of-Household, and Qualifying Widow(er) taxpayers can exclude 37.5 percent. In addition, these filers may also be able to exclude a percentage of any other income they have if they meet the requirements.
- More than **\$125,000 (up to \$150,000)**, can exclude 25 percent of pension and retirement income for joint filers, 12.5 percent each for married or civil union couples filing separately, and 18.75 percent for Single, Head-of Household, and Qualifying Widow(er) filers. They can also exclude a percentage of any additional income if they meet the requirements.

Military personnel also will see enhancements. For Tax Year 2021 and beyond, **combat pay** is not taxable in New Jersey. You do not have to include income received as combat zone compensation on your tax return.

Other income that is exempt from tax includes the State's middle-class tax rebates as well as paycheck protection program loan amounts forgiven through the federal CARES Act.

For Tax Year 2021, New Jersey law extends the Child and Dependent Care Credit to taxpayers with taxable income of \$150,000 or less and allows the credit to be refundable.

There are also changes to the **NJ Earned Income Tax Credit** (NJEITC) program. New Jerseyans who are at least 18 and who cannot claim a qualifying child are eligible for the NJEITC even if they are not eligible for the federal credit due to the age limits. The State credit for these taxpayers is calculated based on the federal maximum credit for taxpayers with no qualifying child. A new law also eliminates the maximum age limit for the credit for those who do not claim a qualifying child.

We have also added the Meals on Wheels in New Jersey Fund to the list of **charitable groups** to which New Jersey taxpayers can contribute. And looking ahead to TY 2022, there are enhancements to the **NJBEST** college savings program allowing you to deduct up to \$10,000 for investing in the plan this year if you make \$200,000 or less.

As always, feel free to contact us if you have any questions. I wish you and your family all the best in the New Year.

John J. Ficara

Acting Director Division of Taxation

### **Table of Contents**

When to File	4
Extension of Time to File	4
Taxpayer Identification	4
Part-Year Residents	5
Filing Status	5
Exemptions	6
Dependent Information	6
Income	7
Schedule NJ-DOP — Disposition of Property	11
Schedule NJ-BUS-1 — Business Income Summary	15
Pension/Retirement Exclusion and Other Retirement Income Exclusion	18
Deductions	22
Property Tax Deduction/Credit	23
Calculating Your Tax Liability	
Credit for Income Taxes Paid to Other Jurisdictions	
Schedule NJ-COJ — Taxes Paid to Other Jurisdiction	
Use Tax Due	
Shared Responsibility Payment	
Withholdings/Payments	
New Jersey Earned Income Tax Credit	40
Wounded Warrior Caregivers Credit	41
Child and Dependent Care Credit	41
Charitable Contributions	43
How to Pay	
Where to Mail Your Return	45
Military Personnel	45
Deceased Taxpayers	
NJ-1040-HW — Property Tax Credit/Wounded Warrior Caregivers	
Credit Application	
County/Municipality Codes	
Tax Table	
Tax Rate Schedules	61
Index	64

#### Do You Have to File a New Jersey Income Tax Return?

You are required to file a return if – your filing status is:	and your gross income from everywhere for the entire year was more than the filing threshold:
Single Married/CU partner, filing separate return	\$10,000
Married/CU couple, filing joint return Head of household Qualifying widow(er)/surviving CU partner	\$20,000
<ul> <li>Also file a return if –</li> <li>You had New Jersey Income Tax withheld and are due a</li> <li>You paid New Jersey estimated taxes for 2021 and are due</li> </ul>	

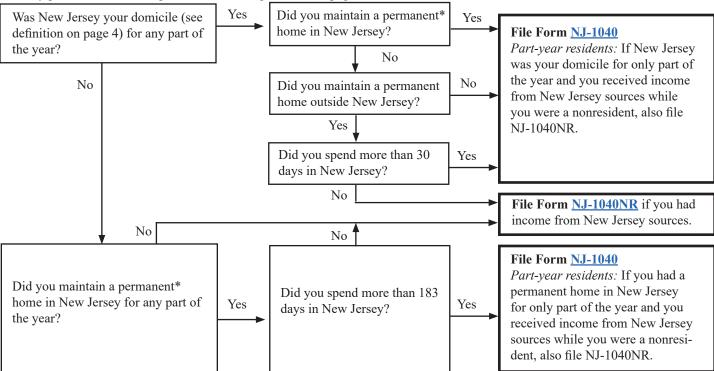
- You paid New Jersey estimated taxes for 2021 and are due a refund.
- You are eligible for a New Jersey Earned Income Tax Credit or other credit and are due a refund.

#### If you are NOT required to file a return and you:

- Are a homeowner or tenant age 65 or older or disabled, you may be eligible for a Property Tax Credit. See the instructions for Form NJ-1040-HW on page 47;
- Provided care for a disabled veteran who is related to you and lived with you, you may be eligible for a Wounded Warrior Caregivers Credit. See the instructions for Form NJ-1040-HW on page 47.

#### Which Form to File

Military personnel and their spouses/civil union partners, see page 45.



\*A home is not permanent if it is maintained only for a temporary period to accomplish a particular purpose (e.g., temporary job assignment). A home used only for vacations is not a permanent home.

**New Jersey Residents Working/Living Abroad.** Use the chart above to determine if you are considered a New Jersey resident for tax purposes. New Jersey residents working or living abroad have the same filing and payment requirements as residents living in New Jersey.

**Part-Year Residents.** There is no part-year resident return. You may have to file both Form NJ-1040 to report income you received for the part of the year you were a resident and Form NJ-1040NR if you had income from New Jersey sources for the part of the year you were a nonresident.

#### Things to Know Before You Begin Your 2021 NJ-1040

Check the following items to avoid mistakes that delay returns and refunds.

#### When to File

In general, your New Jersey Income Tax return is due when your federal income tax return is due. If you are a calendar year filer, your 2021 New Jersey Income Tax return is due by April 18, 2022. Fiscal year filers, see page 5.

#### **Postmark Date**

All New Jersey Income Tax returns postmarked on or before the due date of the return are considered filed on time. Tax returns postmarked after the due date are considered filed late. If the postmark date on your return is after the due date, the filing date for that return is the date we received your return, not the postmark date.

#### **Extension of Time to File**

**There is no extension of time to pay your tax due – only to file.** Penalties and interest will be charged if you pay your tax after April 18, 2022. (Military personnel and civilians providing support to the Armed Forces, see page 45.)

You can receive a six-month extension of time to file if you pay at least 80% of your tax liability (line 44) through with-holdings, estimated payments, or other payments by the original due date, and

- You enclose a copy of your federal Application for Automatic Extension, if filed by paper, and fill in the oval on the front of your NJ-1040; or
- You file Form NJ-630, Application for Extension of Time to File New Jersey Gross Income Tax Return, by April 18, 2022. You can file an extension application online until 11:59 p.m., April 18, 2022, at *nj.gov/taxation*, or use the NJ-630 provided at the front of this booklet.

If you do not meet the requirements for an extension, or you do not file your return by the extended due date, we will deny your extension request and charge penalties and interest from the original due date of the return. (See "Penalties and Interest" on page 45.) You will not receive an approved copy of your extension request. We will notify you only if we deny your request, but not until after you actually file your return.

#### **Filling Out the Form Properly**

- Use only a 2021 return for the 2021 Tax Year.
- Use only blue or black ink.
- Enter last name first on the return. This is different from the federal return.
- Use "State Wages" from box 16 of your W-2, not federal wages (box 1).

- Do not use dollar signs or dashes.
- Do not report a loss on Form NJ-1040 (see page 7).
- If a line does not apply to you, leave it blank. There is an exception for Use Tax, line 50. See page 34.
- To request a refund, you must enter an amount on line 78.

#### Rounding

Instead of making dollars-and-cents entries on your return, you can round and use whole dollar amounts. If you round, do so for all lines, and enter "00" after the decimal for cents.

Round amounts of 50 cents or more up to the next whole dollar. For example, \$26.78 becomes \$27.00.

Round amounts of less than 50 cents down to the next whole dollar. For example, \$13.45 becomes \$13.00.

Round the total, not the amounts used to calculate the total. For example, the sum of \$13.45 and \$46.24 is \$59.69, which becomes \$60.00.

#### **Terms to Know**

**Domicile.** A domicile is the place you consider your permanent home – the place where you intend to return after a period of absence (e.g., vacation, business assignment, educational leave). You have only one domicile, although you may have more than one place to live. Your domicile does not change until you move to a new location with the intent to establish your permanent home there and to abandon your New Jersey domicile. Moving to a new location, even for a long time, does not change your domicile if you intend to return to New Jersey. Your home, whether inside or outside New Jersey, is not permanent if you maintain it only for a temporary period to accomplish a particular purpose (e.g., temporary job assignment). For more information, see <u>GIT-6</u>, *Part-Year Residents and Nonresidents*.

**Principal Residence (Main Home).** A principal residence (main home) is a home you own or rent and actually occupy as your permanent residence. It does not include a vacation home, a "second home," or property you own and rent to someone else. The term main home may be used in place of principal residence in these instructions.

**Spouse/Civil Union Partner.** The term spouse also refers to a spouse who entered into a valid same-sex marriage in another state or foreign nation and a partner in a civil union (CU) recognized under New Jersey law.

#### Line-by-Line Instructions Name and Address

Place the peel-off label from the front of this booklet in the name and address section at the top of the return. **Do not use the label if any of the information is incorrect.** If it has in-

correct information or you do not have a label, print or type the information in the spaces provided. If you are filing jointly, include your spouse's name. Your refund and next year's form will be sent to the address you provide.

**Foreign Address.** Fill in the oval if your mailing address is outside the United States.

**Change of Address.** Fill in the oval if your address has changed since you last filed a New Jersey return or if any of the address information on your label is incorrect.

#### **Social Security Number**

You must enter your Social Security number in the boxes provided on the return, one digit in each box. If you are filing jointly, enter both filers' numbers in the same order as the names.

If you (or your spouse) do not have a Social Security number, contact the Social Security Administration to apply for one. If you are not eligible for a Social Security number, contact the Internal Revenue Service to get an individual taxpayer identification number (ITIN). If you (or your spouse) applied for but have not received an ITIN by the return due date, enclose a copy of your federal Form W-7.

#### **County/Municipality Code**

Enter the four-digit code of your current residence from the table on page 50. Enter one digit in each box.

#### **Federal Extension Filed**

Fill in the oval if you filed a federal Application for Automatic Extension.



Enclose a copy of the federal extension request with your return if you filed it by paper.

For more information on extensions, see page 4.

#### **Part-Year Residents**

If you were a New Jersey resident for only part of the year, list the month and day in the tax year your residency began and the month and day in the tax year it ended. For example, if you moved to New Jersey August 4, 2021, enter 08/04/21 to 12/31/21.

You must file a return if your income for the **entire year** (not just your period of New Jersey residency) was more than the filing threshold for your filing status (see page 3). Only report income you earned while a New Jersey resident.

You must prorate exemptions, deductions, credits, and the pension/retirement and other retirement income exclusions based on the number of months you were a New Jersey resident. For this calculation, 15 days or more is considered a month. If you received income from a New Jersey source while you were a nonresident, you must also file a New Jersey nonresident return. For more information, see <u>GIT-6</u>, *Part-Year Residents and Nonresidents*.

#### **Fiscal Year Filers**

If you are a fiscal year filer, you must file your New Jersey Income Tax return by the 15th day of the fourth month following the close of the fiscal year.

Enter the month that your fiscal year ends in the boxes provided.

#### Lines 1–5 – Filing Status

In general, you must use the same filing status as you do for federal purposes. Fill in only **one** oval.

**Single.** Your filing status is single if you were not married or a partner in a civil union on the last day of the tax year, and you do not qualify to file head of household or qualifying widow(er)/surviving CU partner.

**Married/Civil Union Couples.** If you are married and file a joint federal return, you must also file a joint New Jersey return. If you file separate federal returns, you must also file separate State returns. However, if you are a partner in a civil union, your filing status for New Jersey may not match your federal filing status.

If during the entire tax year one spouse was a resident and the other a nonresident, the resident can file a separate New Jersey return. The resident calculates income and exemptions as if a federal married, filing separate return had been filed. You have the option of filing a joint return, but in that case, your joint income would be taxed as if you both were residents.

If you are filing separately, enter your spouse's Social Security number in the boxes provided.

**Note:** You can file jointly or separately only if you were married or a partner in a civil union on the last day of the tax year.

**Head of Household.** You can use this filing status if you meet the requirements to file as head of household for federal purposes. For more information, visit the IRS website at *irs.gov*.

**Qualifying Widow(er)/Surviving CU Partner.** You can use this filing status if your spouse died in 2019 or 2020 and you meet the requirements to file as Qualifying Widow(er) for federal purposes. For more information, visit the IRS website at *irs.gov.* 

Fill in the oval indicating the year in which your spouse died.

**Civil Unions.** Partners in a civil union must file their New Jersey Income Tax returns using the same filing statuses as spouses under New Jersey Gross Income Tax Law. If you are a partner in a civil union, your New Jersey filing status may not match your federal filing status.

For more information, see GIT-4, Filing Status.

#### **Exemptions – Lines 6–12**

Fill in the ovals that apply. For each line, enter a total in the boxes to the right and complete the calculation. The number of exemptions you are claiming must be entered in the boxes or the exemption(s) will be disallowed. The number of ovals filled in must equal the number of exemptions claimed.

#### Line 6 – Regular Exemptions

You can claim a \$1,000 exemption for yourself and your spouse/CU partner (if filing a joint return) or your Domestic Partner.

**Note:** The domestic partnership must be registered in New Jersey by the last day of the tax year. You can only claim your domestic partner if they do not file a New Jersey return. You must enclose a copy of your Certificate of Domestic Partnership the first time you claim the exemption.

#### Line 7 – Senior 65+

You can claim a \$1,000 exemption if you were 65 or older on the last day of the tax year (born in 1956 or earlier). If you are filing jointly, your spouse can take a \$1,000 exemption if they were 65 or older on the last day of the tax year. You **cannot** claim this exemption for your domestic partner or dependents.

You must enclose proof of age such as a copy of a birth certificate, driver's license, or church records the first time you claim the exemption(s).

#### Line 8 – Blind or Disabled

You can claim a \$1,000 exemption if you were blind or disabled on the last day of the tax year. If you are filing jointly, your spouse can take a \$1,000 exemption if they were blind or disabled on the last day of the tax year. You **cannot** claim this exemption for your domestic partner or dependents.

You must enclose a copy of the doctor's certificate or other medical records evidencing legal blindness or total and permanent disability the first time you claim the exemption(s).

#### Line 9 – Veteran Exemptions

You can claim a \$6,000 exemption if you are a military veteran who was honorably discharged or released under honorable circumstances from active duty any time before the last day of the tax year. If you are filing jointly, your spouse can also take this exemption if they are a military veteran who meets the requirements. You cannot claim this exemption for your domestic partner or dependents.

You must provide official documentation showing that you were honorably discharged or released under honorable circumstances from active duty the first time you claim the exemption(s). Your documentation must list your character of service (discharge). A list of acceptable documentation and ways to submit it is available on our website at *nj.gov/treasury/taxation/military/vetexemption-documentation.shtml*.

#### Line 10 – Qualified Dependent Children

You can claim a \$1,500 exemption for each child who qualifies as your dependent for federal tax purposes.

#### Line 11 – Other Dependents

You can claim a \$1,500 exemption for each other dependent who qualifies as your dependent for federal tax purposes.

#### Line 12 – Dependents Attending Colleges

You can claim an additional \$1,000 exemption for each dependent student if all the requirements below are met. You **cannot** claim this exemption for yourself, your spouse, or your domestic partner.

- Student must be claimed as a dependent on line 10 or 11.
- Student must be under age 22 on the last day of the tax year (born 2000 or later).
- Student must attend full-time. Full-time is determined by the school.
- Student must spend at least some part of each of five calendar months of the tax year at school.
- The educational institution must be an accredited college or post-secondary school, maintain a regular faculty and curriculum, and have a body of students in attendance.
- You must have paid one-half or more of the tuition and maintenance costs for the student. Financial aid received by the student is not calculated into your cost when totaling one-half of your dependent's tuition and maintenance. However, the money earned by students in college work study programs is income and is taken into account.

#### Line 13 – Total Exemption Amount

Add the amounts on lines 6 through 12 and enter the total. Add the amounts from the lines, not the numbers in the boxes.

#### Line 14 – Dependent Information

Enter the full name, Social Security number, and birth year for each dependent child or other dependent you claimed on line 10 or 11. Fill in the oval for each dependent who does not have health insurance coverage (including NJ Family Care/Medicaid, Medicare, private, or other health insurance) on the date you file the return.

Enter the same Social Security number, individual taxpayer identification number (ITIN), or adoption taxpayer identification number (ATIN) for each dependent that you entered on your federal return. If you do not provide a valid Social Security number, ITIN, or ATIN for a dependent, the exemption will be denied.

If you have more than four dependents, enter the information for your first four dependents on the lines provided. Enclose a statement listing the information for your additional dependents.

**Note:** If you qualify for the New Jersey Earned Income Tax Credit (see instructions for line 57) and you listed a "qualifying child" on your federal Schedule EIC who is not claimed as your dependent for New Jersey purposes, you must enter the child's name, Social Security number, and birth year.

#### Income Lines 15–26

Gross income means **all** income you received in the form of money, goods, property, and services unless specifically exempt by law. You must report taxable income from everywhere, whether from inside or outside the State (worldwide). Report all income on the proper lines. For example, do not enter pension income on the wage line.

Accounting Method. Use the same accounting method for New Jersey Income Tax that you used for federal income tax purposes. Income must be recognized and reported in the same period as it is recognized and reported for federal purposes.

**Reporting Losses.** If you have a net loss in any category of income, remember the following:

- You cannot report a loss on your NJ-1040 (e.g., in parentheses or as a negative number);
- You can net losses with gains in the same category of income. For example, you can subtract gambling losses from gambling winnings during the tax year;
- You cannot apply a net loss in one category of income against income or gains in a different category on your NJ-1040. For example, you cannot subtract gambling losses from your wages;
- If you have a net loss in any income category, make no entry on that line of your NJ-1040. Do not enter zero. Do not enter the amount of the loss in parentheses or as a negative number;
- No carryback or carryover of losses is allowed when reporting income on your NJ-1040.

**Income Taxed by Another Jurisdiction.** If you have income that is taxed both by New Jersey and another jurisdiction outside New Jersey, you may be eligible for a credit against your New Jersey tax. (See instructions for line 43.)

#### **Examples of Taxable Income**

New Jersey taxable income includes:

- Wages and other compensation;
- Interest and dividends (including interest paid on income tax refunds);
- Earnings on nonqualified distributions from (1) qualified state tuition program accounts, including the New Jersey

Better Educational Savings Trust program (NJBEST) accounts, or (2) qualified state 529A Achieving a Better Life Experience program (ABLE) accounts;

- Net profits from business, trade, or profession;
- Net gains or income from sale or disposition of property;
- Pensions, annuities, and IRA withdrawals;
- Net distributive share of partnership income;
- Net pro rata share of S corporation income;
- Net rental, royalty, and copyright income;
- Net gambling winnings, including New Jersey Lottery winnings from prize amounts over \$10,000;
- Alimony;
- Estate and trust income;
- Income in respect of a decedent;
- Prizes and awards, including scholarships and fellowships (unless they satisfy the conditions on page 18);
- Value of residence provided by employer;
- Fees for services rendered, including jury duty.

New Jersey taxable income also includes the following that are not subject to federal income tax:

- Interest from obligations of states and their political subdivisions, other than New Jersey and its political subdivisions;
- Income earned by a resident from foreign employment;
- Certain contributions to pensions and tax-deferred annuities;
- Employee contributions to federal Thrift Savings Funds, 403(b), 457, SEP, or any other type of retirement plan other than 401(k) Plans.

#### Examples of Exempt (Nontaxable) Income

Do not include the following income when determining if you must file a return. These items should not appear anywhere on your form except for tax-exempt interest, which you report on line 16b.

- Middle-Class Tax Rebates
- Paycheck Protection Program (PPP) loan amounts forgiven through the federal CARES Act or federal Paycheck Protection Program
- Economic Impact Payments (stimulus payments)
- Federal Social Security
- Railroad Retirement (Tier 1 and Tier 2)
- United States military pensions and survivor's benefit payments
- Life insurance proceeds received because of a person's death
- Employee's death benefits
- Permanent and total disability, including VA benefits
- Temporary disability received from the State of New Jersey or as third-party sick pay

- Workers' Compensation
- Gifts and inheritances
- Qualifying scholarships or fellowship grants
- New Jersey Lottery winnings from prizes in the amount of \$10,000 or less
- Unemployment Compensation received from the state (but not supplemental unemployment benefit payments)
- Family Leave Insurance (FLI) benefits
- Interest and capital gains from (1) obligations of the State of New Jersey or any of its political subdivisions; or (2) direct federal obligations exempt under law, such as U.S. Savings Bonds and Treasury Bills, Notes, and Bonds
- Distributions paid by mutual funds to the extent the distributions are attributable to interest earned on federal obligations
- Certain distributions from New Jersey qualified investment funds
- Earnings on qualified distributions from (1) qualified state tuition program accounts, including the New Jersey Better Educational Savings Trust program (NJBEST) accounts, or (2) qualified state 529A Achieving a Better Life Experience program (ABLE) accounts
- Employer and employee contributions to 401(k) Plans up to the federal limit (but not federal Thrift Savings Funds)
- Some benefits received from certain employer-provided cafeteria plans (but not salary reduction or premium conversion plans). See Technical Bulletin <u>TB-39</u>.
- Benefits received from certain employer-provided commuter transportation benefit plans (but not salary reduction plans). See Technical Bulletin <u>TB-24(R)</u>.
- Contributions to and distributions from Archer MSAs if they are excluded for federal income tax purposes
- Direct payments and benefits received under homeless persons assistance programs
- Homestead Benefits
- Senior Freeze (Property Tax Reimbursement) program benefits
- Income Tax refunds (New Jersey, federal, and other jurisdictions), but not interest paid on refunds
- New Jersey Earned Income Tax Credit payments
- Welfare
- Child support
- Amounts paid as reparations or restitution to Nazi Holocaust victims
- Assistance from a charitable organization, whether in the form of cash or property
- Cancellation of debt
- Amounts received as damages for wrongful imprisonment

- Qualified disaster relief payments excluded under IRC §139
- Payments from the September 11th Victim Compensation Fund

#### Line 15 – Wages, Salaries, Tips, etc.

Enter the total of State wages, salaries, tips, bonuses, commissions, etc. from **all** employment both inside and outside New Jersey. Take the amount from box 16 of your W-2 (see sample on page 9). Include all payments whether in cash, benefits, or property.

If you were employed outside New Jersey, you may need to adjust your wages to reflect New Jersey tax law. For example, if you had a Section 125 cafeteria plan that is taxable for New Jersey purposes but is not included in box 16 of your W-2, you must add that amount back into your State wages.

**Retirement Plans.** Under New Jersey law, contributions to retirement plans (other than 401(k) Plans) are included in State wages on the W-2 in the year the wages are earned. This may cause your State wages (box 16) to be higher than your federal wages (box 1).

**Meals and/or Lodging.** You can exclude meals and/or lodging reported as wages on your W-2 if:

- 1. The meals and/or lodging were provided on the business premises of your employer; and
- 2. The meals and/or lodging were provided for the convenience of your employer; and

#### For lodging only:

3. You were required to accept the lodging as a condition of your employment.

If you exclude the value of meals and/or lodging from your wages, you **must** enclose a signed statement explaining how you met these conditions. If you do not enclose the statement, your wages will be changed back to the full amount shown on your W-2.

New Jersey State Police officers **cannot** exclude food and maintenance payments received as part of their union contract. These payments do not meet the criteria above.

**Employee Business Expenses.** Employee business expenses are **not** deductible for New Jersey tax purposes. However, you can exclude reimbursements for employee business expenses reported as wages on your W-2 if:

- 1. The reimbursements are for job-related expenses;
- 2. You are required to and do account for these expenses to your employer; and
- 3. You are reimbursed by your employer in the exact amount of the allowable expenses.

If you received excludable reimbursements for employee business expenses that were included in wages on your W-2, enclose a statement explaining the amount you are excluding and your reasons. Also, enclose a copy of your federal Form 2106.

**Federal Statutory Employees.** If you are considered a "statutory employee" for federal tax purposes, you cannot deduct your business expenses unless you are self-employed or an independent contractor under New Jersey law. The federal label of "statutory employee" has no meaning for New Jersey tax purposes. Business expenses can only be deducted from the business income of a self-employed individual. See the instructions for Schedule NJ-BUS-1, Part I (Net Profits From Business) on page 15.

**Moving Expenses.** Moving expenses are **not** deductible for New Jersey Income Tax purposes.

You can, however, exclude reimbursements for the following moving expenses if you met the federal requirements to claim moving expenses that were in effect on December 31, 2017, **and** the expenses were included in wages on your W-2:

- 1. The cost of moving your household goods and personal effects from the old home to the new home.
- 2. The actual expenses you incurred for traveling, meals, and lodging when moving yourself and your family from your old home to your new home.

Reimbursements for any other moving expense cannot be excluded from income.

If you received excludable reimbursements for moving expenses that were included in wages on your W-2, enclose a statement explaining the amount you are excluding and your reasons.

**Compensation for Injuries or Sickness.** Certain amounts received for personal injuries or sickness are not subject to tax. You can exclude such amounts included as wages on your W-2 if:

- 1. The payments were compensation for wage loss that resulted from absence due to your injury or sickness; and
- 2. The payments were due and payable under an enforceable contractual obligation under the plan; and
- 3. The payments were not related to sick leave wage continuation, which is largely discretionary and payments are made regardless of the reason for absence from work.

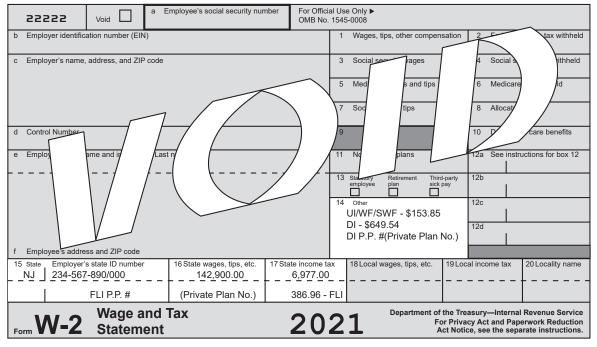
If such payments are included in wages on your W-2, enclose Form <u>NJ-2440</u>.

Enclose document

You must enclose all W-2s with your tax return. **Do not** attach them to your return.

If you paid taxes to another jurisdiction on wages entered on this line, see the instructions for line 43.

**Part-Year Residents.** You must determine from each W-2 the portion of your "State wages, tips, etc." (box 16) that you earned while you were a New Jersey resident. If your W-2 includes only wages you earned while you were a resident, use the amount from box 16. If your employer did not separate your resident and nonresident wages on the W-2, you must apportion the amount in box 16 according to the time you lived in New Jersey. Include only the actual amount you earned while you were a resident.



#### Sample W-2 (This form is for illustration only and is not reproducible.)

If the total amount reported on a W-2 is for income from an out-of-State source while you were a nonresident, do not include that income on your resident return.

#### Line 16a – Taxable Interest Income

Enter all of your taxable interest from sources both inside and outside New Jersey.

Common sources of taxable interest:

- Banks:
- Savings and loan associations; ٠
- Credit unions:
- Savings accounts;
- Checking accounts;
- Bonds and notes:
- Certificate of deposit;
- Life insurance dividends;
- Earnings on nonqualified distributions from qualified state tuition program accounts including NJBEST (New Jersey Better Educational Savings Trust program) accounts:
- Earnings on nonqualified distributions from qualified state 529A ABLE (Achieving a Better Life Experience) accounts:
- Distributions from Coverdell education savings accounts (ESAs), but only the earnings portion;
- Ginnie Maes, Fannie Maes, Freddie Macs;
- Repurchase agreements;
- Obligations of states and their political subdivisions, other than New Jersey;
- Grantor trusts;
- Any other interest not specifically exempt.

Do not include on this line:

- Interest that was earned and paid to a sole proprietorship, a partnership, or an S corporation. Report on Schedule NJ-BUS-1. Note: If you received a Form 1099 from a partnership or an S corporation for interest paid or deemed to have been paid to you, you must include that interest on line 16a;
- Interest that was earned and paid to an estate or trust • (other than a grantor trust). Report on line 26.

Forfeiture Penalty for Early Withdrawal. If you incur a penalty by withdrawing a time deposit early, you can subtract the amount of the penalty from your interest income.



**Enclose** If line 16a is more than \$1,500, enclose a copy of Schedule B, federal Form 1040.

Part-Year Residents. Include only the interest you received while you were a resident of New Jersey.

#### Line 16b – Tax-Exempt Interest Income

Enter all of your tax-exempt interest, including the exempt portion of a distribution from a New Jersey qualified investment fund. **Do not** include interest earned on your IRA(s) on this line. If you made a withdrawal from your IRA, see the instructions for lines 20a and 20b.

For more information on tax-exempt interest income and New Jersey qualified investment funds, see GIT-5, Nontaxable Investment Income.

Enclose If line 16b is more than \$10,000, you must document enclose a listing of the amount received from each source. If the total of lines 16a and 16b is different from the federal interest total, enclose a statement explaining the difference.

Part-Year Residents. Include only the interest you received while you were a resident of New Jersey.

#### Line 17 – Dividends

Enter the dividends you received from investments (e.g., from stocks, mutual funds) or other income-producing activities that do not constitute a trade or business. The total taxable dividends received, regardless of where earned, must be reported.

Taxpayers, including partners in a partnership and shareholders of an S corporation, report global intangible low-taxed income (GILTI) as dividend income when the income is actually distributed from earnings and profits. For more information, see "IRC §951A: Reporting and Payment/Pass-through Entities" at nj.gov/treasury/taxation/TCJA.shtml.

Do not include on this line:

- Dividends that were earned and paid to a sole proprietorship, a partnership, or an S corporation. Report on Schedule NJ-BUS-1. For more information on reporting partnership or S corporation income, see GIT-9P, Partnership Income, or GIT-9S, Income From S Corporations:
- Dividends that were earned and paid to an estate or trust (other than a grantor trust). Report on line 26.

Capital Gains Distributions. Do not report capital gains distributions you received from mutual funds or other regulated investment companies on this line. Report this income on line 2, Schedule NJ-DOP.

Tax-Free Distributions. A distribution that is a return of your investment or capital and does not come from earnings or profits is a nontaxable capital or tax-free distribution. These distributions reduce the basis of the stock or investment and are not taxable until your investment is fully recovered.

Insurance Premiums. Dividends you received from insurance companies are not taxable unless the amount you received is more than the premiums paid. Any interest from accumulated

10 .

insurance dividends is taxable, and you must report it on line 16a.

Part-Year Residents. Include only the dividends you received while you were a resident of New Jersey.

#### Line 18 – Net Profits From Business

Complete Part I of Schedule NJ-BUS-1 and enter on line 18 the amount from line 4 of Part I. If the amount on line 4 is a loss, make no entry on line 18. See instructions on page 15.



Enclose Schedule NJ-BUS-1 and a copy of the federal Schedule C (or C-EZ or F) for each business with your return.

#### Line 19 – Net Gains or Income From **Disposition of Property**

Complete Schedule NJ-DOP and enter the amount from line 4. If the amount on line 4 is a loss, make no entry on line 19.

#### Do not include on Schedule NJ-DOP:

- Gains/losses from the disposition of property owned by a sole proprietorship, a partnership, or an S corporation. Report on Schedule NJ-BUS-1;
- Gains/losses from the disposition of property owned by an estate or trust (other than a grantor trust). Report on line 26.



Enclose Schedule NJ-DOP with your return.

#### **Schedule NJ-DOP** Net Gains or Income From Disposition of Property

Report your capital gains and income from the sale or exchange of property. You can deduct the expenses of the sale and your basis in the property from the sales price. In general, when calculating your gain or loss, you will use the cost or adjusted basis that you used for federal purposes. However, if you sold an interest in a partnership, a sole proprietorship, or rental property, you may be required to use a New Jersey adjusted basis. If you sold S corporation shares, you **must** use your New Jersey adjusted basis.

Sale of Principal Residence (Main Home). Capital gain is calculated the same way as for federal purposes. Any amount that is taxable for federal purposes is taxable for New Jersey purposes. You may qualify to exclude all or part of the gain from your income. For more information on reporting capital gains for the sale of a main home, visit the IRS website at *irs.gov*.

Installment Sales. You must report all gains from installment sales in the same year as they are reported for federal purposes. If the New Jersey basis is different from the federal basis, you must make a New Jersey installment sale calculation and report the New Jersey gain.

Depreciation and Expense Deduction. New Jersey and federal depreciation and expense deduction limits are different. A New Jersey depreciation adjustment may be required for assets placed in service on or after January 1, 2004. Complete the Gross Income Tax Depreciation Adjustment Worksheet GIT-DEP to calculate the adjustment.

Complete Liquidation. If you had an interest in a partnership, sole proprietorship, or S corporation that sold or disposed of virtually all of its assets in conjunction with the complete liquidation of the entity, you must report your portion of the gain or loss from the sale or disposition of those assets.

#### Line 1: List of Transactions

List any New Jersey taxable transaction(s) as reported on your federal Schedule D, indicating the gain or loss for each transaction in column f. In listing the gain or loss on disposition of rental property, you must take into consideration the New Jersey adjustment from Worksheet GIT-DEP, Part I, line 6.

Do not include gains or losses from the sale of exempt obligations. See GIT-5, Nontaxable Investment Income.

There is no distinction between active and passive losses for New Jersey purposes. You cannot carry back or carry forward such losses when reporting income on Form NJ-1040. You can deduct federal passive losses in full in the year incurred against any gain within the same category of income, but only in the year that it occurred.

#### Line 2: Capital Gains Distributions

Enter your capital gains distributions from Form 1099-DIV(s) or similar statement(s). Do not include capital gains from a New Jersey Qualified Investment Fund that are attributable to qualified exempt obligations or gains from mutual funds to the extent attributable to federal obligations. For more information on New Jersey qualified investment funds, see GIT-5, Nontaxable Investment Income.

#### Line 3: Other Net Gains

Enter the net gains or income less net losses from disposition of property not included on lines 1 or 2 of Schedule NJ-DOP.

#### Line 4: Net Gains

Enter the total of the amounts listed on line 1, column f and lines 2 and 3, netting gains with losses. Enter this amount on line 19, Form NJ-1040. If the netted amount is a loss, enter zero here and make no entry on line 19, Form NJ-1040.

Part-Year Residents. Include only the amounts you received while you were a resident of New Jersey.

## Line 20a – Taxable Pension, Annuity, and IRA Distributions/Withdrawals

Retirement income such as pensions, annuities, and certain IRA withdrawals is taxable in New Jersey. The New Jersey taxable amount may be different from the federal amount. Enter the taxable portion on line 20a.

Common types of taxable retirement income:

- Pensions from the private sector;
- Federal, state, and local government, and teachers' pensions;
- Keogh Plan distributions;
- 401(k) Plan distributions;
- Early retirement benefits;
- Amounts reported as pension on Schedule NJK-1, Partnership Return Form NJ-1065;
- Civil Service pensions and annuities, even if based on credit for military service. These are received from the U.S. Office of Personnel Management.

Common types of nontaxable retirement income (do not report on this return):

- Social Security benefits;
- Railroad Retirement benefits;
- Public or private disability pension benefits until the year you turn 65. Beginning with the year you turn 65, the benefits are treated as ordinary pension income;
- U.S. Military pensions and survivor's benefit payments. (Most are received from the U.S. Department of Finance and Accounting Service.)

**Part-Year Residents.** Include only the taxable amounts you received while you were a resident of New Jersey.

#### **Types of Retirement Plans**

Retirement plans are either noncontributory or contributory.

**Noncontributory.** You made no contributions to your plan. Amounts you receive from these plans are fully taxable. Enter the amount from your 1099-R on line 20a.

**Contributory (Other Than IRAs).** You made contributions to your plan. Contributions are usually made through payroll deductions and, in general, are taxed when they are made.

Contributions made to a retirement plan (other than a 401(k) Plan) prior to moving to New Jersey are considered to have been previously taxed. These plans also may include employer contributions and earnings, which have not been taxed.

Since you have already been taxed on your contributions, you must determine which portion of your distribution is taxable and which is excludable. There are two methods of calculating the taxable and excludable amounts: Three-Year Rule Method and General Rule Method. To determine which method to use, complete Worksheet A on page 13 the year you begin receiving pension and annuity payments.

**Note:** If you received a distribution from a 401(k) Plan, do not complete Worksheet A. See the section on 401(k) Plans on page 13. If you made a withdrawal from an IRA, do not complete Worksheet A or B. Instead, complete Worksheet C. See the section on IRAs on page 13.

**Three-Year Rule Method.** Use this method if you will recover all your contributions within 36 months from the date you receive your first payment from the plan, and both you and your employer contributed to the plan.

Do not report pension and annuity payments as income on line 20a until you have recovered all of your contributions. Instead, report these amounts on line 20b. Once you have recovered your contributions, the payments you receive are fully taxable and must be reported on line 20a.

**General Rule Method.** You must use this method if you will not recover your contributions within 36 months from the date you receive your first payment from the plan *or* if your employer did not contribute to the plan. Part of your pension is excludable and part is taxable every year. The excludable amount represents your contributions. Complete Worksheet B in the year you receive your first payment from the plan and keep it for your records. You will need it for calculations in future years. Recalculate the percentage on line 3 of Worksheet B only if your annual pension payments decrease.

#### Lump-Sum Distributions and Rollovers

When you receive a lump-sum distribution of the entire balance from a qualified employee pension, annuity, profit-sharing, or other plan, any amount that exceeds your previously taxed contributions must be included in your income in the year received. New Jersey has no provision for income averag-

12 ·

ing of lump-sum distributions. Report the taxable amount on line 20a and the excludable amount on line 20b.

If you roll over a lump-sum distribution from an IRA or a qualified employee pension or annuity plan into an IRA or other eligible plan, do not report the rollover on line 20a or 20b if it qualifies for deferral for federal tax purposes. The amount rolled over (minus previously taxed contributions) will be taxable when it is withdrawn.

#### 401(k) Plans

- 1. Contributions made on or after January 1, 1984, were not taxed when they were made. If all of your contributions were made on or after that date, your distributions are fully taxable unless your contributions exceed the federal limit. If your contributions exceed the federal limit, you must calculate the taxable and excludable portions of your distributions using one of the methods described under contributory plans.
- 2. Contributions made before January 1, 1984, were taxed when they were made. If you made contributions before that date, you must calculate the taxable and excludable portions of your distributions using one of the methods described under contributory plans.

For more information on pension and annuity income, see <u>GIT-1 & 2</u>, *Retirement Income*.

#### IRAs

Your IRA consists of contributions, earnings, and certain amounts rolled over from pension plans. In general, your contributions were taxed when they were made and are not taxable when you make a withdrawal. All the earnings and any amounts rolled over tax-free are taxable when withdrawn.

Use Worksheet C to calculate the taxable and excludable portions of your IRA withdrawal. If you made withdrawals from multiple IRAs, you can use a separate worksheet for each or combine all IRAs on one worksheet.

**Lump-Sum Withdrawal.** If you withdraw the total amount from an IRA, all the earnings and any amounts rolled over tax-free are taxable. You must report these amounts in the year you make the withdrawal.

**Periodic Withdrawals.** If you make withdrawals over a period of years, the part of the annual distribution that represents earnings is taxable. The amount taxable for New Jersey purposes may be different from the amount you report on your federal return.

For more information on IRA withdrawals, see <u>GIT-1 & 2</u>, *Retirement Income*.

Worksheet A	
Which Pension Method to Use	

2. Your contributions to the plan	
3. Subtract line 2 from line 1	
(a) If line 3 is "0" or more, <i>and</i> both you and your employer contributed to the plan, you can use the	e Three-Year Rule Method.
(b) If line 3 is less than "0," or your employer did not contribute to the plan, you must use the Gene	ral Rule Method.
(Keep for your records)	

#### Worksheet B General Rule Method

1. Your previously taxed contributions to the plan	1.
2. Expected return on contract*	
3. Percentage excludable (Divide line 1 by line 2)	3%
4. Amount received this year	4
5. Amount excludable (Multiply line 4 by line 3) Enter here and on line 20b, Form NJ-1040	5
<ul><li>6. Taxable amount (Subtract line 5 from line 4. Enter here and on line 20a, Form NJ-1040)</li></ul>	6

\*The expected return on the contract is the amount receivable. If life expectancy is a factor under your plan, you must use federal actuarial tables to calculate the expected return. The federal actuarial tables are contained in the Internal Revenue Service's Publication 939, *General Rule for Pensions and Annuities*. Contact the IRS for this publication. If life expectancy is not a factor under your plan, the expected return is found by totaling the amounts to be received.

(Keep for your records)

Worksheet C IRA Withdrawals			
Part I – Calculating Taxable and Excludable Amounts			
1. Value of IRA on 12/31/21.         Include contributions made for the tax year from 1/1/22 – 4/15/221.			
2. Total distributions from IRA during the tax year. Do not include tax-free rollovers 2.			
3. Total Value of IRA. Add lines 1 and 2			
Unrecovered Contributions:         Complete either line 4a or 4b. Then continue with line 5.         4a. First year of withdrawal from IRA:         Enter the total of IRA contributions that were previously taxed			
<ul> <li>6. Divide line 5 by line 3. (Enter the result as a decimal.)</li></ul>			
Part II – Unrecovered Contributions (For Second and Later Years) See Part III if you did not complete Worksheet C in prior years.			
9. Last year's unrecovered contributions. From line 4 of last year's Worksheet C9.			
10. Amount withdrawn last year. From line 2 of last year's Worksheet C10.			
11. Taxable portion of last year's withdrawal. From line 7 of last year's Worksheet C 11.			
12. Contributions recovered last year. Subtract line 11 from line 10			
13. This year's unrecovered contributions. Subtract line 12 from line 913.			
14. Contributions to IRA during current tax year. Do not include tax-free rollovers14.			
15. Total unrecovered contributions. Add lines 13 and 14. Enter here and on line 4b15.			
Part III – Unrecovered Contributions (For Second and Later Years) Complete this section only if you did not complete Worksheet C in prior years. Calculate the amount of unrecovered contributions as follows:			
16. Total amount of <b>withdrawals</b> made from the IRA in previous years16.			
17. Total of previous year withdrawal(s) already reported as income on prior New Jersey tax returns			
18. Contributions already recovered. Subtract line 17 from line 16			
<ol> <li>Unrecovered contributions. Subtract line 18 from the total amount of contributions made to the IRA. Enter here and on line 4b</li></ol>			
(Keep for your records)			

14 —

#### **Roth IRAs**

Your contributions to a Roth IRA were taxed by New Jersey when they were made. Distributions from a Roth IRA that meet the requirements of a qualified distribution are excludable. Do not include qualified distributions on Form NJ-1040. If you received a nonqualified distribution, you must report the earnings on line 20a, and report the excludable portion on line 20b. A distribution that is considered nonqualified for federal purposes is also considered nonqualified for New Jersey purposes.

If you converted an existing IRA to a rollover Roth IRA during Tax Year 2021, any amount from the existing IRA that would be taxable if withdrawn must be included on line 20a.

For more information on Roth IRAs, see Technical Bulletin <u>TB-44</u>.

## Line 20b – Excludable Pension, Annuity, and IRA Distributions/Withdrawals

Enter the excludable portion of any distribution you received from a contributory pension, annuity, or IRA. This is the amount that represents your previously taxed contributions.

**Three-Year Rule Method.** Include the full amount received until you have recovered all of your contributions.

**General Rule Method.** Include the amount from Worksheet B, line 5.

**IRA withdrawal.** Include the amount from Worksheet C, line 8. If you converted an existing IRA to a rollover Roth IRA, report the excludable portion on this line.

**Lump-Sum Distribution.** If you received a lump-sum distribution from a pension, annuity, or IRA, report the excludable portion on this line.

For more information, see GIT-1 & 2, Retirement Income.

**Part-Year Residents.** Include only the amounts you received while you were a resident of New Jersey.

#### Line 21 – Distributive Share of Partnership Income

Complete Part II of Schedule <u>NJ-BUS-1</u> and enter on line 21 the amount from line 4 of Part II. If the amount on line 4 is a loss, make no entry on line 21. See instructions on page 16.



Enclose Schedule NJ-BUS-1 and a copy of Schedule NJK-1, Form NJ-1065, for each partnership with your return. If you did not

receive a Schedule NJK-1, enclose a copy of the federal Schedule K-1.

#### Line 22 – Net Pro Rata Share of S Corporation Income

Complete Part III of Schedule <u>NJ-BUS-1</u> and enter on line 22 the amount from line 4 of Part III. If the amount on line 4 is a loss, make no entry on line 22. See instructions on page 16.

Enclose Schedule NJ-BUS-1 and a copy of Schedule NJ-K-1, Form CBT-100S, for each S corporation with your return. If you did not receive a Schedule NJ-K-1, enclose a copy of the federal Schedule K-1.

#### Line 23 – Net Gains or Income From Rents, Royalties, Patents, and Copyrights

Complete Part IV of Schedule <u>NJ-BUS-1</u> and enter on line 23 the amount from line 4 of Part IV. If the net amount is a loss, make no entry on line 23. See instructions on page 17.



Enclose Schedule NJ-BUS-1 with your return.

#### Schedule NJ-BUS-1 Business Income Summary Schedule

#### Part I – Net Profits From Business

Report the net profits or loss from your business, trade, or profession.

Make the following adjustments to your federal Schedule C (or C-EZ or F):

- 1. Add any amount you deducted for taxes based on income.
- 2. Subtract interest you reported on federal Schedule C (or C-EZ or F) that is exempt for New Jersey purposes but taxable for federal purposes.
- 3. Add interest not reported on federal Schedule C (or C-EZ or F) from states or political subdivisions outside New Jersey that is exempt for federal purposes.
- 4. Deduct meal and entertainment expenses that constitute ordinary expenses incurred in the conduct of a trade or business but that were not allowed on the federal return.
- Deduct your qualified contributions to a self-employed 401(k) Plan. Contributions that exceeded the federal limits are not deductible for New Jersey purposes.

- 6. Add interest and dividends derived in the conduct of a trade or business.
- 7. Add or subtract income or losses derived in the conduct of a trade or business from rentals, royalties, patents, or copyrights.
- 8. Add or subtract gains or losses from the sale, exchange, or other disposition of the trade or business's property.
- 9. Add or subtract the net adjustment from the Gross Income Tax Depreciation Adjustment Worksheet GIT-DEP, Part I, line 7.

If you are a sole proprietor who provides primary care services in a qualified medical or dental practice you own that is located in or within five miles of a designated Health Enterprise Zone (HEZ), you may be able to deduct a percentage of the net income from that practice on line 34. See Technical Bulletin <u>TB-56</u> for eligibility requirements and instructions for calculating the HEZ deduction.

#### Lines 1–3

For each business, enter the following information. If you need more space, enclose a statement with the return listing any additional businesses and the related profit or loss.

- Business name as listed on Schedule C, C-EZ, or F
- Social Security number or federal employer identification number (EIN)
- Profit or (loss) as adjusted for New Jersey purposes

#### Line 4

Add the amounts in the Profit or (Loss) column and enter the total on line 4, netting profits with losses. Enter this amount on line 18, Form NJ-1040. If the netted amount is a loss, make no entry on line 18.

Part-Year Residents. Include only the amounts you received while you were a resident of New Jersey.

#### Part II – Distributive Share of Partnership Income

Report your share of income or loss from partnership(s), whether or not the income was actually distributed.

#### Lines 1–3

For each partnership, enter the following information. If you need more space, enclose a statement with the return listing any additional partnerships and the related income or loss.

- Partnership name as listed on the Schedule NJK-1 (or federal Schedule K-1)
- Federal employer identification number (EIN)
- Your share of partnership income or (loss) as reported on the Schedule NJK-1 (column A of the line labeled Distributive Share of Partnership Income). If you did not receive an NJK-1, you must enclose a copy of the federal Schedule K-1 and complete Reconciliation Worksheet A in <u>GIT-9P</u>, *Partnership Income*
- New for Your share of Pass-Through Business Alternative Income Tax as reported on Schedule PTE-K-1 received from the partnership

#### Line 4

Add the amounts in the Share of Partnership Income or (Loss) column and enter the total on line 4, netting income with losses. Enter this amount on line 21, Form NJ-1040. If the netted amount is a loss, make no entry on line 21.

#### Line 5

Add the amounts in the Share of Pass-Through Business Alternative Income Tax column and enter the total. Include this amount on line 62, Form NJ-1040.

For more information, see <u>GIT-9P</u>, Partnership Income.

**Part-Year Residents.** Prorate your distributive share of partnership income based on the number of days in the partnership's fiscal year that you were a resident.

#### Part III – Net Pro Rata Share of S Corporation Income

Report the amount of your net pro rata share of S corporation income or loss, whether or not the income was actually distributed. Do not include global intangible low-taxed income (GILTI) on Schedule NJ-BUS-1. Report GILTI as dividends on line 17.

#### Lines 1–3

For each S corporation, enter the following information. If you need more space, enclose a statement with the return listing any additional S corporations and the related income or loss.

16 ·

- S corporation name as listed on Schedule NJ-K-1 (or federal Schedule K-1)
- Federal employer identification number (EIN)
- Your pro rata share of S corporation income or (usable loss) as reported on the Schedule NJ-K-1. If you did not receive an NJ-K-1, you must enclose a copy of the federal Schedule K-1 and complete Reconciliation Worksheet B in <u>GIT-9S</u>, *Income From S Corporations*.
- New for Your share of Pass-Through Business Alternative Income Tax as reported on Schedule PTE-K-1 received from the S corporation.

#### Line 4

Add the amounts in the Pro Rata Share of S Corporation Income or (Usable Loss) column and enter the total on line 4, netting income with losses. Enter this amount on line 22, Form NJ-1040. If the netted amount is a loss, make no entry on line 22.

#### Line 5

Add the amounts in the Share of Pass-Through Business Alternative Income Tax column and enter the total. Include this amount on line 62, Form NJ-1040.

For more information, see GIT-9S, Income From S Corporations.

**Part-Year Residents.** Prorate the pro rata share of S corporation income based on the number of days in the entity's fiscal year that you were a resident.

#### Part IV – Net Gains or Income From Rents, Royalties, Patents, and Copyrights

Report your net gains or income less net losses from rents, royalties, patents, and copyrights.

**Depreciation and Expense Deduction.** New Jersey and federal depreciation and expense deduction limits are different. You may need to make adjustments to your federal basis for assets placed in service on or after January 1, 2004. Complete the Gross Income Tax Depreciation Adjustment Worksheet GIT-DEP to calculate the adjustment.

**Passive Losses.** There is no distinction between active and passive losses for New Jersey purposes. You cannot carry back or carry forward such losses when reporting income on Form NJ-1040. You can deduct federal passive losses in full in the year incurred against any gain within the same category of income.

#### Do not include in Part IV:

- Gains/losses from rents, royalties, patents, and copyrights from property owned by a sole proprietorship, a partnership, or an S corporation. Report in Parts I, II, and/or III of Schedule NJ-BUS-1;
- Gains/losses from rents, royalties, patents, and copyrights from property owned by an estate or trust (other than a grantor trust). Report on line 26.

#### Lines 1–3

For each source of income or loss, enter the following information. If you need more space, enclose a statement with the return listing any additional property and income or loss.

- Property name or description. For rental real estate, enter the physical address of the property
- Social Security number or federal employer identification number (EIN)
- Type of property. Enter the following number that corresponds with the type of property:
  - 1. Rental real estate
  - 2. Royalties
  - 3. Patents
  - 4. Copyrights
- Gain or (loss) from each type of property

#### Line 4

Add the amounts in the Income or (Loss) column and enter the total on line 4, netting gains with losses. Enter this amount on line 23, Form NJ-1040. If the netted amount is a loss, make no entry on line 23.

Part-Year Residents. Include only the amounts you received while you were a resident of New Jersey.

#### Line 24 – Net Gambling Winnings

Enter your net gambling winnings. You can subtract gambling or lottery losses from your winnings that occur in the same year. If the net amount is zero or less, make no entry. If you net gambling winnings with gambling losses, include a statement to that effect.

Common types of gambling winnings include:

- All casino and track betting;
- New Jersey Lottery winnings (only individual prizes exceeding \$10,000);
- Any multistate lottery in which New Jersey participates (Mega Millions, Powerball), but only individual prizes exceeding \$10,000;
- All out-of-State lottery winnings regardless of amount;
- Bingo winnings.

If you net gambling winnings with gambling losses, you may be required to substantiate the losses used to offset your winnings. Acceptable proof of losses includes:

- Casino win/loss statements;
- Daily log or journal of wins and losses;
- Canceled checks;
- Losing racetrack pari-mutuel tickets;
- Losing lottery tickets.

For more information, see Technical Bulletin  $\underline{\text{TB-20}(R)}$ .

**Part-Year Residents.** Include only amounts you received while you were a resident of New Jersey.

#### Line 25 – Alimony and Separate Maintenance Payments Received

Enter any court-ordered alimony or separate maintenance payments you received. Do not include payments received for child support.

**Part-Year Residents.** Include only those payments you received while you were a resident of New Jersey.

#### Line 26 – Other Income

Include the following income on this line.

Enclose See each type of income for required enclosures.

**Amounts Received as Prizes and Awards.** Any prize won in a raffle, drawing, TV show, radio show, contest, or any other event is taxable and must be reported on this line. Include any goods or services as income at fair market value.

**Income in Respect of a Decedent.** If you had the right to receive income that the deceased person would have received had they lived and it was not included on the decedent's final

return, you must report it on your own return when you receive it. Enclose a listing of the income.

**Income From Estates and Trusts.** If you are a beneficiary who received income from an estate or trust, include the Total Distribution from Schedule NJK-1, Form NJ-1041 on this line. If you did not receive an NJK-1, adjust the income listed on the federal K-1 to reflect New Jersey tax law, then net the adjusted amounts and include the total on line 26. Enclose Schedule NJK-1 (or federal Schedule K-1) with your return.

If you have income from a grantor trust that is taxable for New Jersey purposes, do not include it on this line. Report the income in the proper category (e.g., report taxable interest on line 16a). Enclose a copy of the New Jersey or federal Grantor Trust Attachment.

For more information on estates and trusts, including grantor trusts, see <u>GIT-12</u>, *Estates and Trusts*.

**Scholarships and Fellowship Grants.** This type of income is taxable unless the scholarship or grant meets all of the following conditions:

- 1. The primary purpose of the grant is to further the recipient's education or training; and
- 2. The grant does not represent payments for past, present, or future services that are subject to the direction or supervision of the grantor (e.g., a fellowship given in exchange for teaching); and
- 3. The grant is not for the benefit of the grantor.

#### Residential Rental Value or Allowance Paid by Employer.

If an employer provides you with a residence, enter either the rental value or the rental allowance paid by the employer.

The rental value or allowance is excludable and should not be reported if it meets all of the following conditions:

- 1. The lodging is provided on the business premises of your employer; and
- 2. The lodging is provided for the convenience of your employer; and
- 3. You are required to accept the lodging as a condition of employment.

**Other.** Use this line for any other taxable income for which a place has not been provided somewhere else on the return. Income from both legal and illegal sources is subject to tax.

#### Line 27 – Total Income

Add lines 15 through 26 (do not include lines 16b and 20b) and enter the total.

#### Line 28a – Pension/Retirement Exclusion

You can exclude all or part of the pension income reported on line 20a if you meet the following qualifications:

• You (and/or your spouse if filing jointly) were age 62 or older or blind/disabled as defined by Social Security guidelines on the last day of the tax year; and



• New for Your income on line 27 is \$150,000 or less **2021** (part-year residents, see below).

#### **Determining Your Exclusion Amount**

Line A. Amount from line 20a.....

Joint Filers: If only one spouse is 62 or older or disabled, enter only the pension income of that spouse. You cannot exclude the pension income of the spouse who is younger than 62 and not disabled.

Line B. Amount for your filing status and income using the chart below .....

Enter on line 28a the lesser of line A or line B.

	Income on line 27:		
Filing Status:	\$0-	\$100,001-	\$125,001-
	\$100,000	\$125,000	\$150,000
Married/CU couple,	\$100,000	50% of	25% of
filing joint return		line 20a	line 20a
Single Head of household Qualifying widow(er)/ surviving CU partner	\$75,000	37.5% of line 20a	18.75% of line 20a
Married/CU partner,	\$50,000	25% of	12.5% of
filing separate return		line 20a	line 20a

For more information, see GIT-1 & 2, Retirement Income.

Part-Year Residents. Your income for the entire year must have been \$150,000 or less to qualify for the exclusion. When completing line B above, prorate the exclusion by the number of months you were a New Jersey resident.

#### Line 28b – Other Retirement Income Exclusion

If you were 62 or older on the last day of the tax year, you may be able to use the other retirement income exclusion. If you are filing jointly and only one spouse is 62 or older, only the income of that spouse can be excluded. You cannot exclude the income of the spouse who is younger than 62.

Unclaimed Exclusion. If you did not use your entire maximum exclusion on line 28a, you may be able to use the unclaimed portion. Complete Worksheet D to determine whether you have any exclusion remaining and meet the eligibility requirements and, if so, to calculate the amount to include on

line 28b. Part-year residents, do not complete Worksheet D. Instead, use Worksheet E.

**Special Exclusion.** If you (and your spouse if filing jointly) will never be able to receive Social Security or Railroad Retirement benefits because your employer did not participate in either program, you may qualify for the Special Exclusion. If you qualify, you can claim \$6,000 (married, filing joint; head of household; qualifying widow(er)) or \$3,000 (single; married, filing separate).

Note: Do not claim the Special Exclusion if you (or your spouse if filing jointly) will ever be eligible for Social Security or Railroad Retirement benefits.

See GIT-1 & 2, Retirement Income, for more information.

Part-Year Residents. If you did not use your entire prorated maximum exclusion on line 28a, you may be able to use the unclaimed portion. Complete Worksheet E to determine whether you have any exclusion remaining and meet the eligibility requirements and, if so, to calculate the amount to include on line 28b.

#### Line 28c – Total Exclusion Amount

Add lines 28a and 28b and enter the total.

#### Line 29 – New Jersey Gross Income

Subtract line 28c from line 27 and enter the result. If zero or less, make no entry.

#### Required to file a return

You are **required** to file a return if your income on line 29 is more than the filing threshold:

- \$20,000 Married filing jointly, Head of Household, or Qualified Widow(er);
- \$10,000 Single or married/CU partner filing separate return.

#### Not required to file a return

You are not required to file a return if your income is at or below the filing threshold. However, you still need to file if you:

- Had New Jersey Income Tax withheld;
- Paid estimated taxes or had a credit from the prior year; or
- Are eligible for a New Jersey Earned Income Tax Credit or other credit and are due a refund.

**Do not** complete lines 30 through 49. Continue completing the return with line 50.

Withholding Exemption. If you do not expect to have a New Jersey Income Tax liability for 2022, complete Form NJ-W4 and give it to your employer to claim an exemption from withholding, or complete Form NJ-W-4P and give it to the payer of your pension or annuity to stop withholding.

#### 2021 Form NJ-1040

Worksheet D Other Retirement Income Exclusion Age Requirement: 62 or older Part-year residents, do not complete this worksheet. (See instructions on page 19.)	
Is income on line 27, NJ-1040 MORE than \$150,000?	
<ul> <li>Yes. You are not eligible to use any unclaimed portion of your maximum exclusion. Make no entry on line 28b unless you are eligible for the Special Exclusion (see below).</li> <li>No. Continue with line 1.</li> </ul>	
1. Enter the amount of your maximum exclusion using the chart below	
2. Enter the amount from line 28a, NJ-1040 2.	
3. Subtract line 2 from line 1	
<ul> <li>Is the amount on line 3 MORE than \$0?</li> <li>Yes. Continue with line 4.</li> <li>No. You do not have any unused exclusion amount. Make no entry on line 28b unless you are eligible for the Special Exclusion (see below).</li> </ul>	
4. Enter the amount from line 15, NJ-1040 4.	
5. Enter the amount from line 18, NJ-1040 5.	
6. Enter the amount from line 21, NJ-1040	
7. Enter the amount from line 22, NJ-1040 7	
8. Add lines 4, 5, 6, and 7	
<ul> <li>Is the amount on line 8 MORE than \$3,000?</li> <li>Yes. You are not eligible to use the unclaimed portion of your maximum exclusion. Make no entry on line 28b unless you are eligible for the Special Exclusion (see below).</li> <li>No. Continue with line 9.</li> <li>9. Unclaimed Exclusion. Enter the amount from line 3. Also include this amount on line 28b, NJ-1040</li></ul>	

**Special Exclusion.** If you (and your spouse if filing jointly) will **never** be able to receive Social Security or Railroad Retirement benefits because your employer did not participate in either program, you may qualify for this exclusion. See <u>GIT-1 & 2</u>, *Retirement Income*, before entering an amount on line 28b.

		Income on line 27:	
Filing Status:	\$0 - \$100,000	\$100,001 - \$125,000	\$125,001 - \$150,000
Married/CU couple, filing joint return	\$100,000	50% of line 27	25% of line 27
Single Head of household Qualifying widow(er)/surviving CU partner	\$75,000	37.5% of line 27	18.75% of line 27
Married/CU partner, filing separate return	\$50,000	25% of line 27	12.5% of line 27

(Keep for your records)

#### **Worksheet E Other Retirement Income Exclusion – Part-Year Residents** Age Requirement: 62 or older

Was your income for the entire year MORE than \$150,000?	
<ul> <li>Yes. You are not eligible to use any unclaimed portion of your maximum exclusion. Make no entry on line 28b unless you are eligible for the Special Exclusion (see below).</li> <li>No. Continue with line 1.</li> </ul>	
<ol> <li>Enter the amount of your maximum exclusion calculated using the chart below. If your income was \$100,000 or less, you must prorate the maximum amount based on the number of months you were a New Jersey resident.</li> </ol>	1
2. Enter the amount from line 28a, NJ-1040	2
3. Subtract line 2 from line 1.	3
<ul> <li>Is the amount on line 3 MORE than \$0?</li> <li>Yes. Continue with line 4.</li> <li>No. You do not have any unused exclusion amount. Make no entry on line 28b unless you are eligible for the Special Exclusion (see below).</li> </ul>	
Enter the following income for the <i>entire</i> year:	
4. Wages, salaries, tips, and other employee compensation	4
5. Net profits from business	5
6. Distributive share of partnership income	6
7. Net pro rata share of S corporation income	7
8. Add lines 4, 5, 6, and 7	8
Is the amount on line 8 MORE than \$3,000?	
<ul> <li>Yes. You are not eligible to use the unclaimed portion of your maximum exclusion. Make no entry on line 28b unless you are eligible for the Special Exclusion (see below).</li> <li>No. Continue with line 9.</li> </ul>	
<ol> <li>Unclaimed Exclusion. Enter the amount from line 3. Also include this amount on line 28b, NJ-1040</li> <li>Joint filers: If only one spouse is 62 or older, only the income of that spouse can be excluded.</li> </ol>	9
<b>Special Exclusion</b> If you (and your spouse if filing jointly) will <b>never</b> be able to receive Social Security or	Railroad Retirement

**Special Exclusion.** If you (and your spouse if filing jointly) will **never** be able to receive Social Security or Railroad Retirement benefits because your employer did not participate in either program, you may qualify for this exclusion. See GIT-1 & 2, Retirement Income, before entering an amount on line 28b.

Maximum Exclusion			
	Income for the Entire Year		
Filing Status:	\$0-\$100,000	\$100,001 - \$125,000	\$125,001 - \$150,000
Married/CU couple, filing joint return	$\frac{\text{Months NJ resident}^*}{12} \times \$100,000$	50% of line 27	25% of line 27
Single Head of household Qualifying widow(er)/surviving CU partner	$\frac{\text{Months NJ resident}^*}{12} \times \$75,000$	37.5% of line 27	18.75% of line 27
Married/CU partner, filing separate return	$\frac{\text{Months NJ resident}^*}{12} \times \$50,000$	25% of line 27	12.5% of line 27

\*For this calculation, 15 days or more is considered a month.

(Keep for your records)

- 21

Homeowners and Tenants Age 65 or Older or Disabled.

If you are not required to file a New Jersey return, but you met the eligibility requirements for a Property Tax Credit on page 23, you may be able to file Form NJ-1040-HW instead of Form NJ-1040 to claim the credit. See instructions on page 47.

**Caregivers of Disabled Veterans.** If you are not required to file a New Jersey return, but you met the eligibility requirements for the Wounded Warrior Caregivers Credit on page 41, you may be able to file Form NJ-1040-HW instead of Form NJ-1040 to claim the credit. See instructions on page 47.

**Part-Year Residents.** If your income for the entire year was equal to or less than the filing threshold amount and you are filing to get a refund, you must enclose a copy of your federal return. If you did not file a federal return, include a statement to that effect.

#### Line 30 – Exemption Amount

Enter the total exemption amount from line 13.

**Part-Year Residents.** Prorate the total on line 13 for the time you were a New Jersey resident and enter the amount on line 30. For this calculation, 15 days or more is considered a month.

#### Line 31 – Medical Expenses

You can deduct certain unreimbursed medical expenses you paid during the year for yourself, your spouse or domestic partner, and any dependents you claim. You can only deduct expenses that are more than 2% of your gross income. In general, medical expenses allowed for federal tax purposes are allowed for New Jersey tax purposes. These can include:

- Physicians, dental, and other medical fees;
- Prescription eyeglasses and contact lenses;
- Hospital care;
- Nursing care;
- Medicines and drugs;
- Prosthetic devices;

- X-rays and other diagnostic services conducted by or directed by a physician or dentist;
- Amounts paid for transportation primarily for and essential to medical care;
- Insurance (including amounts paid as premiums under Part B of Title XVIII of the Social Security Act, relating to supplementary medical insurance for the aged) covering medical care.

You can also deduct qualified Archer MSA contributions and self-employed health insurance costs. Information is available on our website at *nj.gov/treasury/taxation/njit13.shtml*.

Use Worksheet F below to calculate your medical expenses deduction.

**Note:** For federal purposes you may be able to deduct amounts paid for health insurance for any child of yours who was under age 27 at the end of 2021. However, for New Jersey purposes you can deduct these amounts only if the child was your dependent. For more information, see Technical Advisory Memorandum <u>TAM 2011-14</u>.

**Part-Year Residents.** Include only those expenses you incurred and paid while you were a resident of New Jersey.

#### Line 32 – Alimony and Separate Maintenance Payments

Enter any court-ordered alimony or separate maintenance payments you made. Do not include child support payments.

**Part-Year Residents.** Include only those payments made while you were a resident of New Jersey.

#### Line 33 – Qualified Conservation Contribution

Enter any qualified contribution you made of real property (land) in New Jersey for conservation purposes (e.g., protection of natural habitat, farmland, forest, or open space).

#### Worksheet F Deduction for Medical Expenses

1.	Total unreimbursed medical expenses	1
2.	Enter line 29, Form NJ-1040× .02 =	2
3.	Medical Expenses Deduction. Subtract line 2 from line 1 and enter result here. If zero or less, enter zero	3
4.	Enter the amount of your qualified Archer MSA contributions from federal Form 8853	4
5.	Enter the amount of your self-employed health insurance deduction	5
6.	<b>Total Deduction for Medical Expenses.</b> Add lines 3, 4, and 5. Enter the result here and on line 31, Form NJ-1040. If zero, enter zero here and make no entry on line 31, Form NJ-1040	6

The deduction is the amount of the contribution allowed as a deduction in calculating your taxable income for federal purposes.



If you file federal Form 8283, enclose a copy with your return.

Part-Year Residents. Include only those contributions you made while you were a resident of New Jersey.

#### Line 34 – Health Enterprise Zone Deduction

If you provide primary care services in a qualified medical or dental practice you own that is located in or within five miles of a designated Health Enterprise Zone (HEZ), you may be able to deduct a percentage of the net income from that practice.

Enter the HEZ deduction for a qualified practice as follows:

- Partners Use the amount from Part III of the Schedule NJK-1, Form NJ-1065, you received from the practice;
- S corporation shareholders Use the amount from Part V of the Schedule NJ-K-1, Form CBT-100S, you received from the practice;
- Sole proprietors Determine your allowable HEZ deduction and enclose a schedule showing how you calculated it.

Note: Do not claim unreimbursed medical expenses, health insurance premiums, or other personal or business expenses as a deduction on this line.

For eligibility requirements and instructions for calculating the HEZ deduction, see Technical Bulletin TB-56.

Part-Year Residents. If you are a partner or an S corporation shareholder, you must prorate the deduction based on the number of days in the entity's fiscal year that you were a resident. If you are a sole proprietor, use only the receipts for your period of residency when calculating the deduction.

#### Line 35 – Alternative Business Calculation Adjustment

If you completed Schedule NJ-BUS-1 and had a loss on line 4 of any part, you may be eligible for an income adjustment. You also may be eligible if you had a loss carryforward on Schedule NJ-BUS-2 from a prior year. Complete Schedule NJ-BUS-2 and enter on line 35 the amount from line 11 of the schedule. If zero, make no entry.



Enclose Schedule NJ-BUS-2 with your return and keep a copy for your records. You may need the information to complete future returns.

Note: You must keep track of any unused losses that are carried forward. Unused losses can be carried forward for up to 20 years to calculate future adjustments.

#### Line 36 – Organ/Bone Marrow Donation **Deduction**

If you donated an organ or bone marrow to another person for transplantation, you can deduct up to \$10,000 of unreimbursed expenses for travel, lodging, and lost wages related to the donation. This deduction is also available to your spouse (if filing jointly) or any dependents you claim on your return. You must take the deduction the year in which the transplant occurs. If you had unreimbursed expenses in the year prior to or in the year after the transplant, they must be claimed in the year they were incurred. The combined deduction amount cannot exceed \$10,000.

You may be asked to provide documentation indicating that you are eligible to claim the deduction, such as employee pay statements and a letter from a physician.

A list of acceptable documentation is available on our website at nj.gov/treasury/taxation/donor.shtml.

#### Line 37 – Total Exemptions and **Deductions**

Add lines 30 through 36 and enter the total.

#### Line 38 – Taxable Income

Subtract line 37 from line 29 and enter the result.

#### **Property Tax Deduction/Credit for Homeowners and Tenants**

If property taxes were paid (directly or through rent) on your principal residence (main home) (see "Terms to Know" on page 4) in New Jersey, you may qualify for either a Property Tax Deduction that reduces your taxable income, or a refundable Property Tax Credit. If you meet the eligibility requirements, complete line 39a, and either line 40 or 55.

Note: Contact your building manager or the municipal tax collector if you are not sure whether the place you live is subject to property taxes.

#### **Eligibility Requirements:**

- You were domiciled and maintained a main home as a homeowner or tenant in New Jersey during 2021;
- Your main home, whether owned or rented, was subject to property taxes that were paid either as actual property taxes or through rent;
- If you rented your main home, it had its own separate kitchen and bathroom that you did not share with occupants of other units in the building;

- If your main home was a unit in a multi-unit property you owned, the property had no more than four units, and no more than one of those was a commercial unit;
- Your income on line 29 is more than the filing threshold amount for your filing status (see page 3). If you (and/or your spouse if filing jointly) were 65 or older or blind or disabled on the last day of the tax year and you were not required to file a return, see "Seniors or Blind/Disabled Persons Not Required to File Form NJ-1040" below.

You are **not** eligible for a deduction or credit:

- For a vacation home, second home, or any other property you do not reside in permanently;
- If you are a disabled veteran with a 100% exemption from property taxes on your main home (However, if part of the property was rented to a tenant, the tenant may be eligible.);
- If you were a homeowner who made P.I.L.O.T. (Payments-In-Lieu-of-Tax) payments;
- If you were a tenant in a tax-exempt property (e.g., subsidized and campus housing, property owned by non-profit organizations, residence on which P.I.L.O.T. payments were made).

## Seniors or Blind/Disabled Persons Not Required to File Form NJ-1040

If you (or your spouse if filing jointly) were 65 or older or blind or disabled on the last day of the tax year, and your income on line 29 is \$20,000 or less (\$10,000 if filing status is single or married/CU partner, filing separate return), and you met the eligibility requirements, you qualify for a Property Tax Credit.

If you are eligible for a Property Tax Credit, and you:

- Are eligible and file for a 2021 Homestead Benefit because you were a New Jersey homeowner on October 1, 2021, your credit will automatically be included with your Homestead Benefit. If you are filing Form NJ-1040, do not complete line 40 or line 55. Information on the Homestead Benefit is available on our website at *nj.gov/treasury/taxation/homestead/ geninf.shtml*;
- Are not eligible for a 2021 Homestead Benefit because you were not a homeowner on October 1, 2021, you can claim the Property Tax Credit on Form NJ-1040 or you can file for the Property Tax Credit using Form NJ-1040-HW only (see page 47). Do not file both Form NJ-1040 and Form NJ-1040-HW.

## Line 39a – Total Property Taxes (18% of Rent) Paid

If you met the eligibility requirements on page 23, read the following to determine the correct amount to enter on line 39a.

Multi-Owner Properties. If you owned your main home with someone who was not your spouse, you can use only the

amount of property taxes paid that reflects your percentage of ownership in the property, even if you were the only one who occupied the property and you paid all the taxes.

**Multi-Unit Properties.** If your main home was a unit in a multi-unit property that you owned, you can use only the property taxes paid for the percentage of the property you occupied.

- The unit must be a single, separate dwelling unit with complete independent living facilities. There must be permanent provisions for living, sleeping, eating, cooking, and sanitation. The unit must have a separate kitchen and bathroom.
- The property must contain four units or less, and no more than one of those units can be a commercial unit.

**Condominiums and Co-ops.** Condominiums and co-ops are considered single-family homes. For tax purposes, they are not multi-unit properties.

**Continuing Care Communities.** If you pay the proportionate share of property taxes attributable to your unit, you are considered a homeowner.

**Life Tenancy.** If you have life tenancy rights or hold a lease for 99 years or more, you are considered a homeowner.

**Mobile Homeowners.** You are considered a tenant if you owned a mobile home that was located in a mobile home park. Property taxes paid means 18% of the site fees paid for 2021.

Answer the following questions before completing line 39a:

Did you have more than one main home in New Jersey during the year?	Yes	No
Did you share ownership of your main home with someone who is not your spouse?	Yes	No
Was your main home a unit in a multi-unit property that you owned?	Yes	No
Did you occupy and share rent for your main home (apartment/rental unit) with someone who was not your spouse during the year?	Yes	No
Were you both a homeowner and a tenant in New Jersey during the year?	Yes	No

If you answered "Yes" to any question above, complete Worksheet G on page 26 to determine the amount to report.

If you answered "No" to all the questions above, report the property taxes due and paid as follows:

#### Tenants

Enter 18% of the rent paid for 2021. This is the amount that is considered property taxes. If you were a mobile homeowner, enter 18% of the site fees paid for 2021.

#### Homeowners

Enter the amount of property taxes due and paid to the municipality on your main home for 2021.

**Homestead Benefit Recipients.** If you received a Homestead Benefit as a credit on your 2021 property tax bill (not as a check), calculate your property taxes paid as follows:

+

Property taxes paid on your main home for 2021

Your Homestead Benefit credit If you received a Homestead Benefit as a check, use the amount of property taxes due and paid on your main home for 2021.

If you need information on your Homestead Benefit payment, visit *nj.gov/treasury/taxation/homestead/geninf.shtml* or call 1 (888) 238-1233.

**Married, Filing Separately.** If you and your spouse file separate returns but maintained the same main home, enter on line 39a only one-half of the property taxes (one-half of 18% of rent) due and paid.

**Part-Year Residents.** Only include amounts due and paid while you were a resident of New Jersey.

#### Worksheet G

#### Part I – Homeowners

#### Main Homes Owned in New Jersey (Lines 1–3)

List the address of each qualified New Jersey residence you owned and occupied as your main home during 2021. Complete columns a through e for each address. If you lived for part of the year in a residence that was not a qualified residence, do not include any information for that residence. For example, you owned a five-unit property and used one of the units as your main home.

If you were both an owner and a tenant at the same address, enter the required information in both Part I and Part II.

#### Column a

Enter the number of days you owned and occupied this home as your main home in 2021. If this was your residence all year, enter 365. The total number of days in Part I and Part II cannot be more than 365.

#### Column b

Enter the share (percentage) of this property you (and your spouse) owned. Enter the figure as a decimal. If you (and your spouse) were the sole owner(s), enter 1.00 for 100%. If you owned 50% of the property with someone who was not your spouse, you would enter 0.50. You must enter your percentage of ownership even if there are multiple owners and you were the only one who occupied the property and you paid all the taxes.

**Example:** You and your wife owned a single-family home with your sister. You lived in the home with your wife. Your sister did not live with you, and you and your wife paid all the property taxes. You must enter 0.50 because you and your wife owned only one-half (50%) of the property.

#### Column c

If this property consisted of more than one unit, enter the share (percentage) of the property you (and your spouse) used as your main home. Enter the figure as a decimal. For example, enter 25% as 0.25. The units in a multi-unit property are considered equal in size unless the local tax assessor has determined they are not equal.

**Example:** You owned a four-unit property. The units were equal in size, and one of the units was your main home. You must enter 0.25 because you occupied one-fourth (25%) of the property as your main home.

#### Column d

Enter the total property taxes paid on this property for 2021 for the period indicated in column a. If you received a Homestead Benefit, see "Homestead Benefit Recipients" above.

#### Column e

Multiply the decimal in column c by the property tax amount in column d. If there is no figure in column c, use the decimal in column b. Enter the result in column e.

#### 2021 Form NJ-1040

Worksheet G								
PART I: HOMEOWNERS Main homes you owned in New Jersey during 2021								
Address	(a) (b) Number of days in 2021 in this residence as an owner (and your spouse)		(c) Share (%) of property used as your main home	(d) y Total property taxes paid on this property for this period		(e) Your share of property taxes paid on this property for this period		
_ 1.								
2.								
3.								
Your share of total property taxes paid for 2021 for your main home (total of column e)     If you were also a tenant in New Jersey during the year, continue with Part II. Otherwise, go to Part III      PART II: TENANTS     Main homes you rented in New Jersey during 2021								
Address	(a) Number of days 2021 in this reside as a tenant	(b) in Total number	people living in this		(d) Total rent paid by you (and your spouse) for this residence during this period			
5.				.g une poneu	100100	noo aannig ano ponoa		
6.								
7								
8. Your share of total rent paid for 2021 for your	main homes (total of	column d)						
9. Allowable portion of rent. Line 8 x 0.18. Continue to Part III								
PART III: TOTAL				_				
10. Add line 4 and line 9. Enter the total here and on line 39a, Form NJ-1040. Fill in the oval at line 39c indicating this worksheet was completed. If your filing status is married/CU partner, filing separate return and both you and your spouse maintained the same main home, use one-half of this amount when completing line 39a.								
(Keep for your records)								

**Example:** Total property taxes paid were \$2,000. Column b is 1.00, and column c is 0.50. The calculation for column e is  $0.50 \times $2,000 = $1,000$ .

#### Line 4: Property Taxes

Add your share of property taxes paid in column e, lines 1 through 3, and enter the total.

#### Part II – Tenants

#### Main Homes Rented in New Jersey (Lines 5-7)

List the address of each qualified New Jersey residence you rented and occupied as your main home during 2021. Complete columns a through d for each address. If you lived for part of the year in a residence that was not a qualified residence, do not include any information for that residence. For example, you rented an apartment in a building that is exempt from property taxes.

If you were both an owner and a tenant at the same address, enter the required information in both Part I and Part II.

#### Column a

Enter the number of days you rented and occupied this home as your main home in 2021. If this was your residence all year, enter 365. The total number of days in Part I and Part II cannot be more than 365.

#### Column b

If you lived with someone who was not your spouse and shared the rent with them, enter the total number of tenants who shared the rent, including yourself. For this purpose, spouses are considered one tenant.

#### Column c

Enter the total amount of rent paid by all tenants, including yourself, during 2021 for the period indicated in column a.

#### Column d

Divide the amount in column c by the number in column b, and enter the result in column d.

#### Line 8: Rent

Add your share of rent paid in column d, lines 5 through 7, and enter the total.

#### Line 9: Allowable Portion of Rent

Multiply the amount on line 8 by 18% (0.18) and enter the result.

#### Part III – Total

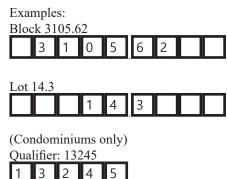
#### Line 10: Total

Add line 4 and line 9. Enter the total here and on line 39a, Form NJ-1040. If your filing status is married/CU partner, filing separately, enter one-half of this amount on line 39a.

#### Line 39b – Property Information (Homeowners Only)

Enter the block and lot numbers of the property that you owned and occupied as your main home on December 31, 2021, as long as property taxes were paid on that home. If you were not a homeowner on December 31, enter the information for the last home you owned and occupied in New Jersey during the year. Include qualifier, if applicable (condominiums only). You can get this information from your property tax bill or from your local tax collector. If you were a tenant, make no entry.

Enter numbers in the boxes like this:



#### Line 39c – County/Municipality Code (Homeowners Only)

Enter the four-digit code for the block and lot number you entered on line 39b. See table on page 50. If you completed Worksheet G, fill in the oval.

#### Line 39d – Homeowner/Tenant Status

Fill in only one oval to indicate whether you were a homeowner, a tenant, or both a homeowner and tenant during 2021.

#### Line 40 – Property Tax Deduction

If you met the eligibility requirements on page 23, you can take either a Property Tax Deduction of up to \$15,000 (\$7,500 if you and your spouse file separate returns but maintained the same main home) or a Property Tax Credit.

There are two ways to determine whether you will get a greater benefit by taking a deduction on line 40 or a credit on line 55. If you:

- Are not claiming a credit for taxes paid to other jurisdictions, complete Worksheet H;
- Are claiming a credit for taxes paid to other jurisdictions, first complete lines 1 and 2 of Worksheet H. Then complete Schedule <u>NJ-COJ</u> and Worksheet I. (See instructions for Schedule NJ-COJ on page 30.)

If you will receive a greater benefit by taking the deduction, enter on line 40 the amount of the Property Tax Deduction from Worksheet H or Schedule NJ-COJ and make no entry on line 55.

#### - 2021 Form NJ-1040 -

Worksheet H Property Tax Deduction/Credit Review the eligibility requirements on page 23 before completing Worksheet H. Part-year residents, see page 29.						
Complete both columns of this worksheet to	find out whether the deduction or the credit	is b	etter for you.			
<ol> <li>Property Taxes. Enter the property taxes from line 39a, Form NJ-1040. Senior Freeze (Property Tax Reimbursement) applicants must use their base year amount. (See instructions on page 29.)</li> </ol>				1.		
2. <b>Property Tax Deduction.</b> Is the amount of if you and your spouse file separate return		: (\$7	7,500 or more			
Yes. Enter \$15,000 (\$7,500 if yo same main home).	ou and your spouse file separate returns but	ma	intained the			
• No. Enter the amount from line	1.			2.		
STOP — if you are claiming a credit for taxes paid to other jurisdictions. Complete only lines 1 and 2. Then complete Schedule NJ-COJ and Worksheet I. (See instructions on page 30.)						
		$\vdash$	Column A	+	Column B	
3. Taxable Income (From line 38 of Form N	J-1040)	3.		3.		
4. Property Tax Deduction (From line 2 abo	ve)	4.		4.	- 0 -	
5. New Jersey Taxable Income (Subtract line	e 4 from line 3)	5.		5.		
6. Tax on line 5 amount (From Tax Table or	Tax Rate Schedules)	6.		6.		
7. Subtract line 6, column A from line 6, column B   7.						
8. Is the line 7 amount \$50 or more (\$25 if Part-year residents, see page 29 before a		out 1	maintained the same	me r	nain home)?	
• Yes. The Property Tax Deduction is	more beneficial for you. Make the followin	ig ei	ntries on your ret	urn.		
Form NJ-1040	Enter amount from:	-	·			
Line 40	Line 4, column A					
Line 41	Line 5, column A					
Line 42	Line 6, column A					
Line 55	Make no entry					
○ No. The Property Tax Credit is mor	e beneficial for you. Make the following en	trie	s on your return.			
Form NJ-1040	Enter amount from:					
Line 40	Make no entry					
Line 41	Line 5, column B					
Line 42	Line 6, column B					
Line 55 \$50 (\$25 if you and your spouse file separate returns but maintained the same main home). <b>Part-year residents</b> must prorate this amount. (See instructions on page 29.)						
(Keep for your records)						

28 -

#### Worksheet H

#### Line 1: Property Tax/Rent

Enter the amount from line 39a, Form NJ-1040.

Senior Freeze (Property Tax Reimbursement) Applicants. Do not use the amount from line 39a. If you are eligible for a reimbursement from the 2021 Senior Freeze, complete that application before continuing.

If you file Form PTR-1, enter on line 1 the amount of your 2020 property taxes (or 18% of site fees) as reported on your 2021 Form PTR-1.

If you file Form PTR-2, enter on line 1 the amount of your base year property taxes (or 18% of site fees) as reported on your 2021 Form PTR-2.

**Note:** If you owned your home with someone who is not your spouse or if the property consists of more than one unit, the amount of property taxes you report must reflect your percentage of ownership or the proportionate share of property taxes for the unit you occupied as your main home.

#### Line 2: Property Tax Deduction

Enter the amount from line 1 or \$15,000, whichever is less. Also enter this amount on line 4, column A.

**Note:** If you and your spouse file separate returns but maintained the same main home, enter the amount from line 1 or \$7,500, whichever is less.

#### Line 3: Taxable Income

For each column, enter the amount from line 38, Form NJ-1040.

**Note:** If you are claiming a credit for taxes paid to other jurisdictions, do not complete lines 3 through 8. Complete Schedule NJ-COJ and Worksheet I.

#### Line 4: Property Tax Deduction

Enter in column A the amount from line 2, Worksheet H.

#### Line 5: New Jersey Taxable Income

For each column, subtract line 4 from line 3 and enter the result.

#### Line 6: Tax on Line 5

For each column, enter the amount of tax on the income shown on line 5. Use the Tax Table on page 52 or the Tax Rate Schedules on page 61 to calculate the amount.

#### Lines 7 and 8: Deduction/Credit Determination

To determine whether a deduction or a credit is better for you, subtract line 6, column A from line 6, column B and enter the result on line 7. If the amount on line 7 is \$50 or more (\$25 if you and your spouse file separate returns but maintained the same main home), you will receive a greater benefit by taking the Property Tax Deduction.

If the amount on line 7 is less than \$50 (\$25 if you and your spouse file separate returns but maintained the same main home), you will receive a greater benefit by taking the Property Tax Credit. Follow the instructions on Worksheet H for completing lines 40, 41, 42, and 55, Form NJ-1040.

**Part-Year Residents.** You can claim a deduction or credit for property taxes or 18% of rent due and paid during the time you were a resident. When completing line 8, prorate the \$50 (\$25 if you and your spouse file separate returns but maintained the same main home) based on the number of months you occupied your New Jersey residence. Compare the prorated amount to line 7, and if the credit is more beneficial, enter the prorated amount on line 55.

#### Line 41 – New Jersey Taxable Income

Subtract line 40 from line 38 and enter the result. If you did not claim a Property Tax Deduction, enter the amount from line 38.

#### Line 42 – Tax on Amount on Line 41

If the income on line 41 is less than \$100,000, use the Tax Table on page 52. Otherwise, calculate the tax by using the Tax Rate Schedules on page 61. Use the correct column or schedule for your filing status. Enter the tax on line 42.

## Line 43 – Credit for Income Taxes Paid to Other Jurisdictions (COJ)

You may be able to claim a credit if you had income from outside New Jersey. Complete Schedule <u>NJ-COJ</u> to calculate the credit and enter the amount on line 43. If you complete more than one Schedule NJ-COJ, add the credits from each schedule and enter the total. The credit on line 43 cannot be more than your tax on line 42.

Enter the jurisdiction code from the following chart in the boxes provided on line 43. If you are claiming a credit

for more than one jurisdiction, use the code for "Multiple Jurisdictions."

Jurisdiction	Codes				
	Code	0	Code		Code
Alabama	01	Maine	19	Oregon	37
Arizona	03	Maryland	20	Pennsylvania	38
Arkansas	04	Massachusetts	21	Rhode Island	39
California	05	Michigan	22	South Carolin	a 40
Colorado	06	Minnesota	23	Tennessee	42
Connecticut	07	Mississippi	24	Utah	44
Delaware	08	Missouri	25	Vermont	45
Georgia	10	Montana	26	Virginia	46
Hawaii	11	Nebraska	27	West Virginia	48
Idaho	12	New Hampshire	29	Wisconsin	49
Illinois	13	New Mexico	31	Dist. of Colum	bia51
Indiana	14	New York	32	Philadelphia	52
Iowa	15	North Carolina	33	Other	53
Kansas	16	North Dakota	34	Multiple	
Kentucky	17	Ohio	35	Jurisdictions	99
Louisiana	18	Oklahoma	36		



Enclose Schedule NJ-COJ(s) with your return.

#### Schedule NJ-COJ Credit for Income or Wage Taxes Paid to Other Jurisdictions

Complete this schedule only if you had income from outside New Jersey that was taxed by another jurisdiction and subject to New Jersey Income Tax in the same tax year. The credit reduces your New Jersey tax based on the percentage of income that was taxed by other jurisdictions. It is not necessarily a dollar-for-dollar credit. You cannot take a credit for taxes paid to the U.S. Government, Puerto Rico, or any other country or territory.

**Compensation From Pennsylvania.** There is a Reciprocal Personal Income Tax Agreement between New Jersey and Pennsylvania. Compensation (salaries, wages, tips, fees, commissions, bonuses, and other payment for services rendered as an employee) paid to New Jersey residents employed in Pennsylvania is not subject to Pennsylvania income tax. Therefore, you cannot claim a credit for taxes paid to Pennsylvania on that type of income. However, other types of income (e.g., self-employment, gain from sale of property) are not covered by the agreement and may be eligible for the credit. The Reciprocal Agreement does not apply to the wage or income tax of Philadelphia or any other municipality in Pennsylvania.

**Different Jurisdictions Tax the Same Income.** You may need to complete more than one Schedule NJ-COJ. See "Same Income Taxed by More Than One Jurisdiction" on page 31.

**Different Jurisdictions Tax Different Income.** You must complete a separate Schedule NJ-COJ for each jurisdiction. For more information, see <u>GIT-3W</u>, *Credit for Income Taxes Paid to Other Jurisdictions (Wage Income)*, or <u>GIT-3B</u>, *Credit for Income Taxes Paid to Other Jurisdictions (Business/Nonwage Income)*.

**Jurisdiction Imposes More Than One Type of Tax.** You may need to complete a separate Schedule NJ-COJ for each type of tax. For more information, see <u>GIT-3W</u>, *Credit for Income Taxes Paid to Other Jurisdictions (Wage Income)*, or <u>GIT-3B</u>, *Credit for Income Taxes Paid to Other Jurisdictions (Business/Nonwage Income)*.

**Property Tax Deduction/Credit (Worksheet I).** If you are eligible for a Property Tax Deduction or Credit (see requirements on page 23), complete Schedule NJ-COJ, and then complete Worksheet I on page 33 to determine whether you receive a greater benefit from the Property Tax Deduction or the Property Tax Credit. If you are claiming a credit for taxes paid to another jurisdiction but you are not eligible for a Property Tax Deduction or Credit, only complete column B of Schedule NJ-COJ.

Documentation. Keep complete copies of any returns filed with other jurisdictions. You may be asked to provide the following:

- A complete copy of the income tax return filed with the other jurisdiction if one was filed or required to be filed. Include all schedules, worksheets, etc., that establish the nature and source of the income being taxed by the other jurisdiction;
- If you participated in a composite return filed in another jurisdiction, submit a statement, on the filing entity's letterhead, that lists the jurisdiction, your share of the gross income taxed by the other jurisdiction, and your share of the tax paid;
- If you do not have to file a return with the other jurisdiction, include either a W-2 that lists the wage taxes paid and the name of the taxing jurisdiction, or a statement from the business entity that filed an income-based tax return. The statement must include your share of the gross income taxed by the other jurisdiction, the name of the tax, and your share of the tax paid.

#### Line 1 – Income Properly Taxed by Both New Jersey and Other Jurisdiction

Only include income that meets all of the following criteria when completing line 1:

- 1. The income must be taxed by both New Jersey and a jurisdiction outside New Jersey, and
- 2. The income must have been properly taxed by the other jurisdiction, and
- 3. The amount of each item of income taxed by the other jurisdiction cannot be more than the amount of that item of income taxed by New Jersey, and
- 4. The income cannot be deemed allocated to New Jersey.

Enter the gross amount received after adjustments have been made by the other jurisdiction, but before personal exemptions and/or itemized deductions are subtracted. For an accurate income figure, first complete the tax return for the state in which you worked. Any income included on line 1 must also be included on line 2 since the income has to be taxed by both New Jersey and the other jurisdiction. Therefore, the amount on line 1 cannot be more than the amount on line 2. Also enter the name of the taxing jurisdiction in the space provided.

**Do not** include on line 1:

- Income that is not subject to New Jersey Income Tax (e.g., unemployment compensation);
- Income excluded or deducted in arriving at the income actually taxed in the other jurisdiction (e.g., IRA/Keogh contributions, employee business expenses, moving expenses, alimony);
- Interest, dividends, gains on sales of securities, and other income from intangible personal property (savings accounts, stocks, bonds) unless (1) the income was derived from a business, trade, or profession carried on in the other jurisdiction, or (2) you are required to file a resident return with both New Jersey and the other jurisdiction and report the income on both returns;
- Income subject to tax by a foreign country, U.S. possession, or territory;
- S corporation income allocated to New Jersey;
- Partnership income allocated to New Jersey;
- 401(k) contributions.

**Same Income Taxed by More Than One Jurisdiction.** If you pay tax to two jurisdictions on the same income, and the jurisdictions tax the **same** amount of income, complete only one Schedule NJ-COJ. Example: You have wages that are taxed by both city A and state B. Both the city and the state tax the full amount of your wages. Complete one Schedule NJ-COJ, reporting the full amount of wages.

However, if the jurisdictions tax **different** amounts of income, complete a separate Schedule NJ-COJ for each amount. On the first schedule, include the income amount taxed by both jurisdictions. On the second schedule, include only the difference in the two amounts. Example: You have \$150,000 in income from a business in city Y, which is in state Z. You report the entire amount on your New Jersey return. State Z taxed \$120,000 of the income and the tax on that amount was \$8,200. City Y taxed \$140,000 of the income and the tax on that amounts, you must complete two Schedule NJ-COJs.

*First Schedule NJ-COJ:* Indicate the jurisdiction as "city Y and state Z," and enter \$120,000 on line 1. To determine the credit on that \$120,000, add together \$8,200 paid to state Z and \$4,800 paid to city Y. (\$4,800 is the tax paid on \$120,000. You cannot use the full \$5,600 since that is the tax paid on \$140,000. You can use only the tax paid on the amount of income entered on line 1.) Enter the total in box 9a, line 9. Compare the allowable credit calculated on line 8, Schedule NJ-COJ to the amount in box 9a (\$13,000). The credit is the lesser of line 8 or box 9a.

*Second Schedule NJ-COJ:* Indicate the jurisdiction as "city Y," and enter \$20,000 on line 1. This amount is the difference between the total amount taxed by city Y (\$140,000) and the amount that was already included on the first Schedule NJ-COJ (\$120,000). Box 9a will be \$800, the tax paid to city Y on \$20,000 of income.

**S Corporation Income.** If you paid income or wage taxes to another jurisdiction on S corporation income that was also subject to New Jersey tax in the same tax year, you may be eligible for a credit. However, you **cannot** claim a credit for:

- Tax imposed by another jurisdiction on S corporation income allocated to New Jersey;
- Taxes paid or accrued on or measured by profits or income imposed on or paid on behalf of another person;
- Taxes attributable to distributions.

**Income From New York.** When claiming a credit for taxes paid to New York, the amount on line 1 must reflect the "New York State Amount" actually taxed by New York from the New York IT-203. Certain adjustments may be necessary to determine the income actually taxed by New York. If you are subject to the New York tax on lump-sum distributions, complete separate Schedule NJ-COJs for the ordinary income and the lump-sum distribution.

**Income From Philadelphia.** The amount of income taxable to Philadelphia may be different from the State wages on your W-2. Complete the following to determine the amount to enter on line 1.

A.Philadelphia Wage Tax Paid\* Philadelphia Wage Tax Rate

B. Amount of Philadelphia wages included on line 15, NJ-1040

Enter on line 1 the lesser of A or B.

\*If you filed a Philadelphia Petition for Wage Tax Refund, you must subtract your refund from the Philadelphia wage tax paid.

Information about the Philadelphia wage tax rate is available on the City of Philadelphia's website at *phila.gov*.

**Sole Proprietorships and Partnerships From Philadelphia.** If you are a sole proprietor or partner in a partnership whose income is subject to Pennsylvania income tax and Philadelphia business income and receipts tax and net profits tax, you must consider the taxes paid (based on income) to all jurisdictions when calculating the credit. The Philadelphia business income and receipts tax imposes two taxes, one based on income and one based on gross receipts. Only the tax imposed based on income qualifies for the credit calculation.

**Part-Year Residents.** Enter on line 1 only the income derived from the other jurisdiction during the period of time you were a New Jersey resident. The income must be actually and properly taxed both by the other jurisdiction and New Jersey.

#### Line 2 – Income Subject to Tax by New Jersey

Enter the amount of income reported on line 29, Form NJ-1040.

#### Line 3 – Maximum Allowable Credit Percentage

Divide line 1 by line 2 and enter the percentage on line 3. Carry your results to seven decimal places, rounding up if the seventh place is 5 or more. Since line 1 cannot be more than line 2, the result will be 100% or less.

If you are not eligible to claim a Property Tax Deduction or Property Tax Credit, only complete column B.

#### Line 4 – Taxable Income

For each column, enter on line 4 the amount from line 38, Form NJ-1040.

#### Line 5 – Property Tax and Deduction

Qualified homeowners or tenants (see eligibility requirements on page 23), enter the following information:

Box 5a: Enter the amount from line 1 of Worksheet H (see page 29).

Column A (Line 5): Enter the amount from line 2 of Worksheet H.

#### Line 6 – New Jersey Taxable Income

For each column, subtract line 5 from line 4 and enter the result.

#### Worksheet I Which Property Tax Benefit to Use

which Property Tax Benefit to Use								
			COLUMN A		COLUMN B			
1. Tax. Enter amounts from line 7, Schedule NJ-COJ, columns A and B here			1.		1.			
<ol> <li>Credit for Taxes Paid to Other Jurisdiction. Enter amounts from line 9, Schedule NJ-COJ, columns A and B here. If you completed more than one Schedule NJ-COJ, enter the total of all line 9 amounts (columns A and B) in the corresponding column.</li> </ol>		2.		2.				
3. Balance of	f Tax Due. Subtract line 2 from lin	e 1 in each column	3.		3.			
4. Subtract line 3, column A from line 3, column B				4.				
5. Is the line 4 amount \$50 or more (\$25 if you and your spouse file separate returns but maintained the same main home)? Part-year residents, see instructions for line 9, Schedule NJ-COJ before answering "No."								
O Yes.	The Property Tax Deduction is	more beneficial for you. Make the follo	owing	g entries on your return.				
	Form NJ-1040	Enter amount from:						
	Line 40	Line 5, Column A, Schedule NJ-CO	ЭJ					
	Line 41	Line 6, Column A, Schedule NJ-CO	Line 6, Column A, Schedule NJ-COJ					
	Line 42	Line 7, Column A, Schedule NJ-COJ						
	Line 43	Line 2, Column A, Worksheet I						
	Line 55	Make no entry						
○ No. The Property Tax Credit is more beneficial for you. Make the following entries on your return.								
	Form NJ-1040	Enter amount from:						
	Line 40	Make no entry						
	Line 41	Line 6, Column B, Schedule NJ-CO						
	Line 42	Line 7, Column B, Schedule NJ-CO	ЭJ					
	Line 43	Line 2, Column B, Worksheet I						
	Line 55	\$50 (\$25 if you and your spouse file separate returns but maintained the same main home).						
Part-year residents must prorate this amount. (See instructions for line 9, Schedule NJ-COJ.)						)J.)		
(Keep for your records)								

#### Line 7 – Tax on Line 6 Amount

For each column, enter the tax due on the income entered on line 6. Use the Tax Table on page 52 or the Tax Rate Schedules on page 61 to calculate the amount of tax due. If you are completing only column B, the amount on line 7 should be the same as the amount on line 42, Form NJ-1040.

#### Line 8 – Allowable Credit

For each column, multiply the amount on line 7 by the percentage on line 3 and enter the result.

#### Line 9 – Credit for Taxes Paid to Other Jurisdiction

**Box 9a:** Enter the income or wage tax paid to the other jurisdiction on the income shown on line 1. This amount is the total tax liability to the other jurisdiction from the other jurisdiction's tax return, or if the other jurisdiction does not require the filing of a tax return, the amount may be the taxes withheld for the jurisdiction.

If you adjusted the income on line 1 of this schedule, enter only the tax paid on the adjusted amount.

For each column, enter on line 9 the lesser of line 8 or the amount in box 9a.

If you are eligible for a Property Tax Deduction or Credit, complete Worksheet I above (part-year residents, see page 34).

If you are not eligible for a Property Tax Deduction or Credit, enter the amount from line 9, column B on line 43, Form NJ-1040. If you completed more than one NJ-COJ, enter the total of the amounts from line 9, column B. Leave lines 40 and 55 blank.

For more information, see <u>GIT-3W</u>, Credit for Income Taxes Paid to Other Jurisdictions (Wage Income), or <u>GIT-3B</u>, Credit for Income Taxes Paid to Other Jurisdictions (Business/Nonwage Income).

**Part-Year Residents.** You can claim a deduction or credit for property taxes or 18% of rent due and paid during the time you were a resident. When completing line 5, Worksheet I, prorate the \$50 (\$25 if you and your spouse file separate returns but maintained the same main home) based on the number of months you occupied your New Jersey residence. Compare the prorated amount to line 4, Worksheet I, and if the credit is more beneficial, enter the prorated amount on line 55, NJ-1040.

#### Line 44 – Balance of Tax

Subtract line 43 from line 42 and enter the result. If line 43 is blank, enter the amount from line 42.

#### Line 45 – Sheltered Workshop Tax Credit

Enter your Sheltered Workshop Tax Credit for the current year from Part IV, line 12 of Form <u>GIT-317</u>.

Enclose Form GIT-317 with your return.

**Part-Year Residents.** Prorate your credit based on the number of months you were a New Jersey resident.

#### Line 46 – Gold Star Family Counseling Credit

If you are a mental health care professional who provided counseling through the Gold Star Family Counseling program, complete the following calculation to determine the amount of your credit:

- 1. Enter the number of hours of counseling you provided through the program.....
- 2. Enter the TRICARE rate for the service.....
- 3. Multiply line 1 by line 2. Enter this amount on.....

**Part-Year Residents.** Include only the hours of counseling provided through the program while you were a New Jersey resident.

#### Line 47 – Credit for Employer of Organ/ Bone Marrow Donor

If you are an employer who provided paid time off to an employee who missed work to donate an organ or bone marrow for transplantation, you may be able to claim a credit. The paid time off must have been in addition to any other paid time off to which the employee was entitled. If you qualify, you can take a credit of 25% of the employee's salary for up to 30 days of time missed from work for each donation. You may be asked to provide documentation indicating that you are eligible to claim the credit, such as employee pay statements and a letter from a physician.

A list of acceptable documentation is available on our website at *nj.gov/treasury/taxation/donor.shtml*.

#### Line 48 – Total Credits

Add lines 45 through 47 and enter the total.

#### Line 49 – Balance of Tax After Credits

Subtract line 48 from line 44 and enter the result. If line 48 is blank, enter the amount from line 44.

#### Line 50 – Use Tax Due on Internet, Mail-Order, or Other Out-of-State Purchases

When you buy taxable items or services to use in New Jersey, you owe Use Tax if:

- You do not pay Sales Tax; or
- You pay tax at a rate less than New Jersey's 6.625% rate.

This commonly happens when you make purchases online, by phone or mail order, or outside the State.

Use Worksheet K on page 35 to calculate the amount to report. If you do not have any Use Tax to remit, you must enter "0.00" on this line.

For more information about taxable items and services, see <u>S&U-4</u>, *New Jersey Sales Tax Guide*. For more information about Use Tax, see publication <u>ANJ-7</u>, *Use Tax in New Jersey*.

## Line 51 – Interest on Underpayment of Estimated Tax

New Jersey Income Tax is a pay-as-you-go tax. You must pay tax on your income as you earn or receive it. If you did not pay enough tax on your income throughout the year, you may have to pay installment interest.

Installment interest may be charged if:

- Your total tax is more than \$400 (after subtracting withholdings and other credits); **and**
- You did not pay (by withholdings or estimated payments) at least 80% of your tax liability during the year.

### Worksheet K Use Tax Calculation

Did you buy any taxable items or services without paying New Jersey Sales Tax? This includes any internet, p or out-of-State purchases on which New Jersey Sales Tax was not collected, or purchases on which tax was co than 6.625%. If the answer is "Yes," you owe Use Tax to New Jersey. If you have already paid all Use Tax due answer "No."	llected at a rate less
<ul> <li>Yes. Complete Parts I, II, and III to calculate the amount of Use Tax due.</li> <li>No. Enter "0.00" on line 50, Form NJ-1040. Do not leave line 50 blank.</li> </ul>	
Part I – Use Tax due on items or services costing less than \$1,000 each Complete lines 1a–1d OR line 2.	
<i>If you know the exact amount of your purchases</i> 1a. Enter the exact amount of your taxable purchases on which no New Jersey Sales Tax was collected	1a
1b. Multiply line 1a by 6.625% (.06625)	.1b
<ol> <li>Enter the amount of sales tax collected by other states for purchases on line 1a, up to 6.625%.</li> <li>Do not include sales tax collected by foreign countries</li> </ol>	. 1c
1d. Subtract line 1c from line 1b. Continue with Part II	. 1d
<ul><li><i>If you do not know the exact amount of your purchases</i></li><li>2. Enter the amount of Use Tax from the Estimated Use Tax Chart below that corresponds to the income you reported on line 29, Form NJ-1040. Continue with Part II</li></ul>	2
Part II – Use Tax due on items or services costing \$1,000 or more each	
3a. Enter the exact amount of your taxable purchases on which no New Jersey Sales Tax was collected	3a
3b. Multiply line 3a by 6.625% (.06625)	.3b
3c. Enter the amount of sales tax collected by other states for purchases on line 3a, up to 6.625%. Do not include sales tax collected by foreign countries	. 3c
3d. Subtract line 3c from line 3b. Continue with Part III	.3d
Part III – Total Use Tax Due	
4. Add the amount from either line 1d or line 2 to the amount on line 3d. Enter here and on line 50, Form NJ-1040	4
(Keep for your records)	

### Estimated Use Tax Chart

(for Part I, line 2 **only**)

If your New Jersey gross income is:	Use Tax	If your New Jersey gross income is:	Use Tax
up to \$15,000	\$ 14	\$100,001 - \$150,000	134
\$15,001 - \$30,000	44	\$150,001 - \$200,000	170
\$30,001 - \$50,000	64	\$200,001 and over	( )
\$50,001 - \$75,000	84	of income,	or \$494, whichever is less.
\$75,001 - \$100,000			

To calculate the amount of interest for the underpayment of estimated tax, complete Form NJ-2210, Underpayment of Estimated Tax by Individuals, Estates, or Trusts. Enter on line 51 the amount from line 19, Form NJ-2210, and fill in the oval.

Enclose Form NJ-2210 with your return.

For more information, see GIT-8, Estimating Income Taxes.

### Line 52 – Shared Responsibility Payment

New Jersey residents who are required to file a return (and all members of their tax household) **must** have minimum essential health coverage for the entire year unless they qualify for an exemption. Part-year residents must have coverage or qualify for an exemption for each month of their New Jersey residency. If you or anyone in your tax household did not have the required coverage and does not qualify for an exemption, you owe a shared responsibility payment.

If your income on line 29 is \$20,000 or less (\$10,000 if your filing status is single or married/CU partner filing separate return), you **do not owe** a shared responsibility payment. Do not complete line 52. Part-year residents, use income for the **entire** year, not just the period of New Jersey residency.

**Tax Household.** This includes you, your spouse (if filing a joint return), domestic partner claimed on your return, and any individuals you claim as dependents on your NJ-1040. It also includes any individuals you can, but do not, claim as dependents on your return.

**Minimum Essential Health Coverage.** This is the amount of coverage you need to satisfy the minimum essential health coverage requirement. It includes, but is not limited to:

- Any health plan bought through the Health Insurance Marketplace;
- Individual health plans bought outside the Health Insurance Marketplace, if they meet the standards for qualified health plans;
- Any "grandfathered" individual insurance plan you've had since March 23, 2010, or earlier;
- Most job-based plans, including retiree plans and COBRA coverage;
- Medicare Part A;
- Most Medicaid coverage, except for limited coverage plans;
- The Children's Health Insurance Program (CHIP);
- Coverage under a parent's plan;
- Most student health plans (check with your school to see if the plan counts as qualifying health coverage);
- Health coverage for Peace Corps volunteers;
- Certain types of veterans health coverage through the Department of Veterans Affairs;

- Most TRICARE plans;
- Department of Defense Nonappropriated Fund Health Benefits program;
- Refugee Medical Assistance.

For more information on whether your plan qualifies as minimum essential health coverage, see IRS Form 8965.

**Exemptions.** If at any time during the year (part-year residents consider only months as a New Jersey resident) you or anyone in your tax household did not have minimum essential health coverage, visit *nj.gov/treasury/njhealthinsurancemandate/ex-emptions.shtml* to determine if an exemption applies. Exemptions are available for income and healthcare related reasons, group membership, incarceration, living abroad, and various hardship reasons. If an exemption applies, complete the NJ Insurance Mandate Coverage Exemption Application to get an exemption number. You will need an exemption number for each person who meets the requirements for an exemption. An individual may have more than one exemption number if different exemptions applied to different parts of the year. Enter the exemption number(s) on Schedule NJ-HCC. (See "Completing Line 52" below.)

**Note:** If an individual had coverage for any part of a month, they are considered to be covered for the entire month. No exemption is needed for that month.

### **Completing Line 52**

If your income on line 29 (part-year residents use income for the entire year) is at or below the filing threshold (see page 3), you do not owe a shared responsibility payment. Make no entry on line 52 and continue with line 53.

**Dependent on Another Person's Return.** If someone can claim you as a dependent on their return, you do not owe a shared responsibility payment. Complete **only** Part I of Schedule <u>NJ-HCC</u>, filling in the "Yes" oval. Fill in the oval at line 52, NJ-1040, and enclose Schedule NJ-HCC with your return. If you are filing a joint return but one of you can be claimed as a dependent on another person's return, do not include information for that spouse on schedule NJ-HCC.

**Full-Year Coverage.** If you and everyone in your tax household had minimum essential health coverage for the entire year (part-year residents consider only months as a New Jersey resident), you do not owe a shared responsibility payment. Complete **only** Part I of Schedule <u>NJ-HCC</u>. Fill in the oval at line 52, NJ-1040, and enclose Schedule NJ-HCC with your return.

**Part-Year Coverage OR No Coverage.** If at any time during the year (part-year residents consider only months as a New Jersey resident) you or anyone in your tax household did not have minimum essential health coverage, you may owe a shared responsibility payment. Complete Schedule <u>NJ-HCC</u>. If you had coverage for any part of a month, you are considered covered for the entire month. When completing Part II, check the box for every month each individual had minimum essential coverage (part-year residents include only months as a New Jersey resident). If an exemption applies for any member(s) of your tax household (see "Exemptions" on page 36), check the box for each month to which an exemption applies, and enter the exemption number(s). If any individual has more than one exemption number, enter only one of the numbers for that person and check the box. If there are any months without coverage that are not covered by an exemption (part-year residents consider only months as a New Jersey resident), use Worksheet L on page 38 or the online calculator at *nj.gov/treasury/njhealthinsurancemandate/nj-himpa-calc.shtml* to calculate the amount of shared responsibility payment you owe. Fill in the oval at line 52 and enter the amount due. If no amount is due, fill in the oval and leave the line blank.



Enclose Schedule NJ-HCC with your return.

### Worksheet L

Complete this worksheet to calculate the amount of your shared responsibility payment, or use the online calculator at *nj.gov/treasury/ njhealthinsurancemandate/nj-himpa-calc.shtml*. Do not complete this worksheet if everyone in your tax household had minimum essential health coverage for the entire year.

### Part I

You will need to determine your household income for purposes of calculating your shared responsibility payment. This includes your total income (line 27), your tax-exempt interest (line 16b), and the total income and tax-exempt interest of your dependents. Include estimated income for any dependents who do not file a New Jersey tax return. Do not use amounts from your federal return.

### Parts II and III

Complete Part II if no one in your tax household had minimum essential coverage or qualified for an exemption for any part of the year.

Complete Part III if anyone in your tax household had minimum essential coverage or qualified for an exemption for any part of the year.

For purposes of calculating the shared responsibility payment, an individual who is under age 18 on January 1 is considered to be under 18 for the entire year.

Enter your shared responsibility payment (Part II, line 8 or Part III, line 13) on line 52, NJ-1040, fill in the oval, and enclose Schedule NJ-HCC with your return.

### Part-Year Residents

Make the following adjustments to Schedule L to calculate your shared responsibility payment for the period of your New Jersey residency:

Part I, Lines 1-3. Enter income for the entire year, not just for the period of New Jersey residency.

**Part I, Line 7.** Calculate your income percentage amount as indicated, and prorate the result based on the number of months you were a New Jersey resident. For this calculation, 15 days or more is considered a month.

Calculation: Part I, line 7 x  $\frac{\text{Months NJ resident}}{12}$  = Prorated amount for Part I, line 7

Part I, Line 8. When answering the question at line 8, consider only the part of the year you were a New Jersey resident, not the entire year.

Part II, Line 3. Add lines 1 and 2 as indicated, and prorate the total based on the number of months you were a New Jersey resident.

Calculation: Part II, line 3 x 
$$\frac{\text{Months NJ resident}}{12}$$
 = Prorated amount for Part II, line 3

Part III, Lines 1a, 2a, and 6. Multiply the number of individuals by the number of months you were a New Jersey resident. Do not multiply by 12.

### \_\_\_\_\_ 2021 Form NJ-1040 —

Worksheet L
Shared Responsibility Payment Calculation

	<b>ot</b> complete if everyone in your tax household had minimum essential health co e entire year.	· · ·
Part	Part-year residents see instructions on page 37 before complet	ing this worksheet.
	Enter the amount from line 27 (Total Income) of your NJ-1040. <b>Do not</b> use income from your federal income tax return.	. 1
2.	Enter the amount from line 16b (Tax-Exempt Interest) of your NJ-1040.	. 2
3.	Enter income of any dependents you claim on your return. Also include any individual(s) you can, but do not, claim as a dependent(s) on your return.*	
	Enter amount fromEnter amount fromLine 27, NJ-1040Line 16b, NJ-1040	
	Dependent name	
	Total dependent income.         Add the amounts in each column         and enter the total on line 3.	3
	If more than five dependents have income, include any additional dependents' income in the total on line 3.	
	*List estimated income, if any, of dependents who will not file a 2021 New Jersey Income Tax return. Do not include any dependent's income that is included on your own 2021 NJ-1040.	
4.	Total household income. Add lines 1 through 3	. 4
5.	Enter the amount listed for your filing status:	
	\$10,000 – Single Married/CU partner filing separate return	
	\$20,000 – Married/CU couple filing joint return	
	Head of Household Qualifying widow(er)/surviving CU partner	5
6.	Subtract line 5 from line 4	
7.	Income Percentage Amount. Multiply the amount on line 6 by 2.5% (0.025)	. 1.
8.	Did you or anyone in your tax household have minimum essential health coverage or qual of the year?	ify for an exemption for part, but not all
	<ul><li>Yes. Complete Part III on page 39.</li><li>No. Complete Part II on page 39.</li></ul>	
	(Keep for your records)	

Par	II – Complete if no one in your tax household had minimum essenti part of the year.	al health coverage for any
1.	Number of individuals in your tax household who were <b>18 or older</b> (see instructions) x \$695.00 =	1
2.	Number of individuals in your tax household who were <b>under age 18</b> (see instructions) x \$347.50 =	2
3.	Add line 1 and line 2	3
4.	Flat Rate Amount. Enter the lessor of line 3 or \$2,085	4
5.	Income Percentage Amount. Enter the income percentage amount from Part I, line 7	5
6.	Enter the greater of line 4 or line 5	6
7.	Enter the amount listed for the size of your tax household: 1 person $-$ \$3,492 3 people $-$ \$10,476 5+ people $-$ \$17,460 2 people $-$ \$6,984 4 people $-$ \$13,968	7
8.	<b>Shared Responsibility Payment.</b> Enter the lesser of line 6 or line 7. Also enter on line 52, NJ-1040.	8
Par	III – Complete if any member of your tax household had minimum e	ssential health coverage
G	during any part, but not all, of the year.	
Secti 1a.	on A         Number of individuals listed in Part II of Schedule NJ-HCC         who were 18 or older (see instr.)         x 12 =	
b.	Number of boxes checked for individuals included in line 1a	
c.	Months without minimum essential health coverage. Subtract line 1b from line 1a	
d.	Multiply line 1c by \$57.92	1d
2a.	Number of individuals listed in Part II of Schedule NJ-HCC who were <b>under age 18</b> (see instr.) x 12 =	
b.	Number of boxes checked for individuals included in line 2a	
c.	Months without minimum essential health coverage. Subtract line 2b from line 2a	
d.	Multiply line 2c by \$28.96	2d
3.	Add lines 1d and 2d	3
4.	Flat Rate Amount. Enter the lesser of line 3 or \$2,085	4
Sectio	on B	
	Enter the income percentage amount from Part I, line 7	5
6.	Number of individuals listed in Part II of Schedule NJ-HCC        x 12 =         6	
7.	Number of boxes checked in Part II of Schedule NJ-HCC 7	
8.	Months without minimum essential health coverage.         Subtract line 7 from line 6         8.	
9.	Divide line 8 by line 6 (Enter as a percentage)	9%
10.	Income Percentage Amount. Multiply the amount on line 5 by the percentage on line 9	10
Section	on C	
11.	5	11
12.	Enter the amount listed for the size of your tax household.:1 person $-$ \$3,4923 people $-$ \$10,4765+ people $-$ \$17,4602 people $-$ \$6,9844 people $-$ \$13,968	12
13.	Shared Responsibility Payment. Enter the lesser of line 11 or line 12. Also enter on line 52, NJ-1040	
	(Keep for your records)	

### Line 53 – Total Tax Due

Add lines 49 through 52 and enter the total.

### Line 54 – Total New Jersey Income Tax Withheld

Enter the total New Jersey Income Tax withheld as shown on all of your W-2s, W-2Gs, and/or 1099s on this line.

Common forms include:

- Form W-2: Box 17 (Box 15 must indicate NJ)
- Form W-2G: Box 15 (Box 13 must indicate NJ)
- Form 1099-R: Box 14 (Box 15 must indicate NJ)
- Form 1099-MISC: Box 16 (Box 17 must indicate NJ)
- Form 1099-NEC: Box 5 (Box 6 must indicate NJ)

**Do not** include tax paid on your behalf by a partnership.

Enclose document Enclose Forms W-2 and 1099 with your return.

Part-Year Residents. You must determine from your W-2, W-2G, and/or 1099 statement(s) the amount of New Jersey Income Tax withheld from wages you earned or other payments you received while you were a New Jersey resident. If your W-2 includes only wages you earned while you were a resident, report the total New Jersey tax withheld on the W-2. If your employer combined your resident and nonresident wages on the W-2, include only tax withheld while you were a New Jersey resident.

### Line 55 – Property Tax Credit

If you met the eligibility requirements on page 23 and you receive a greater benefit from the Property Tax Credit, enter \$50 (\$25 if married, filing separately). Do not claim a credit if you claimed the Property Tax Deduction on line 40 or your income is under the filing threshold.

Part-Year Residents. Prorate the amount of any Property Tax Credit on this line based on the number of months you occupied your qualified New Jersey residence.

### Line 56 – New Jersey Estimated Tax Payments/Credit From 2020 Tax Return

Include on this line:

- Estimated tax payments made for 2021;
- Amount paid with your application for an extension;
- Credit applied from the prior year. This is the amount you chose to carry forward on line 67 of your 2020 NJ-1040.

Do not include prior year refunds or tax paid on your behalf by partnership(s).

Payments Made Under Another Name or Social Security

Number. If you changed your name (marriage, divorce, etc.), and you made estimated tax payments using your former name, enclose a statement explaining all the payments you and/or your spouse made for 2021 and the name(s) and Social Security number(s) under which you made payments.

If your spouse died during the year and amounts were paid/ credited under both your Social Security numbers, enclose a statement listing the Social Security numbers and the amounts submitted under each.

Part-Year Residents. Enter the amount of estimated payments you made to New Jersey while you were a resident. If vou made estimated payments both as a resident and as a nonresident, enter only the payments you made to meet your tax liability while you were a resident.

### Line 57 – New Jersey Earned Income Tax Credit (NJEITC)

This is a credit for certain taxpayers who work and have earned income. It reduces the amount of tax you owe and can give you a refund. You are not eligible for the NJEITC if your filing status is married filing separately.

The NJEITC is 40% of the federal EIC.

If you claimed and were allowed a federal earned income credit (EIC), enter 40% of your federal EIC amount. If you were a part-year resident, you must prorate your federal EIC amount by the number of months you were a New Jersey resident.



New for If you were at least 18 years old, you may be eligible for an NJEITC even if you did not meet the age requirement for a federal EIC. The maxi-

mum age limit has been eliminated.

Did you meet the following requirements during 2021?

- You did not have a qualifying child; and
- You were at least 18 years old on the last day of the tax vear: and
- You met all federal EIC requirements except the age requirement; and
- You are not listed as a dependent on another tax return.

If so, enter \$601 on line 57. If you were a part-year resident, you must prorate \$601 by the number of months you were a New Jersey resident.

Civil Union Couples. You are eligible for an NJEITC only if you are filing a joint New Jersey return and one or both of you claim and are allowed a federal EIC.

If you file a joint federal return, enter 40% of your federal EIC amount.

40 .

If you did not file a joint federal return, prepare a federal return as if you were married, filing jointly, and then calculate the amount of the federal EIC that you would have been eligible to receive. Enter 40% of the calculated amount and fill in the second oval below line 57 indicating you are a civil union couple.

Fill In Ovals. Only fill in the first oval if your federal return indicates "EIC" or "NCP" next to line 27. Only fill in the second oval if you are a civil union couple filing a joint return.

For more information on the program, visit our website at nj.gov/treasury/taxation/eitc/eitcinfo.shtml.

### Lines 58 through 60 – UI/WF/SWF, DI, and FLI Credits

If you had two or more employers and you contributed more than the maximum amount of unemployment insurance (UI)/ workforce development partnership fund (WF)/supplemental workforce fund (SWF) contributions, disability insurance (DI) contributions, and/or family leave insurance (FLI) contributions, you may be able to take credit for the excess withheld.

The maximum employee contributions were:

UI/WF/SWF - \$153.85 DI - \$649.54 FLI - \$386.96

Complete Form NJ-2450 to calculate the excess contributions and report as follows:

> Enter on line: Amount from Form NJ-2450:

58	Line 4
59	Line 5
60	Line 6



You must enclose Form NJ-2450 with your return.

If you had only one employer, you must contact that employer for the refund of any amount that was overwithheld. Do not complete Form NJ-2450.

If you had multiple employers but one employer withheld more than the maximum, do not enter more than the maximum amount for that employer on Form NJ-2450. Any amounts over the maximum that were incorrectly withheld must be refunded by that particular employer.

If we deny your request, you must refile your claim through the Department of Labor and Workforce Development by completing Form UC-9A.

### Line 61 – Wounded Warrior Caregivers Credit

You are eligible for this credit if you provided care for a relative who is a qualifying armed services member and your gross income was \$100,000 or less (married, filing joint; head of

household; qualifying widow(er)) or \$50,000 or less (single; married, filing separate).

A relative is a:

Spouse	Grandparent	Nephew
Parent	Grandchild	Niece
Child	Aunt	Great-grandparent
Brother	Uncle	Great-grandchild
Sister	First Cousin	

The above relationships by marriage (e.g., stepchild, motherin-law, etc.)

A qualifying armed services member is a person who:

- Was honorably discharged or released under honorable circumstances by the last day of the tax year; and
- Has a disability arising from active U.S. military service in any war or conflict on or after September 11, 2001; and
- Has either a 100% disability rating or receives individual unemployability benefits (one disability of at least 60% or two disabilities with a combined rating of at least 70% and one of those is at least 40%); and
- Lived with you in New Jersey for at least six months of the tax year.

Complete Schedule NJ-WWC to calculate the credit, and enter the amount on line 61. If two or more people care for the same person, the credit is apportioned based on the share of total care expenses for the year.

Part-Year Residents. You must use your income for the entire year when determining your eligibility.

Enclose Enclose a copy of your caregiver approval document letter the first time you claim the credit. You may be required to submit additional documentation to verify your eligibility.

### Line 62 – Pass-Through Business **Alternative Income Tax Credit**

Enter your share of tax from Schedule NJ-BUS-1, Part II, line 5; Schedule NJ-BUS-1, Part III, line 5; or from Schedule NJK-1 received from an estate or trust.

Enclose Schedule NJ-BUS-1 and a copy of Enclose document your Schedule PTE-K-1 or Schedule NJK-1 with your return.

### Line 63 – Child and Dependent Care Credit

The Child and Dependent Care Credit is available to certain taxpayers who have earned income and paid someone to care for a qualifying person so they can work or look for work.



For Tax Year 2021, this credit reduces the amount of tax you owe and can give you a refund. To qualify, you must be allowed a federal credit for

child and dependent care expenses and have taxable income on line 41 of \$150,000 or less. If your filing status is married, filing separately, you are only eligible for the credit if you meet certain exceptions for federal purposes.

Use Worksheet J below to calculate the amount of your credit.

**Civil Union Couples.** If you are filing a joint New Jersey return and one or both of you are allowed a federal credit for child and dependent care expenses, you may also be able to receive a New Jersey Child and Dependent Care Credit. If your filing status is married, filing separately, you are only eligible for the credit if you meet certain exceptions for federal purposes.

If you file a joint federal return, use Worksheet J to calculate the amount of your New Jersey credit.

If you did not file a joint federal return, prepare a federal return as if you were married, filing jointly, and calculate the amount of the federal credit for child and dependent care expenses you would have been eligible to receive. Use that amount on Worksheet J to calculate your New Jersey credit. Fill in the oval below line 63 indicating you are a civil union couple.



Enclose a copy of federal Form 2441 with your return.

**Part-Year Residents.** Prorate your credit based on the number of months you were a New Jersey resident.

More information is available on our website at *nj.gov/treasury/taxation/depcarecred.shtml*.

## Line 64 – Total Withholdings, Credits, and Payments

Add lines 54 through 63 and enter the total.

### Line 65 – Amount You Owe

If line 64 is less than line 53, you have tax due. Subtract line 64 from line 53 and enter the result.

If you would like to make a donation to the Charitable Campaigns, continue with line 68. Otherwise, continue with line 77.

**Note:** If the amount on line 65 is more than \$400, you may want to increase your estimated payments or contact your employer for Form NJ-W4 to increase your withholdings.

### Line 66 – Overpayment Amount

If line 64 is more than line 53, you have an overpayment. Subtract line 53 from line 64 and enter the result.

### Line 67 – Credit to Your 2022 Tax

Enter the amount you want to credit to your 2022 tax. This amount will reduce your refund.

		Wo	rksheet J		
		Child and Dep	pendent Care	Credit	
1.	Enter your federal credit	for child and dependent care	expenses	1	 
2.	Enter your taxable incom	ne from			
3.	Enter the percentage belo	ow based on the amount on lin	ne 2.		
	If line 2 is		Enter %		
	\$30,000 or less		50%		
	Over \$30,000	but not over \$60,000	40%		
	Over \$60,000	but not over \$90,000	30%		
	Over \$90,000	but not over \$120,000	20%		
	Over \$120,000	but not over \$150,000	10%		
	\$150,000 and over		not eligible	3	%
4.	1 * * 1	rcentage on line 3. Also enter ar residents, see above		4	 
		(Keep f	for your records)		

42

## Lines 68 through 75 – Charitable Contributions

You can make a donation to one or more of the following charities. The amount you donate will reduce your refund or increase your balance due.

To make a donation, check the appropriate box(es) and enter the amount you want to contribute on the corresponding line:

- Line 68 Endangered Wildlife Fund
- *Line 69* Children's Trust Fund
- Line 70 Vietnam Veterans' Memorial Fund
- Line 71 Breast Cancer Research Fund

Line 72 – U.S.S. New Jersey Educational Museum Fund

*Line 73 through 75* – You can donate to up to three of the following funds on these lines. Enter the code number in the boxes provided.

- Drug Abuse Education Fund (01)
- Korean Veterans' Memorial Fund (02)
- Organ and Tissue Donor Awareness Education Fund (03)
- NJ-AIDS Services Fund (04)
- Literacy Volunteers of America New Jersey Fund (05)
- New Jersey Prostate Cancer Research Fund (06)
- World Trade Center Scholarship Fund (07)
- New Jersey Veterans Haven Support Fund (08)
- Community Food Pantry Fund (09)
- Cat and Dog Spay/Neuter Fund (10)
- New Jersey Lung Cancer Research Fund (11)
- Boys and Girls Clubs in New Jersey Fund (12)
- NJ National Guard State Family Readiness Council Fund (13)
- American Red Cross NJ Fund (14)
- Girl Scouts Councils in New Jersey Fund (15)
- Homeless Veterans Grant Fund (16)
- Leukemia & Lymphoma Society New Jersey Fund (17)
- Northern New Jersey Veterans Memorial Cemetery Development Fund (18)
- New Jersey Farm to School and School Garden Fund (19)
- Local Library Support Fund (20)
- ALS Association Support Fund (21)
- Fund for the Support of New Jersey Nonprofit Veterans Organizations (22)
- New Jersey Yellow Ribbon Fund (23)
- Autism Programs Fund (24)
- Boy Scouts Councils in New Jersey Fund (25)
- NJ Memorials to War Veterans Maintenance Fund (26)
- Jersey Fresh Program Fund (27)

- NJ World War II Veterans' Memorial Fund (28)
- Meals on Wheels in New Jersey Fund (29)

More information on the charitable funds is available on our website at *nj.gov/treasury/taxation/1040charitablefunds.shtml*.

### Line 76 – Total Adjustments to Tax Due/ Overpayment Amount

Add lines 67 through 75 and enter the total.

### Line 77 – Balance Due

Compare lines 65, 66, and 76 and complete line 77 as follows:

- If you have an amount on line 65, add lines 65 and 76 and enter the total.
- If you have an amount on line 66 but it is *less* than the amount on line 76, subtract line 66 from line 76 and enter the result.
- If you have no amount on lines 65 and 66 but you have an amount on line 76, enter the amount from line 76.

See "How to Pay" on page 44. Fill in the oval if you are paying by e-check or credit card.

If you do not file your return or make a payment on time, we may charge you penalties and interest. See page 45.

### Line 78 – Refund Amount

If you have an amount on line 66, subtract line 76 from line 66 and enter the result.

You must submit your return to claim a refund. If the refund is \$1 or less, you must enclose a statement requesting it.

**Time Period for Refunds.** Generally, you have three years from the date the return was due (including extensions) to request a refund.

### Claims Against Your Refund (Set-Off/Offset Programs).

Your refund can be used to pay debts you owe to:

- The State of New Jersey, including any of its agencies;
- The Internal Revenue Service;
- Another claimant state/city that has a personal income tax set-off agreement with New Jersey.

If we apply your refund or credit to any debts, we will notify you by mail.

### **Gubernatorial Elections Fund**

If you would like to designate \$1 to help candidates for Governor pay campaign expenses, fill in the "Yes" oval. If you are filing a joint return, your spouse can also elect to designate \$1 to this fund. Filling in the "Yes" oval will not reduce your refund or increase the amount you owe. For more information on the Gubernatorial Public Financing Program, contact the New Jersey Election Law Enforcement Commission at 1 (888) 313-ELEC (toll-free within New Jersey) or (609) 292-8700 or online at *elec.nj.gov*.

### Signature

Sign and date your return in blue or black ink. Both spouses must sign a joint return. The signature(s) on the form you file must be original; photocopied signatures are not acceptable. We cannot process a return without the proper signatures and will return it to you. This causes unnecessary processing delays and may result in penalties for late filing. If you are filing on behalf of a deceased taxpayer, see "Deceased Taxpayers" on page 46.

### **Driver's License Number**

Enter your Driver's License or state Non-Driver Identification Card number. Providing this information is voluntary. We may use this information to validate your identity in our effort to combat identity theft and fraudulent filing.

### **Death Certificate**

Fill in the appropriate oval below the signature line if you are enclosing a death certificate.

## Don't Need Forms Mailed to You Next Year?

If you do not need a booklet mailed to you next year, fill in the appropriate oval below the signature line.

### **Paid Tax Preparer Information**

**Preparer Authorization.** Division of Taxation personnel cannot discuss your return or enclosures with anyone other than you without your written authorization because of the strict provisions of confidentiality. If you want a Division of Taxation representative to discuss your tax return with the person who signed your return as your "Paid Tax Preparer," fill in the oval above the preparer's signature line to give your permission.

### **Tax Preparers**

Anyone who prepares a return for a fee must sign the return as a "Paid Preparer" and enter their Social Security number or federal preparer tax identification number. Include the company or corporation name and federal identification number, if applicable. A tax preparer who fails to sign the return or provide a tax identification number may incur a \$25 penalty for each omission. Someone who prepares your return but does not charge you should not sign your return.

**E-File Mandate.** Preparers that reasonably expect to prepare 11 or more individual resident Income Tax returns (including those filed for trusts and estates) during the tax year must use electronic methods to file those returns if an electronic filing option is available. A tax preparer is liable for a penalty of \$50 for each return they fail to file electronically when required to do so.

**Opting Out of Electronic Filing.** If your tax preparer is required to file all returns electronically but you want to file a paper return, you can opt out by enclosing Form <u>NJ-1040-O</u>, E-File Opt-Out Request Form, with your paper return. Both you and your preparer must sign the form, and your preparer must fill in the oval above their signature on your return to indicate that Form NJ-1040-O is enclosed.

### How to Pay

You can make your payment either electronically (e-check or credit card) or by check or money order. Payments must be postmarked or submitted electronically by April 18, 2022, to avoid penalty and interest charges. If you are paying a balance due for 2021 and also making an estimated tax payment for 2022, make a separate payment for each transaction. If you owe less than \$1, you do not have to make a payment.

**Check or Money Order.** There is a payment voucher (Form NJ-1040-V) at the front of this booklet. Do not use the preprinted voucher if any information is incorrect. Instead, complete a blank voucher, which is available on our website at *nj.gov/treasury/taxation/prntgit.shtml*.

Make your check or money order payable to State of New Jersey – TGI. Write your Social Security number on the check



44

or money order. If you are filing a joint return, include both Social Security numbers in the same order the names are listed on the return. Send your payment for the balance due with the voucher in the same envelope with your tax return. (See "Where to Mail Your Return" below.)

**Electronic Payments.** Do not send in the payment voucher if you are paying electronically. When making your payment, you must enter the Social Security number and date of birth of the first person listed on the tax return or your account will not be properly credited.

- Electronic Check (e-check). You can have your payment directly withdrawn from your bank account using our online e-check service. This option is available on our website at *nj.gov/taxation*. If you do not have internet access, you can make an e-check payment by contacting our Customer Service Center or by visiting a Regional Information Center. (See page 62 for phone numbers or addresses.)
- Credit Card (Processing Fees Apply). You can use an American Express, Discover, MasterCard, or Visa credit card to make your payment. This option is available on our website (*nj.gov/taxation*) or by phone (1 (888) 673-7694). You can also pay by credit card by contacting the Division's Customer Service Center or by visiting a Regional Information Center. (See page 62 for phone numbers or addresses.)

### **Penalties and Interest**

If you do not file your return or make your payment on time, we may charge you the following penalties and interest:

- Late Filing Penalty. When you file a return after the original or extended due date, we will assess a penalty of 5% per month (or part of a month) up to a maximum of 25% on the outstanding tax balance. You may also be charged a \$100 penalty for each month the return is late.
- Late Payment Penalty. When you pay after the filing deadline, you may be charged a 5% penalty on the outstanding balance.
- Interest. We will assess interest at an annual rate of 3% above the prime rate each month (or part of a month) the tax is unpaid. At the end of each calendar year, any tax, penalties, and interest remaining unpaid will become part of the balance on which interest is charged. See Technical Bulletin <u>TB-21(R)</u> for current and previous years' interest rates.

### Where to Mail Your Return

Use the envelope in your booklet to mail your NJ-1040, related enclosures, payment voucher, and check or money order for any tax due. Send only one return per envelope. On the envelope flap are preprinted address labels. To mail your return properly:

- 1. Remove all labels from envelope flap along perforations; and
- 2. Attach only the correct label to the front of the envelope.

### Payment Due Label

Mail returns with tax due (include payment voucher and check or money order, if applicable) to:

State of New Jersey Division of Taxation Revenue Processing Center – Payments PO Box 111 Trenton NJ 08645-0111

### **Refund Label**

Mail returns requesting a refund (or with no tax due) to:

State of New Jersey Division of Taxation Revenue Processing Center – Refunds PO Box 555 Trenton NJ 08647-0555

Do not staple, paper clip, tape, or use any other fastening device for your return and enclosures.

### **Military Personnel**

A member of the Armed Forces whose domicile is New Jersey is a resident for Income Tax purposes even if they are assigned to a duty post outside New Jersey. They remain a resident unless a change of domicile to another state is established.

Military pay is **taxable** to a resident of New Jersey and is reported as **wages** on Form NJ-1040. New Jersey residents must report all taxable income, regardless of where it is earned.

Military pensions, mustering-out payments, and subsistence and housing allowances are **not** taxable and should not be included.

New for **2021** For Tax Year 2021 and after, combat pay is not taxable in New Jersey. The law also exempts service members from paying New Jersey Income Tax on their wages if they are being hospitalized for an injury from a combat zone. Do not include amounts received as combat zone compensation when reporting your gross income on a New Jersey Income Tax return. The law uses federal definitions of combat zone pay to exclude from New Jersey Gross Income Tax the same pay that is excluded for federal income tax purposes. For Tax Year 2020 and prior, combat pay is still taxable income.

For a more in-depth discussion of residency status, see publications <u>GIT-6</u>, *Part-Year Residents and Nonresidents* and <u>GIT-7</u>, *Military Personnel and Families*.

### **Death Related to Duty**

When a member of the Armed Forces serving in a combat zone or qualified hazardous duty area dies as a result of wounds,

disease, or injury received there, no Income Tax is due for the year the death occurred, or for any earlier years served in the zone or area.

### **Spouses of Military Personnel**

Federal law allows spouses of military personnel to choose the same legal residence as the service member for state and local tax purposes. The spouse does not have to actually live in the state or live with the service member spouse during the year.

If your spouse is a member of the military and you live in New Jersey but choose a different state as your legal residence, you are not subject to tax on wages earned in New Jersey and you should not file Form NJ-1040. However, if you had other types of income from New Jersey, or if you had New Jersey tax withheld in error, or made estimated payments, you should file a New Jersey Nonresident Income Tax Return (Form NJ-1040NR.)

For more information on military spouses, see <u>GIT-7</u>, *Military Personnel and Families*.

### **Military Extensions**

If you are not able to file on time because of distance, injury, or hospitalization as a result of being on active duty with the Armed Forces of the United States, you will automatically receive a six-month extension by enclosing an explanation when filing the return.

**Combat Zone.** New Jersey allows extensions of time to file Income Tax returns and pay any tax due for members of the Armed Forces and civilians providing support to the Armed Forces serving in an area that has been declared a "combat zone" by executive order of the President of the United States or a "qualified hazardous duty area" by federal statute.

Once you leave the combat zone or qualified hazardous duty area, you have 180 days to file your tax return and pay tax due.

In addition, if you are hospitalized outside New Jersey as a result of injuries you received while serving in a combat zone or qualified hazardous duty area, you have 180 days from the time you leave the hospital or you leave the combat zone or hazardous duty area, whichever is later.

No interest or penalties will be assessed during a valid extension for service in a combat zone or qualified hazardous duty area. This extension also applies to your spouse if you file a joint return.

Enclose a statement of explanation with your return when you file that includes the reason for the extension.

For more information on military personnel, see <u>GIT-7</u>, *Military Personnel and Families*.

### **Deceased Taxpayers**

If a person received income in 2021 but died before filing a return, the surviving spouse or personal representative (executor or administrator of an estate or anyone who is in charge of the decedent's personal property) should file the New Jersey return.

**Filing Status.** Use the same filing status that was used on the final federal income tax return, unless the decedent was a partner in a civil union. (See "Filing Status" on page 5.)

### Name and Address

- *Joint return*. Write the name and address of the decedent and the surviving spouse in the name and address fields. Print "Deceased" and the date of death above the decedent's name.
- *Other filing status.* Write the decedent's name in the name field and the personal representative's name and address in the remaining fields. Print "Deceased" and the date of death above the decedent's name.

**Exemptions and Deductions.** Prorate exemptions and deductions only if the decedent was a New Jersey resident for part of the year and a nonresident for part of the year.

### Signatures

- *Personal representative*. A personal representative filing on behalf of a deceased taxpayer must sign the return in their official capacity. If it is a joint return, the surviving spouse also must sign.
- *No personal representative*. If filing a return when there is no personal representative for the deceased, the surviving spouse signs the return and writes "Filing as Surviving Spouse" or "Filing as Surviving Civil Union Partner" in the signature section.
- *No personal representative and no surviving spouse.* If there is no personal representative and there is no surviving spouse, the person in charge of the decedent's property must file and sign the return as "Personal Representative."

If there is a refund due and you want us to issue the check to the decedent's surviving spouse or estate:

- Enclose a copy of the decedent's death certificate (if an estate, also include the Surrogate's Short Certificate); and
- Fill in the oval below the signature line.

**Income in Respect of a Decedent.** If you had the right to receive income that the deceased person would have received had they lived, and the income was not included on the decedent's final return, you must report it on your own return when you receive it. Include the income on line 26 as "Other" income.

46

### **Amended Returns**

File an amended return, Form NJ-1040X, and pay any tax due if:

- You receive an additional tax statement (W-2 or 1099) after filing your return; or
- You find that you made a mistake on your previously filed return; or
- There are any changes in your federal income tax (e.g., federal earned income credit or credit for dependent and child care expenses). The amended resident return, Form NJ-1040X, must be filed within 90 days.

### After You Complete the Form

- Do not staple, paper clip, tape, or use any other type of fastening device.
- Check name, address, Social Security number, and county/municipality code for accuracy.
- Send only one return per envelope.
- Enclose all supporting documents, forms, and schedules.
- Keep a copy of your return and all supporting documents, schedules, and worksheets until the statute of limitations has expired for each return. Generally, this is three years after the filing date or two years from the date the tax was paid, whichever is later.
- If you filed your original return and need to make changes or correct mistakes, you must file an amended return (NJ-1040X). Do not refile Form NJ-1040.

### **Privacy Act Notification**

The Division of Taxation uses your Social Security number primarily to account for and give credit for tax payments. We also use Social Security numbers to administer and enforce all tax laws for which we are responsible. In addition, the Division is required by law to forward an annual list to the Administrative Office of the Courts containing the names, addresses, and Social Security numbers of individuals who file a New Jersey tax return or Property Tax Credit/Wounded Warrior Caregivers Credit application. This list will be used to avoid duplication of names on jury lists. The Division also is required to transmit to the Department of Human Services (DHS) annually information from New Jersey tax returns that will permit DHS to identify individuals who do not have health insurance and who may be eligible for Medicaid or the NJ FamilyCare program.

### Federal/State Tax Agreement

The Division of Taxation and the Internal Revenue Service have entered into a Federal/State Agreement to exchange Income Tax information in order to verify the accuracy and consistency of information reported on federal and New Jersey Income Tax returns.

### **Fraudulent Return**

You may be liable for a penalty up to \$7,500, or imprisonment for three to five years, or both, if you deliberately fail to file a return, file a fraudulent return, or attempt to evade paying your tax.

## Use of Form NJ-1040-HW

If you are not required to file Form NJ-1040 because your income was at or below the filing threshold (see page 3), you may be able to use Form NJ-1040-HW to apply for a Property Tax Credit and/or a Wounded Warrior Caregivers Credit.

### **Property Tax Credit**

If you were either a homeowner or a tenant and you met the eligibility requirements for a Property Tax Credit (see page 23), you qualify for a credit of \$50 (\$25 if you and your spouse file separate returns but maintained the same principal residence (main home)).

## Complete Part I, Form NJ-1040-HW, to apply for the Property Tax Credit ONLY if:

- You do not file a 2021 Form NJ-1040; and
- Your New Jersey gross income for 2021 was not more than \$20,000, or \$10,000 if your filing status is single or married/CU partner, filing separate return (part-year residents must use income for the *entire* year); and

- You were 65 or older or blind or disabled on the last day of the tax year; and
- You did not own your main home in New Jersey on October 1, 2021.

### Homeowner on October 1, 2021

If you were a homeowner on October 1, 2021, and met the eligibility requirements, your Property Tax Credit will automatically be included with your Homestead Benefit, as long as you file the Homestead Benefit application.

### **Wounded Warrior Caregivers Credit**

If you provided care for a relative who was a qualifying armed services member, you qualify for a credit of \$675 or the amount of the service member's federal disability compensation, whichever is less. See page 41 for information on who is considered a "relative" and who is considered a "qualifying armed services member."

## Complete Part II, Form NJ-1040-HW, to apply for the Wounded Warrior Caregivers Credit ONLY if you:

- Do not file a 2021 Form NJ-1040; and
- Your New Jersey gross income for 2021 was not more than \$20,000, or \$10,000 if your filing status is single or married/CU partner, filing separate return (part-year residents must use income for the *entire* year).

### When to File

Residents have until April 18, 2022, to file Form NJ-1040-HW for 2021.

### **Identification Section**

### Name and Address

Place the peel-off label from the front of this booklet in the name and address section at the top of the application. **Do not use the label if any of the information is incorrect.** If your label contains incorrect information or you do not have a label, print or type the information in the spaces provided. If you are filing jointly, include your spouse's name.

Fill in the "Change of Address" oval if your address has changed since you last filed a New Jersey return or if any of the address information on your label is incorrect.

### **Social Security Number**

**You must enter your Social Security number** in the boxes provided on the return, one digit in each box. If you are filing jointly, enter both filers' numbers in the same order as the names. If you (or your spouse) do not have a Social Security number, see "Social Security Number" on page 5 for more information.

### **County/Municipality Code**

Enter the four-digit code of your current residence from the table on page 50. Enter one digit in each box.

### Filing Status (Lines 1–5)

You must use the same filing status on Form NJ-1040-HW as you would have used if you had filed a New Jersey Income Tax return. Indicate the appropriate filing status. Fill in only **one** oval. For more information, see "Filing Status" on page 5.

### NJ Residency Status (Line 6)

If you were a New Jersey resident for only part of the year, list the month and day in the tax year your residency began and the month and day in the tax year it ended. For example, if you moved to New Jersey August 4, 2021, enter 08/04/21 to 12/31/21.

### Part I — Property Tax Credit

### Homeowner or Tenant During 2021 (Line 7)

Indicate whether at any time during 2021 you *either* owned or rented a home in New Jersey that you occupied as your main home on which property taxes or rent were paid. **Fill in only one oval**. You may be asked to provide proof of property taxes or rent paid on your main home at a later time.

If you answer "None" here, you are not eligible for a Property Tax Credit. Do not complete Part I.

## Age 65 or Older or Blind or Disabled (Lines 8a and 8b)

Line 8a — Age 65 or Older. Indicate whether you were 65 or older on the last day of the 2021 Tax Year. Fill in the appropriate oval to the right of "Yourself." If you are filing a joint application, fill in the appropriate oval to the right of "Spouse/CU partner."

**Proof of Age.** You must enclose proof of age such as a copy of a birth certificate, driver's license, or church records the first time you indicate that you (or your spouse) are 65 or older.

Line 8b — Blind or Disabled. Indicate whether you were blind or disabled on the last day of the 2021 Tax Year. Fill in the appropriate oval to the right of "Yourself." If you are filing a joint application, fill in the appropriate oval to the right of "Spouse/CU partner."

**Proof of Disability.** You must enclose a copy of the doctor's certificate or other medical records evidencing legal blindness or total and permanent disability the first time you indicate that you (or your spouse) are blind or disabled.

Fill in the "Yes" ovals **only if you or your spouse met the qualifications;** they do not apply to your dependents or domestic partner.

If you answer "No" to the questions at line 8a and line 8b for both yourself and your spouse/CU partner, do not complete Part I.

### Homeowner on October 1, 2021 (Line 9)

If you owned and occupied a home in New Jersey that was your main home on October 1, 2021, and property taxes were paid on that home, fill in the "Yes" oval.

**If you answer "Yes" here, do not file this application unless you are completing Part II.** If you are eligible and file for a 2021 Homestead Benefit, your Property Tax Credit will automatically be included with your Homestead Benefit. Information about the 2021 Homestead Benefit will be posted on the Division's website at *nj.gov/treasury/taxation/homestead/geninf.shtml* as it becomes available. Or you can call 1 (888) 238-1233.

48

### Part II — Wounded Warrior Caregivers Credit

### Eligibility (Line 10)

If you provided care for a relative who was a qualifying armed services member, fill in the "Yes" oval. (See page 41 for information on who is considered a "relative" and who is considered a "qualifying armed services member.") If you answer "Yes," enter the name and Social Security number of the qualifying service member. Also, enter your relationship to the service member.

If you answer "No" here, you are not eligible for a Wounded Warrior Caregivers Credit. Do not complete Part II.

### Credit Calculation (Lines 11a–11c)

**Line 11a** — Enter the amount of the 2021 federal disability compensation of the qualifying armed services member for whom you provided care.

Line 11b — The maximum credit is \$675.

Line 11c — Enter the lesser of line 11a or line 11b.

### **Multiple Caregivers (Line 12)**

If you were the only caregiver during the tax year for the service member indicated on line 10, fill in the "Yes" oval. If someone else provided care for the same person, fill in the "No" oval.

If you answer "No" here, enter your percentage of the total care expenses for the year. When two or more people care for the same person, the credit is apportioned based on their share of total care expenses.

### Credit Amount (Line 13)

If you answered "Yes" at line 12, enter the amount from line 11c. If you answered "No" at line 12, multiply line 11c by the percentage on line 12.

**Enclose a copy of your caregiver approval letter with your application.** You may be required to submit additional documentation to verify your eligibility.

### Signature

Sign and date your application in blue or black ink. Both spouses must sign a joint application. The signature(s) on the form you file must be original; photocopied signatures are not acceptable. We cannot process an application without the proper signatures and will return it to you. This may delay the payment of your credit(s). If you are filing for a deceased taxpayer and you want the Division to issue the check to the decedent's surviving spouse or estate:

- Enclose a copy of the decedent's death certificate (if an estate, also include the Surrogate's Short Certificate); and
- Fill in the oval below the signature line.

For information about authorizing the Division of Taxation to discuss your return and enclosures with your paid preparer, see "Preparer Authorization" on page 44.

### Where to Mail Your Application

Use the envelope in your booklet to mail Form NJ-1040-HW and related enclosures. **Send only one application per enve-lope.** Use the return address label from the flap of the envelope addressed to:

State of New Jersey Division of Taxation Revenue Processing Center – Refunds PO Box 555 Trenton NJ 08647-0555

### 2021 NJ-1040 County/Municipality Codes

Enter your code in the boxes below the Social Security number boxes on Form NJ-1040 or Form NJ-1040-HW. These codes are for Division of Taxation purposes only. If the place where you live is not listed, go to www.state.nj.us/nj/gov/county/localities.html to get the name of your municipality.

unicipality TLANTIC COUNTY	Code	Municipality Ridgewood Village	<b>Code</b> 0251	Municipality Gibbsboro Borough	<b>Code</b> 0413	Municipality Nutley Township	<b>Coc</b> 07
	0101		0251 0252		0413 0414		07
Absecon City	0101	River Edge Borough	0252 0253	Gloucester City		Orange City	07
Atlantic City	0102	River Vale Township Rochelle Park Township	0253 0254	Gloucester Township	0415 0416	Roseland Borough South Orange Village Twp.	07
Brigantine City	0103	1		Haddon Township	0416 0417		
Buena Borough	0104	Rockleigh Borough	0255 0256	Haddonfield Borough	0417 0418	Verona Township West Caldwall Township	07 07
Buena Vista Township	0105	Rutherford Borough		Haddon Heights Borough		West Caldwell Township	07
Corbin City		Saddle Brook Township	0257	Hi-Nella Borough	0419	West Orange Township	07
gg Harbor City	0107	Saddle River Borough	0258	Laurel Springs Borough	0420	CLOUCESTED COUNTY	7
gg Harbor Township	0108	South Hackensack Twp.	0259	Lawnside Borough	0421	GLOUCESTER COUNTY	
stell Manor City	0109	Teaneck Township	0260	Lindenwold Borough	0422	Clayton Borough	08
olsom Borough	0110	Tenafly Borough	0261	Magnolia Borough	0423	Deptford Township	08
alloway Township	0111	Teterboro Borough	0262	Merchantville Borough	0424	East Greenwich Township	08
lamilton Township	0112	Upper Saddle River Bor.	0263	Mount Ephraim Borough	0425	Elk Township	08
lammonton Town	0113	Waldwick Borough	0264	Oaklyn Borough	0426	Franklin Township	08
inwood City	0114	Wallington Borough	0265	Pennsauken Township	0427	Glassboro Borough	08
ongport Borough	0115	Washington Township	0266	Pine Hill Borough	0428	Greenwich Township	08
largate City	0116	Westwood Borough	0267	Pine Valley Borough	0429	Harrison Township	08
lullica Township	0117	Woodcliff Lake Borough	0268	Runnemede Borough	0430	Logan Township	08
orthfield City	0118	Wood-Ridge Borough	0269	Somerdale Borough	0431	Mantua Township	08
easantville City	0119	Wyckoff Township	0270	Stratford Borough	0432	Monroe Township	0
ort Republic City	0120			Tavistock Borough	0433	National Park Borough	0
omers Point City	0121	BURLINGTON COUNT		Voorhees Township	0434	Newfield Borough	0
entnor City	0122	Bass River Township	0301	Waterford Township	0435	Paulsboro Borough	0
eymouth Township	0123	Beverly City	0302	Winslow Township	0436	Pitman Borough	0
· ·		Bordentown City	0303	Woodlynne Borough	0437	South Harrison Township	0
ERGEN COUNTY	0000	Bordentown Township	0304			Swedesboro Borough	0
lendale Borough	0201	Burlington City	0305	CAPE MAY COUNTY		Washington Township	0
pine Borough	0202	Burlington Township	0306	Avalon Borough	0501	Wenonah Borough	0
ergenfield Borough	0203	Chesterfield Township	0307	Cape May City	0502	West Deptford Township	Ő
ogota Borough	0204	Cinnaminson Township	0308	Cape May Point Borough	0503	Westville Borough	0
arlstadt Borough	0205	Delanco Township	0309	Dennis Township	0504	Woodbury City	0
iffside Park Borough	0206	Delran Township	0310	Lower Township	0505	Woodbury Heights Borough	
oster Borough	0207	Eastampton Township	0311	Middle Township	0506	Woolwich Township	0
esskill Borough	0208	Edgewater Park Township	0312	North Wildwood City	0507	woorwich township	0
emarest Borough	0209	Evesham Township	0312	5	0508	HUDSON COUNTY	
umont Borough	0210	Fieldsboro Borough	0314	Ocean City Sea Isle City	0508		0
st Rutherford Borough	0212	Florence Township	0315	Stone Harbor Borough	0510	Bayonne City	0
lgewater Borough	0213	Hainesport Township	0316			East Newark Borough	
mwood Park Borough	0211	Lumberton Township	0310	Upper Township	0511	Guttenberg Town	0
nerson Borough	0214		0317	West Cape May Borough	0512	Harrison Town	0
iglewood City	0215	Mansfield Township		West Wildwood Borough	0513	Hoboken City	0
glewood Cliffs Borough	0216	Maple Shade Township	0319	Wildwood City	0514	Jersey City	0
ir Lawn Borough	0210	Medford Township	0320	Wildwood Crest Borough	0515	Kearny Town	0
irview Borough	0217	Medford Lakes Borough	0321	Woodbine Borough	0516	North Bergen Township	0
ort Lee Borough	0210	Moorestown Township	0322			Secaucus Town	0
anklin Lakes Borough	0219	Mount Holly Township	0323	CUMBERLAND COUNT		Union City	0
	0220	Mount Laurel Township	0324	Bridgeton City	0601	Weehawken Township	0
arfield City		New Hanover Township	0325	Commercial Township	0602	West New York Town	0
len Rock Borough	0222	North Hanover Township	0326	Deerfield Township	0603		
ackensack City	0223	Palmyra Borough	0327	Downe Township	0604	HUNTERDON COUNTY	
arrington Park Borough	0224	Pemberton Borough	0328	Fairfield Township	0605	Alexandria Township	1
sbrouck Heights Bor.	0225	Pemberton Township	0329	Greenwich Township	0606	Bethlehem Township	1
worth Borough	0226	Riverside Township	0330	Hopewell Township	0607	Bloomsbury Borough	1
llsdale Borough	0227	Riverton Borough	0331	Lawrence Township	0608	Califon Borough	1
) Ho Kus Borough	0228	Shamong Township	0332	Maurice River Township	0609	Clinton Town	1
onia Borough	0229	Southampton Township	0333	Millville City	0610	Clinton Township	1
ttle Ferry Borough	0230	Springfield Township	0334	Shiloh Borough	0611	Delaware Township	1
di Borough	0231	Tabernacle Township	0335	Stow Creek Township	0612	East Amwell Township	1
ndhurst Township	0232	Washington Township	0336	Upper Deerfield Twp.	0613	Flemington Borough	1
ahwah Township	0233	Westampton Township	0337	Vineland City	0614	Franklin Township	1
aywood Borough	0234	Willingboro Township	0338	vincialid City	0014	Frenchtown Borough	1
idland Park Borough	0235	Woodland Township	0339	ESSEX COUNTY		Glen Gardner Borough	
ontvale Borough	0236	Wrightstown Borough	0339	Belleville Township	0701		1
oonachie Borough	0237	winghtstown Borough	0340	Bloomfield Township	0702	Hampton Borough	1
ew Milford Borough	0238	CAMDEN COUNTY		Caldwell Borough	0702	High Bridge Borough	
orth Arlington Borough	0239		0401	Cedar Grove Township	0704	Holland Township	1
orthvale Borough	0240	Audubon Borough	0401 0402	East Orange City	0704	Kingwood Township	1
prwood Borough	0240	Audubon Park Borough				Lambertville City	1
		Barrington Borough	0403	Essex Fells Township	0706	Lebanon Borough	]
akland Borough	0242	Bellmawr Borough	0404	Fairfield Township	0707	Lebanon Township	
d Tappan Borough	0243	Berlin Borough	0405	Glen Ridge Borough	0708	Milford Borough	
adell Borough	0244	Berlin Township	0406	Irvington Township	0709	Raritan Township	
lisades Park Borough	0245	Brooklawn Borough	0407	Livingston Township	0710	Readington Township	
ramus Borough	0246	Camden City	0408	Maplewood Township	0711	Stockton Borough	1
ırk Ridge Borough	0247	Cherry Hill Township	0409	Millburn Township	0712	Tewksbury Township	1
<b>D</b> 1	0248	Chesilhurst Borough	0410	Montclair Township	0713		1
		Cheshnurst Dorough	0110			Union Lownship	
amsey Borough idgefield Borough	0249	Clementon Borough	0410	Newark City	0714	Union Township West Amwell Township	1

Enter your code in the boxes below the Social Security number boxes on Form NJ-1040 or Form NJ-1040-HW. These codes are for Division of Taxation purposes only. If the place where you live is not listed, go to www.state.nj.us/nj/gov/county/localities.html to get the name of your municipality.

Iunicipality MERCER COUNTY	Code	Municipality Monmouth Beach Borough	<b>Code</b> 1334	Municipality Lavallette Borough	<b>Code</b> 1516	Municipality Watchung Borough	<b>Code</b> 1821
East Windsor Township	1101		1334	Little Egg Harbor Twp.	1516	watchung Borough	182
1	1101	Neptune City Borough Neptune Township	1335		1517	SUSSEX COUNTY	
Ewing Township Hamilton Township	1102	Ocean Township	1333	Long Beach Township Manchester Township	1518	Andover Borough	1901
Hightstown Borough	1103	Oceanport Borough	1337	Mantoloking Borough	1519	Andover Township	1902
Hopewell Borough	1104	Red Bank Borough	1338	Ocean Gate Borough	1520	Branchville Borough	1903
Hopewell Township	1105	Roosevelt Borough	1339	Ocean Township	1522	Byram Township	1904
Lawrence Township	1100	Rumson Borough	1340	Pine Beach Borough	1521	Frankford Township	1903
Pennington Borough	1107	Sea Bright Borough	1341	Plumsted Township	1525	Franklin Borough	1900
Princeton	1114	Sea Girt Borough	1342	Point Pleasant Borough	1524	Fredon Township	190
Robbinsville Township	1114	Shrewsbury Borough	1344	Pt. Pleasant Beach Borough	1525	Green Township	190
Trenton City	1112	Shrewsbury Township	1345	Seaside Heights Borough	1520	Hamburg Borough	1909
West Windsor Township	1111	Spring Lake Borough	1345	Seaside Park Borough	1527	Hampton Township	1910
west windsor rownship	1115	Spring Lake Heights Bor.	1348	Ship Bottom Borough	1528	Hardyston Township	191
MIDDLESEX COUNTY		Tinton Falls Borough	1348	South Toms River Borough	1529	Hopatcong Borough	191
Carteret Borough	1201	Union Beach Borough	1350	Stafford Township	1530	Lafayette Township	191
Cranbury Township	1202	Upper Freehold Township	1350	Surf City Borough	1532	Montague Township	191
Dunellen Borough	1203	Wall Township	1352	Toms River Township	1508	Newton Town	191
East Brunswick Township	1204	West Long Branch Borough	1353	Tuckerton Borough	1533	Ogdensburg Borough	191
Edison Township	1205	West Long Dianen Dorough	1555	Tuekenton Dorough	1555	Sandyston Township	191
Helmetta Borough	1206	MORRIS COUNTY		PASSAIC COUNTY		Sparta Township	191
Highland Park Borough	1200	Boonton Town	1401	Bloomingdale Borough	1601	Stanhope Borough	191
amesburg Borough	1207	Boonton Township	1402	Clifton City	1601	Stillwater Township	192
Metuchen Borough	1200	Butler Borough	1403	Haledon Borough	1602	Sussex Borough	192
Aiddlesex Borough	1210	Chatham Borough	1404	Hawthorne Borough	1604	Vernon Township	192
Ailltown Borough	1210	Chatham Township	1405	Little Falls Township	1605	Walpack Township	192
Aonroe Township	1211	Chester Borough	1406	North Haledon Borough	1605	Wantage Township	192
Nonioe Township New Brunswick City	1212	Chester Township	1407	Passaic City	1607	8P	- / 4
North Brunswick Township	1213	Denville Township	1408	Paterson City	1608	UNION COUNTY	
Old Bridge Township	1215	Dover Town	1409	Pompton Lakes Borough	1609	Berkeley Heights Twp.	200
Perth Amboy City	1215	East Hanover Township	1410	Prospect Park Borough	1610	Clark Township	200
Piscataway Township	1210	Florham Park Borough	1411	Ringwood Borough	1611	Cranford Township	200
lainsboro Township	1217	Hanover Township	1412	Totowa Borough	1612	Elizabeth City	200
ayreville Borough	1210	Harding Township	1413	Wanaque Borough	1612	Fanwood Borough	200
outh Amboy City	1219	Jefferson Township	1414	Wayne Township	1613	Garwood Borough	200
outh Brunswick Township	1220	Kinnelon Borough	1415	West Milford Township	1614	Hillside Township	200
outh Plainfield Borough	1221	Lincoln Park Borough	1416	Woodland Park Borough	1615	Kenilworth Borough	200
outh River Borough	1222	Long Hill Township	1430	woodiand Park Borough	1010	Linden City	200
e	1223	Madison Borough	1417	SALEM COUNTY		Mountainside Borough	200
potswood Borough Voodbridge Township	1224	Mendham Borough	1418	Alloway Township	1701	New Providence Borough	201
voodonage rownsnip	1225	Mendham Township	1419	Carneys Point Township	1702	Plainfield City	201
MONMOUTH COUNTY		Mine Hill Township	1419	Elmer Borough	1702	Rahway City	201
Aberdeen Township	1301	Montville Township	1421	Elsinboro Township	1704	Roselle Borough	201
Allenhurst Borough	1302	Morris Plains Borough	1421	Lower Alloways Crk. Twp.	1705	Roselle Park Borough	201
Allentown Borough	1303	Morris Township	1422	Mannington Township	1706	Scotch Plains Township	201
Asbury Park City	1304	Morristown Town	1422	Oldmans Township	1707	Springfield Township	201
Atlantic Highlands Borough		Mountain Lakes Borough	1424	Penns Grove Borough	1708	Summit City	201
von-by-the-Sea Borough	1305	e	1425	Pennsville Township	1709		201
Belmar Borough	1307	Mt. Arlington Borough Mt. Olive Township	1420	Pilesgrove Township	1710	Union Township	201
Bradley Beach Borough	1308			Pittsgrove Township	1711	Westfield Town	
Brielle Borough	1308	Netcong Borough Parsippany-Troy Hills Twp.	1428 1429	Quinton Township	1711	Winfield Township	202
olts Neck Township	1309	Parsippany-froy Hills Twp. Pequannock Township		Salem City	1712	WARREN COUNTY	
Deal Borough	1310		1431 1432	Upper Pittsgrove Twp.	1713	Allamuchy Township	210
atontown Borough	1311	Randolph Township Riverdale Borough		Woodstown Borough	1714	Alpha Borough	210
nglishtown Borough	1312		1433 1434	woodstown Dorougn	1/13	Belvidere Town	210
air Haven Borough	1313	Rockaway Borough		SOMERSET COUNTY		Blairstown Township	210
armingdale Borough	1314	Rockaway Township	1435	Bedminster Township	1801	Franklin Township	210
8	1315	Roxbury Township	1436	Bernards Township	1801	Frelinghuysen Township	210
reehold Borough	1316	Victory Gardens Borough	1437	Bernardsville Borough	1802	Greenwich Township	210
reehold Township		Washington Township	1438	Bound Brook Borough	1803	Hackettstown Township	210
lazlet Township	1318	Wharton Borough	1439	Branchburg Township	1804	Hardwick Township	210
lighlands Borough	1319	OCEAN COUNTY		Bridgewater Township	1805		210
lolmdel Township	1320		1501	Far Hills Borough	1806	Harmony Township	
lowell Township	1321	Barnegat Township	1501	Franklin Township	1807	Hope Township	211
terlaken Borough	1322	Barnegat Light Borough	1502		1808	Independence Township	211
eansburg Borough	1323	Bay Head Borough	1503	Green Brook Township		Knowlton Township	211
leyport Borough	1324	Beach Haven Borough	1504	Hillsborough Township Manyilla Paraugh	1810	Liberty Township	211
ake Como Borough	1346	Beachwood Borough	1505	Manville Borough	1811	Lopatcong Township	211
ittle Silver Borough	1325	Berkeley Township	1506	Millstone Borough	1812	Mansfield Township	211
och Arbour Village	1326	Brick Township	1507	Montgomery Township	1813	Oxford Township	211
ong Branch City	1327	Eagleswood Township	1509	North Plainfield Borough	1814	Phillipsburg Town	211
Ianalapan Township	1328	Harvey Cedars Borough	1510	Peapack & Gladstone Bor.	1815	Pohatcong Township	212
/anasquan Borough	1329	Island Heights Borough	1511	Raritan Borough	1816	Washington Borough	212
Aarlboro Township	1330	Jackson Township	1512	Rocky Hill Borough	1817	Washington Township	212
/latawan Borough	1331	Lacey Township	1513	Somerville Borough	1818	White Township	212
			1514	South Bound Brook Bor.	1819	*	
Middletown Township	1332	Lakehurst Borough	1514	South Doulld Drook Dol.	1820		

### 2021 New Jersey Tax Table

Use this table if your New Jersey taxable income on line 41 is less than \$100,000. If your taxable income is \$100,000 or more, you must use the Tax Rate Schedules on page 61.

**Example:** Mr. and Mrs. Evans are filing a joint return. They checked filing status "2," married/ CU couple, filing joint return. Their taxable income on line 41 of Form NJ-1040 is \$39,875. First they find the \$39,850–\$39,900 income line. Next, they find the column for filing status "2" and read down the column. The amount shown where the income line meets the filing status column is \$628. This is the tax amount they will enter on line 42 of Form NJ-1040.

If Line 41 (ta	xable income) Is—	And Your	Filing Status* Is
At least	But Less Than	1 or 3	2, 4, or 5
		Your	Tax is—
39,800	39,850	711	627
39,850	39,900	713	628
39,900	39,950	715	629
39,950	40,000	717	630

### \*Filing Status:

- 1—Single;
- 2—Married/CU couple, filing joint return;
- 3—Married/CU partner, filing separate return;
- 4-Head of household; or
- 5—Qualifying widow(er)/surviving CU partner.

### Use the correct number for your filing status.

### If Line 41 And You Checked Filing (New Jersey Taxable (New Jersey Taxable Checked Filing (New Jersey Taxable Checked Filing (New Jersey Taxable Checked Filing Status Line Income) Is Status Line Income) Is -Income) Is -Income) Is Status Line Status Line At But 2.4. At But 1 or 3 2.4. But 2.4. But 2.4. 1 or 3 At 1 or 3 At 1 or 3 Least Less or 5 Least Less or 5 Least Less or 5 Least Less or 5 Than Than Thar Than Your Tax Is-Your Tax Is-Your Tax Is-Your Tax Is-1.000 2.000 3.000 0 50 0 0 1,000 1,050 14 14 2,000 2,050 28 28 3,000 3,050 42 42 100 15 2.050 29 3.050 43 50 1.050 1.100 15 2.100 29 3.100 43 1 1 2 2 1.100 16 2.100 30 30 3.100 44 44 100 150 1.150 16 2,150 3.150 150 200 2 2 1,150 1,200 16 16 2,150 2,200 30 30 3,150 3,200 44 44 3 200 250 3 1,200 1,250 17 17 2,200 2,250 31 31 3,200 3,250 45 45 1,300 250 300 4 4 1.250 18 18 2.250 2.300 32 32 3.250 3,300 46 46 5 300 350 5 1,300 1,350 19 19 2,300 2,350 33 33 3,300 3,350 47 47 350 400 5 5 1,350 1,400 19 19 2,350 2,400 33 33 3,350 3,400 47 47 1.400 1.450 2.450 3.400 400 450 6 6 20 20 2.400 34 34 3.450 48 48 3,500 450 500 7 7 1,450 1,500 21 21 2,450 2,500 35 35 3,450 49 49 500 550 7 7 1,500 1,550 21 21 2,500 2,550 35 35 3,500 3,550 49 49 550 600 8 8 1,550 1,600 22 22 2,550 2,600 36 36 3,550 3,600 50 50 9 1,600 1,650 3,600 9 23 23 37 37 3.650 51 51 600 650 2.600 2.650 650 700 9 1,650 1,700 23 23 2,650 2,700 37 37 3,650 3,700 51 51 9 700 750 10 10 1,700 1,750 24 24 2,700 2,750 38 38 3,700 3,750 52 52 750 800 11 1,750 1,800 25 25 2,750 2,800 39 39 3,750 3,800 53 53 11 26 26 40 54 800 850 12 12 1,800 1,850 2.800 2,850 40 3,800 3,850 54 1,900 3,850 12 1,850 26 2,850 2,900 40 3,900 54 54 850 900 12 26 40 900 950 13 13 1,900 1,950 27 27 2,900 2,950 41 41 3,900 3,950 55 55 1.000 2.000 28 28 2,950 3,000 42 42 3.950 4,000 950 14 14 1,950 56 56

### 2021 NEW JERSEY TAX TABLE (NJ-1040)

### 2021 NEW JERSEY TAX TABLE (NJ-1040)

ZUZT NE	EW JERSE		IABLE	(NJ-1040	9							_			
If Line 41 (New Jerse Income) Is	ey Taxable	And You Checker Status L	d Filing	If Line 41 (New Jerse Income) Is		And You Checkee Status L	d Filing	If Line 41 (New Jerse Income) Is		And You Checke Status I	d Filing	If Line 41 (New Jerse Income) Is		And You Checke Status I	d Filing
At	But	1 or 3	2, 4,	At	But	1 or 3	2, 4,	At	But	1 or 3	2, 4,	At	But	1 or 3	2, 4,
Least	Less		or 5	Least	Less		or 5	Least	Less		or 5	Least	Less		or 5
	Than		l		Than		1		Than		I .		Than		1
		Your Ta	x Is—			Your Ta	x ls—			Your Ta	ix Is—	L		Your Ta	ax Is—
	4,000				7,000				10,000				13,000		
4,000	4,050	56	56	7,000	7,050	98 99	98	10,000	10,050	140	140	13,000	13,050	182	182
4,050 4,100	4,100 4,150	57 58	57 58	7,050 7,100	7,100 7,150	100	99 100	10,050 10,100	10,100 10,150	141 142	141 142	13,050 13,100	13,100 13,150	183 184	183 184
4,150	4,200	58	58	7,150	7,200	100	100	10,150	10,200	142	142	13,150	13,200	184	184
4,200	4,250	59	59	7,200	7,250	101	101	10,200	10,250	143	143	13,200	13,250	185	185
4,250	4,300	60	60	7,250	7,300	102	102	10,250	10,300	144	144	13,250	13,300	186	186
4,300	4,350	61	61	7,300	7,350	103	103	10,300	10,350	145	145	13,300	13,350	187	187
4,350	4,400	61	61	7,350	7,400	103	103	10,350	10,400	145	145	13,350	13,400	187	187
4,400	4,450	62	62	7,400	7,450	104	104	10,400	10,450	146	146	13,400	13,450	188	188
4,450	4,500	63	63	7,450	7,500	105	105	10,450	10,500	147	147	13,450	13,500	189	189
4,500 4,550	4,550 4,600	63 64	63 64	7,500 7,550	7,550 7,600	105 106	105 106	10,500 10,550	10,550 10,600	147 148	147 148	13,500 13,550	13,550 13,600	189 190	189 190
							1			1					
4,600 4,650	4,650 4,700	65 65	65 65	7,600 7,650	7,650 7,700	107 107	107 107	10,600 10.650	10,650 10,700	149 149	149 149	13,600 13,650	13,650 13,700	191 191	191 191
4,700	4,750	66	66	7,700	7,750	107	107	10,700	10,750	150	150	13,700	13,750	192	192
4,750	4,800	67	67	7,750	7,800	109	109	10,750	10,800	151	151	13,750	13,800	193	193
4,800	4,850	68	68	7,800	7,850	110	110	10,800	10,850	152	152	13,800	13,850	194	194
4,850	4,900	68	68	7,850	7,900	110	110	10,850	10,900	152	152	13,850	13,900	194	194
4,900 4,950	4,950 5,000	69 70	69 70	7,900 7,950	7,950 8,000	111 112	111 112	10,900 10,950	10,950 11,000	153 154	153 154	13,900 13,950	13,950 14,000	195 196	195 196
4,950	5,000	70	1 70	7,950	8,000	112	112	10,950	11.000	104	154	13,950		190	1 190
5,000	5,000	70	70	8,000	8,000	112	112	11,000	11,000	154	154	14,000	14,000 14,050	196	196
5,000	5,100	70	70	8,050	8,100	112	112	11,000	11,100	155	155	14,000	14,000	190	190
5,100	5,150	72	72	8,100	8,150	114	114	11,100	11,150	156	156	14,100	14,150	198	198
5,150	5,200	72	72	8,150	8,200	114	114	11,150	11,200	156	156	14,150	14,200	198	198
5,200	5,250	73	73	8,200	8,250	115	115	11,200	11,250	157	157	14,200	14,250	199	199
5,250	5,300	74	74	8,250	8,300	116	116	11,250	11,300	158	158	14,250	14,300	200	200
5,300 5,350	5,350 5,400	75 75	75 75	8,300 8,350	8,350 8,400	117 117	117 117	11,300 11,350	11,350 11,400	159 159	159 159	14,300 14,350	14,350 14,400	201 201	201 201
							1		-						1
5,400 5,450	5,450 5,500	76 77	76 77	8,400 8,450	8,450 8,500	118 119	118 119	11,400 11,450	11,450 11,500	160 161	160 161	14,400 14,450	14,450 14,500	202 203	202 203
5,500	5,550	77	77	8,500	8,550	119	119	11,500	11,550	161	161	14,500	14,550	203	203
5,550	5,600	78	78	8,550	8,600	120	120	11,550	11,600	162	162	14,550	14,600	204	204
5,600	5,650	79	79	8,600	8,650	121	121	11,600	11,650	163	163	14,600	14,650	205	205
5,650	5,700	79	79	8,650	8,700	121	121	11,650	11,700	163	163	14,650	14,700	205	205
5,700	5,750	80	80	8,700	8,750	122	122	11,700	11,750	164	164	14,700	14,750	206	206
5,750	5,800	81	81	8,750	8,800	123	123	11,750	11,800	165	165	14,750	14,800	207	207
5,800	5,850	82	82	8,800	8,850	124	124	11,800	11,850	166	166	14,800	14,850	208	208
5,850 5,900	5,900 5,950	82 83	82 83	8,850 8,900	8,900 8,950	124 125	124 125	11,850 11,900	11,900 11,950	166 167	166 167	14,850 14,900	14,900 14,950	208 209	208 209
5,950	6,000	84	84	8,950	9,000	126	126	11,950	12,000	168	168	14,950	15,000	210	210
	6,000				9,000				12,000				15,000		
6,000	6,050	84	84	9,000	9,050	126	126	12,000	12,050	168	168	15,000	15,050	210	210
6,050 6 100	6,100 6 150	85	85	9,050	9,100	127	127 128	12,050	12,100	169	169	15,050	15,100 15 150	211 212	211 212
6,100 6,150	6,150 6,200	86 86	86 86	9,100 9,150	9,150 9,200	128 128	128	12,100 12,150	12,150 12,200	170 170	170 170	15,100 15,150	15,150 15,200	212	212
6,200	6,250	87	87	9,200	9,250	129	129	12,200	12,250	171	171	15,200	15,250	213	213
6,200	6,300	88	88	9,200 9,250	9,250	129	129	12,200	12,250	172	171	15,200	15,250	213	213
6,300	6,350	89	89	9,300	9,350	131	131	12,300	12,350	173	173	15,300	15,350	215	215
6,350	6,400	89	89	9,350	9,400	131	131	12,350	12,400	173	173	15,350	15,400	215	215
6,400	6,450	90	90	9,400	9,450	132	132	12,400	12,450	174	174	15,400	15,450	216	216
6,450	6,500	91	91	9,450	9,500	133	133	12,450	12,500	175	175	15,450	15,500	217	217
6,500 6,550	6,550 6,600	91 92	91 92	9,500 9,550	9,550 9,600	133 134	133 134	12,500 12,550	12,550 12,600	175 176	175 176	15,500 15,550	15,550 15,600	217 218	217 218
							1								
6,600 6,650	6,650 6,700	93 93	93 93	9,600 9,650	9,650 9,700	135 135	135 135	12,600 12,650	12,650 12,700	177 177	177 177	15,600 15,650	15,650 15,700	219 219	219 219
6,700	6,750	94	94	9,700	9,750	136	136	12,700	12,750	178	178	15,700	15,750	213	213
6,750	6,800	95	95	9,750	9,800	137	137	12,750	12,800	179	179	15,750	15,800	221	221
6,800	6,850	96	96	9,800	9,850	138	138	12,800	12,850	180	180	15,800	15,850	222	222
6,850	6,900	96	96	9,850	9,900	138	138	12,850	12,900	180	180	15,850	15,900	222	222
6,900	6,950	97	97	9,900	9,950	139	139	12,900	12,950	181	181	15,900	15,950	223	223
6,950	7,000	98	98	9,950	10,000	140	140	12,950	13,000	182	182	15,950	16,000	224	224

2021 NE	W JERSE				)										
If Line 41	- ··	And You		If Line 41	- ··	And You		If Line 41		And You		If Line 41	- ··	And You	
(New Jersey		Checke	0	(New Jerse Income) Is -		Checked	0	(New Jerse		Checke Status L		(New Jerse		Checke	0
Income) Is -		Status L		,		Status L		Income) Is				Income) Is -		Status I	
At Least	But Less	1 or 3	2, 4, or 5	At Least	But Less	1 or 3	2, 4, or 5	At Least	But Less	1 or 3	2, 4, or 5	At Least	But Less	1 or 3	2, 4, or 5
Loudi	Than			Loust	Than			Louse	Than			Lease	Than		
		Your Ta	x Is—			Your Ta	x Is—			Your Ta	x Is—			Your Ta	ax Is—
	16,000	-			19,000	•			22,000	-			25,000	-	
16,000	16,050	224	224	19,000	19,050	266	266	22,000	22,050	315	315	25,000	25,050	368	368
16,050	16,100	225	225	19,050	19,100	267	267	22,050	22,100	316	316	25,050	25,100	369	369
16,100	16,150	226	226	19,100	19,150	268	268	22,100	22,150	317	317	25,100	25,150	370	370
16,150	16,200	226	226	19,150	19,200	268	268	22,150	22,200	318	318	25,150	25,200	371	371
16,200	16,250	227	227	19,200	19,250	269	269	22,200	22,250	319	319	25,200	25,250	371	371
16,250	16,300	228	228	19,250	19,300	270	270	22,250	22,300	320	320	25,250	25,300	372	372
16,300	16,350	229	229	19,300	19,350	271	271	22,300	22,350	321	321	25,300	25,350	373	373
16,350	16,400	229	229	19,350	19,400	271	271	22,350	22,400	322	322	25,350	25,400	374	374
16,400	16,450	230	230	19,400	19,450	272	272	22,400	22,450	322	322	25,400	25,450	375	375
16,450	16,500	231 231	231	19,450	19,500	273	273	22,450 22,500	22,500	323	323	25,450	25,500	376 377	376
16,500 16,550	16,550 16,600	231	231 232	19,500 19,550	19,550 19,600	273 274	273 274	22,500	22,550 22,600	324 325	324 325	25,500 25,550	25,550 25,600	378	377 378
	-					1									
16,600 16,650	16,650 16,700	233 233	233 233	19,600 19,650	19,650 19,700	275 275	275 275	22,600 22,650	22,650 22,700	326 327	326 327	25,600 25,650	25,650 25,700	378 379	378 379
16,700	16,750	233	233	19,700	19,750	275	275	22,030	22,750	328	328	25,700	25,750	380	380
16,750	16,800	235	235	19,750	19,800	277	277	22,750	22,800	329	329	25,750	25,800	381	381
16,800	16,850	236	236	19,800	19,850	278	278	22,800	22,850	329	329	25,800	25,850	382	382
16,850	16,900	236	236	19,850	19,900	278	278	22,850	22,900	330	330	25,850	25,900	383	383
16,900	16,950	237	237	19,900	19,950	279	279	22,900	22,950	331	331	25,900	25,950	384	384
16,950	17,000	238	238	19,950	20,000	280	280	22,950	23,000	332	332	25,950	26,000	385	385
	17,000				20,000				23,000				26,000		
17,000	17,050	238	238	20,000	20,050	280	280	23,000	23,050	333	333	26,000	26,050	385	385
17,050 17,100	17,100 17,150	239 240	239 240	20,050 20,100	20,100 20,150	281 282	281 282	23,050 23,100	23,100 23,150	334 335	334 335	26,050 26,100	26,100 26,150	386 387	386 387
17,150	17,200	240	240	20,100	20,130	283	283	23,100	23,130	336	336	26,150	26,200	388	388
						284	284	-							389
17,200 17,250	17,250 17,300	241 242	241 242	20,200 20,250	20,250 20,300	284 285	284 285	23,200 23,250	23,250 23,300	336 337	336 337	26,200 26,250	26,250 26,300	389 390	389
17,300	17,350	243	243	20,300	20,350	286	286	23,300	23,350	338	338	26,300	26,350	391	391
17,350	17,400	243	243	20,350	20,400	287	287	23,350	23,400	339	339	26,350	26,400	392	392
17,400	17,450	244	244	20,400	20,450	287	287	23,400	23,450	340	340	26,400	26,450	392	392
17,450	17,500	245	245	20,450	20,500	288	288	23,450	23,500	341	341	26,450	26,500	393	393
17,500	17,550	245	245	20,500	20,550	289	289	23,500	23,550	342	342	26,500	26,550	394	394
17,550	17,600	246	246	20,550	20,600	290	290	23,550	23,600	343	343	26,550	26,600	395	395
17,600	17,650	247	247	20,600	20,650	291	291	23,600	23,650	343	343	26,600	26,650	396	396
17,650	17,700	247	247	20,650	20,700	292	292	23,650	23,700	344	344	26,650	26,700	397	397
17,700 17,750	17,750 17,800	248 249	248 249	20,700 20,750	20,750 20,800	293 294	293 294	23,700 23,750	23,750 23,800	345 346	345 346	26,700 26,750	26,750 26,800	398 399	398 399
						1									
17,800	17,850	250	250	20,800	20,850	294	294	23,800	23,850	347	347	26,800	26,850	399	399
17,850 17,900	17,900 17,950	250 251	250 251	20,850 20,900	20,900 20,950	295 296	295 296	23,850 23,900	23,900 23,950	348 349	348 349	26,850 26,900	26,900 26,950	400 401	400 401
17,950	18,000	252	252	20,950	21,000	297	297	23,950	24,000	350	350	26,950	27,000	402	402
	18,000				21,000				24,000				27,000		
18,000	18,050	252	252	21,000	21,050	298	298	24,000	24,050	350	350	27,000	27,050	403	403
18,050	18,100	253	253	21,050	21,100	299	299	24,050	24,100	351	351	27,050	27,100	404	404
18,100	18,150 18,200	254 254	254 254	21,100 21,150	21,150	300 301	300 301	24,100 24,150	24,150	352 353	352 353	27,100	27,150 27,200	405 406	405 406
18,150					21,200		1		24,200			27,150			
18,200	18,250	255	255	21,200	21,250	301	301	24,200	24,250	354	354	27,200	27,250	406	406
18,250 18,300	18,300 18,350	256 257	256 257	21,250 21,300	21,300 21,350	302 303	302 303	24,250 24,300	24,300 24,350	355 356	355 356	27,250 27,300	27,300 27,350	407 408	407 408
18,350	18,400	257	257	21,350	21,400	304	304	24,350	24,400	357	357	27,350	27,400	409	409
18,400	18,450	258	258	21,400	21,450	305	305	24,400	24,450	357	357	27,400	27,450	410	410
18,400	18,500	250	250	21,400	21,450	305	305	24,400 24,450	24,450	358	358	27,400	27,450	410	410
18,500	18,550	259	259	21,500	21,550	307	307	24,500	24,550	359	359	27,500	27,550	412	412
18,550	18,600	260	260	21,550	21,600	308	308	24,550	24,600	360	360	27,550	27,600	413	413
18,600	18,650	261	261	21,600	21,650	308	308	24,600	24,650	361	361	27,600	27,650	413	413
18,650	18,700	261	261	21,650	21,700	309	309	24,650	24,700	362	362	27,650	27,700	414	414
18,700	18,750	262	262	21,700	21,750	310	310	24,700	24,750	363	363	27,700	27,750	415	415
18,750	18,800	263	263	21,750	21,800	311	311	24,750	24,800	364	364	27,750	27,800	416	416
18,800	18,850	264	264	21,800	21,850	312	312	24,800	24,850	364	364	27,800	27,850	417	417
18,850	18,900	264	264	21,850	21,900	313	313	24,850	24,900	365	365	27,850	27,900	418	418
	18,950	265	265	21,900 21,950	21,950 22,000	314 315	314 315	24,900 24,950	24,950 25,000	366 367	366 367	27,900 27,950	27,950 28,000	419	419 420
18,900 18,950	19,000	266	266											420	

54 —

2021 NE	W JERSE	Y IAX	IABLE	-	<u>)</u>										
If Line 41 (New Jerse Income) Is		And You Checke Status L	d Filing	If Line 41 (New Jerse Income) Is		And You Checkee Status L	d Filing	If Line 41 (New Jerse Income) Is		And You Checke Status L	d Filing	If Line 41 (New Jerse) Income) Is -		And You Checke Status I	d Filing
At	But	1 or 3	2, 4,	At	But	1 or 3	2, 4,	At	But	1 or 3	2, 4,	At	But	1 or 3	2, 4,
Least	Less		or 5	Least	Less		or 5	Least	Less		or 5	Least	Less		or 5
	Than	Your Ta	ix Is—		Than	Your Ta	ı x ls—		Than	Your Ta	ix Is—		Than	Your Ta	ı ıx ls—
	28,000	1			31,000	1			34,000	1			37,000	1	
28,000	28,050	420	420	31,000	31,050	473	473	34,000	34,050	525	525	37,000	37,050	613	578
28,050	28,100	421	421	31,050	31,100	474	474	34,050	34,100	526	526	37,050	37,100	615	579
28,100	28,150	422	422	31,100	31,150	475	475	34,100	34,150	527	527	37,100	37,150	617	580
28,150	28,200	423	423	31,150	31,200	476	476	34,150	34,200	528	528	37,150	37,200	619	581
28,200 28,250	28,250 28,300	424 425	424 425	31,200 31,250	31,250 31,300	476 477	476 477	34,200 34,250	34,250 34,300	529 530	529 530	37,200 37,250	37,250 37,300	620 622	581 582
28,300	28,350	426	426	31,300	31,350	478	478	34,300	34,350	531	531	37,300	37,350	624	583
28,350	28,400	427	427	31,350	31,400	479	479	34,350	34,400	532	532	37,350	37,400	626	584
28,400	28,450	427	427	31,400	31,450	480	480	34,400	34,450	532	532	37,400	37,450	627	585
28,450	28,500	428	428	31,450	31,500	481	481	34,450	34,500	533	533	37,450	37,500	629	586
28,500 28,550	28,550 28,600	429 430	429 430	31,500 31,550	31,550 31,600	482 483	482 483	34,500 34,550	34,550 34,600	534 535	534 535	37,500 37,550	37,550 37,600	631 633	587 588
28,600	28,650	431	431	31,600	31,650	483	483	34,600	34,650	536	536	37,600	37,650	634	588
28,650	28,850	431	431	31,650	31,700	484	483	34,650	34,850	537	537	37,650	37,850	636	589
28,700	28,750	433	433	31,700	31,750	485	485	34,700	34,750	538	538	37,700	37,750	638	590
28,750	28,800	434	434	31,750	31,800	486	486	34,750	34,800	539	539	37,750	37,800	640	591
28,800 28,850	28,850 28,900	434 435	434 435	31,800 31,850	31,850 31,900	487 488	487 488	34,800 34,850	34,850 34,900	539 540	539 540	37,800 37,850	37,850 37,900	641 643	592 593
28,850	28,900	435	435	31,850	31,900	400	400	34,850	34,900 34,950	540	540 541	37,850	37,900	645	593
28,950	29,000	437	437	31,950	32,000	490	490	34,950	35,000	542	542	37,950	38,000	647	595
	29,000				32,000				35,000				38,000		
29,000	29,050	438	438	32,000	32,050	490	490	35,000	35,050	543	543	38,000	38,050	648	595
29,050 29,100	29,100 29,150	439 440	439 440	32,050 32,100	32,100 32,150	491 492	491 492	35,050 35,100	35,100 35,150	545 547	544 545	38,050 38,100	38,100 38,150	650 652	596 597
29,150	29,200	441	441	32,150	32,200	493	493	35,150	35,200	549	546	38,150	38,200	654	598
29,200	29,250	441	441	32,200	32,250	494	494	35,200	35,250	550	546	38,200	38,250	655	599
29,250	29,300	442	442	32,250	32,300	495	495	35,250	35,300	552	547	38,250	38,300	657	600
29,300 29,350	29,350 29,400	443 444	443 444	32,300 32,350	32,350 32,400	496 497	496 497	35,300 35,350	35,350 35,400	554 556	548 549	38,300 38,350	38,350 38,400	659 661	601 602
29,400	29,450	445	445	32,400	32,450	497	497	35,400	35,450	557	550	38,400	38,450	662	602
29,450	29,500	446	446	32,450	32,500	498	498	35,450	35,500	559	551	38,450	38,500	664	603
29,500	29,550	447	447	32,500	32,550	499	499	35,500	35,550	561	552	38,500	38,550	666	604
29,550	29,600	448	448	32,550	32,600	500	500	35,550	35,600	563	553	38,550	38,600	668	605
29,600 29,650	29,650 29,700	448 449	448 449	32,600 32,650	32,650 32,700	501 502	501 502	35,600 35,650	35,650 35,700	564 566	553 554	38,600 38,650	38,650 38,700	669 671	606 607
29,700	29,750	450	450	32,700	32,750	503	503	35,700	35,750	568	555	38,700	38,750	673	608
29,750	29,800	451	451	32,750	32,800	504	504	35,750	35,800	570	556	38,750	38,800	675	609
29,800	29,850	452	452	32,800	32,850	504	504	35,800	35,850	571	557	38,800	38,850	676	609
29,850 29,900	29,900 29,950	453 454	453 454	32,850 32,900	32,900 32,950	505 506	505 506	35,850 35,900	35,900 35,950	573 575	558 559	38,850 38,900	38,900 38,950	678 680	610 611
29,950	30,000	455	455	32,950	33,000	507	507	35,950	36,000	577	560	38,950	39,000	682	612
	30,000				33,000				36,000				39,000		
30,000	30,050	455	455	33,000	33,050	508	508	36,000	36,050	578	560	39,000	39,050	683	613
30,050 30,100	30,100 30,150	456 457	456 457	33,050 33,100	33,100 33,150	509 510	509 510	36,050 36,100	36,100 36,150	580 582	561 562	39,050 39,100	39,100 39,150	685 687	614 615
30,150	30,200	458	458	33,150	33,200	511	511	36,150	36,200	584	563	39,150	39,200	689	616
30,200	30,250	459	459	33,200	33,250	511	511	36,200	36,250	585	564	39,200	39,250	690	616
30,250	30,300	460	460	33,250	33,300	512	512	36,250	36,300	587	565	39,250	39,300	692	617
30,300 30,350	30,350 30,400	461 462	461 462	33,300 33,350	33,350 33,400	513 514	513 514	36,300 36,350	36,350 36,400	589 591	566 567	39,300 39,350	39,350 39,400	694 696	618 619
30,400	30,450	462	462	33,400	33,450	515	515	36,400	36,450	592	567	39,400	39,450	697	620
30,400	30,450	462	462	33,400	33,450 33,500	515	516	36,400	36,500	592	568	39,400	39,450 39,500	699	620
30,500	30,550	464	464	33,500	33,550	517	517	36,500	36,550	596	569	39,500	39,550	701	622
30,550	30,600	465	465	33,550	33,600	518	518	36,550	36,600	598	570	39,550	39,600	703	623
30,600	30,650	466	466	33,600	33,650 33,700	518	518 510	36,600	36,650	599 601	571	39,600	39,650 39,700	704	623
30,650 30,700	30,700 30,750	467 468	467 468	33,650 33,700	33,700 33,750	519 520	519 520	36,650 36,700	36,700 36,750	601	572 573	39,650 39,700	39,700 39,750	706 708	624 625
30,750	30,800	469	469	33,750	33,800	521	521	36,750	36,800	605	574	39,750	39,800	710	626
30,800	30,850	469	469	33,800	33,850	522	522	36,800	36,850	606	574	39,800	39,850	711	627
30,850	30,900	470	470	33,850	33,900	523	523	36,850	36,900	608	575	39,850	39,900	713	628
30,900 30,950	30,950 31,000	471 472	471 472	33,900 33,950	33,950 34,000	524 525	524 525	36,900 36,950	36,950 37,000	610 612	576 577	39,900 39,950	39,950 40,000	715 717	629 630
00,000	01,000	712	1 712	00,000	04,000	020	1 020	00,000	57,000			00,000	40,000	1 11	000

	EW JERSE				)										
If Line 41 (New Jerse Income) Is		And You Checker Status L	d Filing	If Line 41 (New Jerse Income) Is		And You Checked Status L	d Filing	If Line 41 (New Jerse Income) Is		And You Checke Status L	d Filing	If Line 41 (New Jerse Income) Is -		And You Checke Status L	d Filing
At	But	1 or 3	2, 4,	At	But	1 or 3	2, 4,	At	But	1 or 3	2, 4,	At	But	1 or 3	2, 4,
Least	Less Than		or 5	Least	Less Than		or 5	Least	Less Than		or 5	Least	Less Than		or 5
		Your Ta	x Is—			Your Ta	x Is—			Your Ta	ix Is—			Your Ta	x Is—
	40,000				43,000				46,000	1 4 9 5 9			49,000	1 4 9 4 9	
40,000 40,050	40,050 40,100	719 722	630 631	43,000 43,050	43,050 43,100	885 887	683 684	46,000 46,050	46,050 46,100	1,050	735 736	49,000 49,050	49,050 49,100	1,216 1,219	788 789
40,100	40,150	724	632	43,100	43,150	890	685	46,100	46,150	1,056	737	49,100	49,150	1,222	790
40,150	40,200	727	633	43,150	43,200	893	686	46,150	46,200	1,059	738	49,150	49,200	1,224	791
40,200 40,250	40,250 40,300	730 733	634 635	43,200 43,250	43,250 43,300	896 898	686 687	46,200 46,250	46,250 46,300	1,061	739 740	49,200 49,250	49,250 49,300	1,227 1,230	791 792
40,300	40,350	735	636	43,300	43,350	901	688	46,300	46,350	1,067	741	49,300	49,350	1,233	793
40,350	40,400	738	637	43,350	43,400	904	689	46,350	46,400	1,070	742	49,350	49,400	1,235	794
40,400 40,450	40,450 40,500	741 744	637 638	43,400 43,450	43,450 43,500	907 909	690 691	46,400 46,450	46,450 46,500	1,072	742 743	49,400 49,450	49,450 49,500	1,238 1,241	795 796
40,500	40,550	747	639	43,500	43,550	912	692	46,500	46,550	1,078	744	49,500	49,550	1,244	797
40,550	40,600	749	640	43,550	43,600	915	693	46,550	46,600	1,081	745	49,550	49,600	1,247	798
40,600 40,650	40,650 40,700	752 755	641 642	43,600 43,650	43,650 43,700	918 921	693 694	46,600 46,650	46,650 46,700	1,084	746 747	49,600 49,650	49,650 49,700	1,249 1,252	798 799
40,700	40,750	758	643	43,700	43,750	923	695	46,700	46,750	1,089	748	49,700	49,750	1,255	800
40,750	40,800	760	644	43,750	43,800	926	696	46,750	46,800	1,092	749	49,750	49,800	1,258	801
40,800 40,850	40,850 40,900	763 766	644 645	43,800 43,850	43,850 43,900	929 932	697 698	46,800 46,850	46,850 46,900	1,095	749 750	49,800 49,850	49,850 49,900	1,260 1,263	802 803
40,900	40,950	769	646	43,900	43,950	934	699	46,900	46,950	1,100	751	49,900	49,950	1,266	804
40,950	41,000 <b>41,000</b>	771	647	43,950	44,000 44,000	937	700	46,950	47,000	1,103	752	49,950	50,000 50,000	1,269	805
41,000	41,000	774	648	44,000	44,000	940	700	47,000	47,000 47,050	1,106	753	50,000	50,000	1,271	806
41,050	41,100	777	649	44,050	44,100	943	701	47,050	47,100	1,108	754	50,050	50,100	1,274	807
41,100 41,150	41,150 41,200	780 782	650 651	44,100 44,150	44,150 44,200	945 948	702 703	47,100 47,150	47,150 47,200	1,111	755 756	50,100 50,150	50,150 50,200	1,277 1,280	808 809
41,200	41,250	785	651	44,200	44,250	951	704	47,200	47,250	1,117	756	50,200	50,250	1,282	811
41,250	41,300	788	652	44,250	44,300	954	705	47,250	47,300	1,119	757	50,250	50,300	1,285	812
41,300 41,350	41,350 41,400	791 793	653 654	44,300 44,350	44,350 44,400	956 959	706 707	47,300 47,350	47,350 47,400	1,122 1,125	758 759	50,300 50,350	50,350 50,400	1,288 1,291	813 814
41,400	41,450	796	655	44,400	44,450	962	707	47,400	47,450	1,128	760	50,400	50,450	1,293	815
41,450 41,500	41,500 41,550	799 802	656 657	44,450 44,500	44,500 44,550	965 968	708 709	47,450 47,500	47,500 47,550	1,130	761 762	50,450 50,500	50,500 50,550	1,296 1,299	817 818
41,550	41,600	805	658	44,550	44,600	970	710	47,550	47,600	1,136	763	50,550	50,600	1,302	819
41,600	41,650	807	658	44,600	44,650	973	711	47,600	47,650	1,139	763	50,600	50,650	1,305	820
41,650 41,700	41,700 41,750	810 813	659 660	44,650 44,700	44,700 44,750	976 979	712 713	47,650 47,700	47,700 47,750	1,142	764 765	50,650 50,700	50,700 50,750	1,307 1,310	822 823
41,750	41,800	816	661	44,750	44,800	981	714	47,750	47,800	1,147	766	50,750	50,800	1,313	824
41,800	41,850	818	662	44,800	44,850	984	714	47,800	47,850	1,150	767	50,800	50,850	1,316	825
41,850 41,900	41,900 41,950	821 824	663 664	44,850 44,900	44,900 44,950	987 990	715	47,850 47,900	47,900 47,950	1,153	768 769	50,850 50,900	50,900 50,950	1,318 1,321	826 828
41,950	42,000	827	665	44,950	45,000	992	717	47,950	48,000	1,158	770	50,950	51,000	1,324	829
42,000	42,000	829	665	45,000	45,000 45,050	995	718	48.000	48,000 48,050	1,161	770	51,000	51,000 51,050	1,327	830
42,000	42,000	832	666	45,000	45,100	998	719	48,000	48,000	1,164	771	51,000	51,100	1,329	831
42,100 42,150	42,150 42,200	835 838	667 668	45,100 45,150	45,150 45,200	1,001 1,003	720 721	48,100 48,150	48,150 48,200	1,166	772 773	51,100 51,150	51,150 51,200	1,332 1,335	833 834
42,200	42,250	840	669	45,200	45,250	1,000	721	48,200	48,250	1,172	774	51,200	51,250	1,338	835
42,250	42,300	843	670	45,250	45,300	1,009	722	48,250	48,300	1,175	775	51,250	51,300	1,340	836
42,300 42,350	42,350 42,400	846 849	671 672	45,300 45,350	45,350 45,400	1,012 1,014	723 724	48,300 48,350	48,350 48,400	1,177	776 777	51,300 51,350	51,350 51,400	1,343 1,346	837 839
42,400	42,450	851	672	45,400	45,450	1,017	725	48,400	48,450	1,183	777	51,400	51,450	1,349	840
42,450	42,500	854	673	45,450	45,500	1,020	726	48,450	48,500	1,186	778	51,450	51,500	1,351	841
42,500 42,550	42,550 42,600	857 860	674 675	45,500 45,550	45,550 45,600	1,023 1,026	727 728	48,500 48,550	48,550 48,600	1,189	779 780	51,500 51,550	51,550 51,600	1,354 1,357	842 844
42,600	42,650	863	676	45,600	45,650	1,028	728	48,600	48,650	1,194	781	51,600	51,650	1,360	845
42,650	42,700	865	677	45,650	45,700	1,031	729	48,650	48,700	1,197	782	51,650	51,700	1,363	846
42,700 42,750	42,750 42,800	868 871	678 679	45,700 45,750	45,750 45,800	1,034 1,037	730 731	48,700 48,750	48,750 48,800	1,200 1,202	783 784	51,700 51,750	51,750 51,800	1,365 1,368	847 848
42,800	42,850	874	679	45,800	45,850	1,039	732	48,800	48,850	1,205	784	51,800	51,850	1,371	850
42,850	42,900	876	680 681	45,850	45,900	1,042	733	48,850	48,900	1,208	785	51,850	51,900	1,374	851
42,900 42,950	42,950 43,000	879 882	681 682	45,900 45,950	45,950 46,000	1,045 1,048	734 735	48,900 48,950	48,950 49,000	1,211 1,213	786 787	51,900 51,950	51,950 52,000	1,376 1,379	852 853

56 —

2021 NE	W JERSE				)										
If Line 41		And You		If Line 41		And You		If Line 41		And You		If Line 41	. <b>T</b> ! !	And You	
(New Jersey Income) Is -		Checke Status L	0	(New Jerse Income) Is -		Checke Status L	0	(New Jerse Income) Is		Checke Status L		(New Jersey Income) Is -		Checke Status L	0
At	But	1 or 3	2, 4,	At	— But	1 or 3	2, 4,	At	But	1 or 3	2, 4,	At	But	1 or 3	2, 4,
Least	Less	1015	or 5	Least	Less	1015	or 5	Least	Less	1013	2, 4, or 5	Least	Less	1013	or 5
	Than		I		Than		I		Than		I		Than		I
		Your Ta	x Is—			Your Ta	x Is—			Your Ta	x Is—			Your Ta	ıx Is—
	52,000		-		55,000				58,000				61,000	-	
52,000	52,050	1,382	855	55,000	55,050	1,548	928	58,000	58,050	1,713	1,002	61,000	61,050	1,879	1,075
52,050 52,100	52,100 52,150	1,385 1,387	856 857	55,050 55,100	55,100 55,150	1,550 1,553	929 931	58,050 58,100	58,100 58,150	1,716 1,719	1,003 1,004	61,050 61,100	61,100 61,150	1,882 1,885	1,076 1,078
52,150	52,200	1,390	858	55,150	55,200	1,556	932	58,150	58,200	1,722	1,004	61,150	61,200	1,887	1,070
52,200	52,250	1,393	860	55,200	55,250	1,559	933	58,200	58,250	1,724	1,007	61,200	61,250	1,890	1,080
52,200 52,250	52,250 52,300	1,395	861	55,200	55,250 55,300	1,561	933	58,200	58,250	1,724	1,007	61,250	61,300	1,890	1,080
52,300	52,350	1,398	862	55,300	55,350	1,564	935	58,300	58,350	1,730	1,009	61,300	61,350	1,896	1,082
52,350	52,400	1,401	863	55,350	55,400	1,567	937	58,350	58,400	1,733	1,010	61,350	61,400	1,898	1,084
52,400	52,450	1,404	864	55,400	55,450	1,570	938	58,400	58,450	1,735	1,011	61,400	61,450	1,901	1,085
52,450	52,500	1,407	866	55,450	55,500	1,572	939	58,450	58,500	1,738	1,013	61,450	61,500	1,904	1,086
52,500	52,550	1,410	867 868	55,500	55,550	1,575 1,578	940 942	58,500 58,550	58,550	1,741 1,744	1,014 1,015	61,500	61,550	1,907 1,910	1,087 1,089
52,550	52,600	1,412		55,550	55,600				58,600			61,550	61,600		1
52,600 52,650	52,650 52,700	1,415 1,418	869 871	55,600 55,650	55,650 55,700	1,581 1,584	943 944	58,600 58,650	58,650 58,700	1,747 1,749	1,016 1,018	61,600 61,650	61,650 61,700	1,912 1,915	1,090
52,650 52,700	52,700 52,750	1,410	872	55,650	55,700 55,750	1,586	944 945	58,700	58,700 58,750	1,749	1,018	61,700	61,750	1,915	1,091
52,750	52,800	1,423	873	55,750	55,800	1,589	946	58,750	58,800	1,755	1,020	61,750	61,800	1,921	1,093
52,800	52,850	1,426	874	55,800	55,850	1,592	948	58,800	58,850	1,758	1,021	61,800	61,850	1,923	1,095
52,850	52,900	1,429	875	55,850	55,900	1,595	949	58,850	58,900	1,760	1,022	61,850	61,900	1,926	1,096
52,900	52,950	1,432	877	55,900	55,950	1,597	950	58,900	58,950	1,763	1,024	61,900	61,950	1,929	1,097
52,950	53,000	1,434	878	55,950	56,000	1,600	951	58,950	59,000	1,766	1,025	61,950	62,000	1,932	1,098
F0 000	53,000	4 407	070	F0.000	56,000	4 000	050	F0.000	59,000	4 700	4.000	00.000	62,000	4.001	4 400
53,000 53,050	53,050 53,100	1,437 1,440	879 880	56,000 56,050	56,050 56,100	1,603 1,606	953 954	59,000 59,050	59,050 59,100	1,769	1,026 1,027	62,000 62,050	62,050 62,100	1,934 1,937	1,100
53,100	53,150	1,443	882	56,100	56,150	1,608	955	59,100	59,150	1,774	1,029	62,100	62,150	1,940	1,102
53,150	53,200	1,445	883	56,150	56,200	1,611	956	59,150	59,200	1,777	1,030	62,150	62,200	1,943	1,103
53,200	53,250	1,448	884	56,200	56,250	1,614	958	59,200	59,250	1,780	1,031	62,200	62,250	1,945	1,105
53,250	53,300	1,451	885	56,250	56,300	1,617	959	59,250	59,300	1,782	1,032	62,250	62,300	1,948	1,106
53,300 53,300	53,350	1,454	886	56,300	56,350	1,619	960	59,300 59,250	59,350	1,785	1,033	62,300	62,350 62,400	1,951	1,107
53,350	53,400	1,456	888	56,350	56,400	1,622	961	59,350	59,400	1,788	1,035	62,350	62,400	1,954	1,108
53,400	53,450	1,459	889	56,400	56,450	1,625	962	59,400	59,450	1,791	1,036	62,400	62,450	1,956	1,109
53,450 53,500	53,500 53,550	1,462 1,465	890 891	56,450 56,500	56,500 56,550	1,628 1,631	964 965	59,450 59,500	59,500 59,550	1,793 1,796	1,037 1,038	62,450 62,500	62,500 62,550	1,959 1,962	1,111
53,550	53,600	1,468	893	56,550	56,600	1,633	966	59,550	59,600	1,799	1,000	62,550	62,600	1,965	1,112
53,600	53,650	1,470	894	56,600	56,650	1,636	967	59,600	59,650	1,802	1,041	62,600	62,650	1,968	1,114
53,650	53,700	1,473	895	56,650	56,700	1,639	969	59,650	59,700	1,805	1,042	62,650	62,700	1,970	1,116
53,700	53,750	1,476	896	56,700	56,750	1,642	970	59,700	59,750	1,807	1,043	62,700	62,750	1,973	1,117
53,750	53,800	1,479	897	56,750	56,800	1,644	971	59,750	59,800	1,810	1,044	62,750	62,800	1,976	1,118
53,800	53,850	1,481	899	56,800	56,850	1,647	972	59,800	59,850	1,813	1,046	62,800	62,850	1,979	1,119
53,850 53,900	53,900 53,950	1,484 1,487	900 901	56,850 56,900	56,900 56,950	1,650 1,653	973 975	59,850 59,900	59,900 59,950	1,816 1,818	1,047 1,048	62,850 62,900	62,900 62,950	1,981 1,984	1,120
53,950 53,950	54,000	1,490	902	56,950	57,000	1,655	976	59,950	60,000	1,821	1,048	62,950	63,000	1,987	1,122
	54,000	-	•		57,000	•	•		60,000	-	•		63,000	-	•
54,000	54,050	1,492	904	57,000	57,050	1,658	977	60,000	60,050	1,824	1,051	63,000	63,050	1,990	1,124
54,050	54,100	1,495	905	57,050	57,100	1,661	978	60,050	60,100	1,827	1,052	63,050	63,100	1,992	1,125
54,100 54,150	54,150 54,200	1,498 1,501	906 907	57,100 57,150	57,150 57,200	1,664 1,666	980 981	60,100 60,150	60,150 60,200	1,829 1,832	1,053 1,054	63,100 63,150	63,150 63,200	1,995 1,998	1,127
										1					· ·
54,200 54,250	54,250 54,300	1,503 1,506	909 910	57,200 57,250	57,250 57,300	1,669 1,672	982 983	60,200 60,250	60,250 60,300	1,835 1,838	1,056 1,057	63,200 63,250	63,250 63,300	2,001 2,003	1,129 1,130
54,250 54,300	54,300 54,350	1,506	910	57,250	57,300 57,350	1,672	983	60,250	60,300 60,350	1,838	1,057	63,250	63,300 63,350	2,003	1,130
54,350	54,400	1,512	912	57,350	57,400	1,677	986	60,350	60,400	1,843	1,059	63,350	63,400	2,009	1,133
54,400	54,450	1,514	913	57,400	57,450	1,680	987	60,400	60,450	1,846	1,060	63,400	63,450	2,012	1,134
54,450	54,500	1,517	915	57,450	57,500	1,683	988	60,450	60,500	1,849	1,062	63,450	63,500	2,014	1,135
54,500	54,550	1,520	916	57,500	57,550	1,686	989	60,500	60,550	1,852	1,063	63,500	63,550	2,017	1,136
54,550	54,600	1,523	917	57,550	57,600	1,689	991	60,550	60,600	1,854	1,064	63,550	63,600	2,020	1,138
54,600	54,650	1,526	918	57,600	57,650	1,691	992	60,600	60,650	1,857	1,065	63,600	63,650 63,700	2,023	1,139
54,650 54,700	54,700 54,750	1,528 1,531	920 921	57,650 57,700	57,700 57,750	1,694 1,697	993 994	60,650 60,700	60,700 60,750	1,860 1,863	1,067 1,068	63,650 63,700	63,700 63,750	2,026 2,028	1,140 1,141
54,700 54,750	54,750 54,800	1,531	921	57,750	57,800	1,700	994 995	60,750	60,800	1,865	1,068	63,750	63,800	2,028	1,141
54,800	54,850	1,537	923	57,800	57,850	1,702	997	60,800	60,850	1,868	1,070	63,800	63,850	2,034	1,144
54,850 54,850	54,900	1,539	923	57,850	57,900	1,702	998	60,850	60,900	1,871	1,070	63,850	63,900	2,034	1,144
54,900	54,950	1,542	926	57,900	57,950	1,708	999	60,900	60,950	1,874	1,073	63,900	63,950	2,039	1,146
54,950	55,000	1,545	927	57,950	58,000	1,711	1,000	60,950	61,000	1,876	1,074	63,950	64,000	2,042	1,147

2021 NE	W JERSE		IABLE		<u>ין</u>										
If Line 41 (New Jerse Income) Is		And You Checkee Status L	d Filing	If Line 41 (New Jerse Income) Is		And You Checkee Status L	d Filing	If Line 41 (New Jerse Income) Is		And You Checkee Status L	d Filing	If Line 41 (New Jerse Income) Is -		And You Checkee Status L	d Filing
At Least	But Less	1 or 3	2, 4, or 5	At Least	But Less	1 or 3	2, 4, or 5	At Least	But Less	1 or 3	2, 4, or 5	At Least	But Less	1 or 3	2, 4, or 5
	Than	Your Ta	l		Than	Your Ta	I		Than	Your Ta			Than	Your Ta	l
	64,000		x is—		67,000		x is—		70,000		<u>x is</u> —		73,000		<u>x is</u>
64,000	64,050	2,045	1,149	67,000	67,050	2,211	1,222	70,000	70,050	2,376	1,296	73,000	73,050	2,542	1,401
64,050 64,100	64,100 64,150	2,048 2,050	1,150 1,151	67,050 67,100	67,100 67,150	2,213 2,216	1,223 1,225	70,050 70,100	70,100 70,150	2,379 2,382	1,298 1,299	73,050 73,100	73,100 73,150	2,545 2,548	1,403 1,404
64,150	64,200	2,053	1,152	67,150	67,200	2,219	1,226	70,150	70,200	2,385	1,301	73,150	73,200	2,550	1,406
64,200 64,250	64,250 64,300	2,056 2,059	1,154 1,155	67,200 67,250	67,250 67,300	2,222 2,224	1,227 1,228	70,200 70,250	70,250 70,300	2,387 2,390	1,303 1,305	73,200 73,250	73,250 73,300	2,553 2,556	1,408 1,410
64,300 64,350	64,350 64,400	2,061 2,064	1,156 1,157	67,300 67,350	67,350 67,400	2,227 2,230	1,229 1,231	70,300 70,350	70,350 70,400	2,393 2,396	1,306 1,308	73,300 73,350	73,350 73,400	2,559 2,561	1,411 1,413
64,400	64,450	2,067	1,158	67,400	67,450	2,233	1,232	70,400	70,450	2,398	1,310	73,400	73,450	2,564	1,415
64,450 64,500	64,500 64,550	2,070 2,073	1,160 1,161	67,450 67,500	67,500 67,550	2,235 2,238	1,233 1,234	70,450 70,500	70,500 70,550	2,401 2,404	1,312 1,313	73,450 73,500	73,500 73,550	2,567 2,570	1,417 1,418
64,550	64,600	2,075	1,162	67,550	67,600	2,241	1,236	70,550	70,600	2,407	1,315	73,550	73,600	2,573	1,420
64,600 64,650	64,650 64,700	2,078 2,081	1,163 1,165	67,600 67,650	67,650 67,700	2,244 2,247	1,237 1,238	70,600 70,650	70,650 70,700	2,410 2,412	1,317 1,319	73,600 73,650	73,650 73,700	2,575 2,578	1,422 1,424
64,700	64,750	2,084	1,166	67,700	67,750	2,249	1,239	70,700	70,750	2,415	1,320	73,700	73,750	2,581	1,425
64,750 64,800	64,800 64,850	2,086 2,089	1,167 1,168	67,750 67,800	67,800 67,850	2,252 2,255	1,240 1,242	70,750 70,800	70,800 70,850	2,418	1,322 1,324	73,750 73,800	73,800 73,850	2,584 2,586	1,427 1,429
64,850	64,900	2,092	1,169	67,850	67,900	2,258	1,243	70,850 70,900	70,900	2,423	1,326	73,850	73,900	2,589	1,431
64,900 64,950	64,950 65,000	2,095 2,097	1,171 1,172	67,900 67,950	67,950 68,000	2,260 2,263	1,244 1,245	70,900 70,950	70,950 71,000	2,426 2,429	1,327 1,329	73,900 73,950	73,950 74,000	2,592 2,595	1,432 1,434
	65,000	0.400	4 4 7 0		68,000	0.000	4 0 4 7	74 000	71,000	0.400	4 004	74 000	74,000	0.507	4 400
65,000 65,050	65,050 65,100	2,100 2,103	1,173 1,174	68,000 68,050	68,050 68,100	2,266 2,269	1,247 1,248	71,000 71,050	71,050 71,100	2,432 2,434	1,331 1,333	74,000 74,050	74,050 74,100	2,597 2,600	1,436 1,438
65,100 65,150	65,150 65,200	2,106 2,108	1,176 1,177	68,100 68,150	68,150 68,200	2,271 2,274	1,249 1,250	71,100 71,150	71,150 71,200	2,437 2,440	1,334 1,336	74,100 74,150	74,150 74,200	2,603 2,606	1,439 1,441
65,200	65,250	2,111	1,178	68,200	68,250	2,277	1,252	71,200	71,250	2,443	1,338	74,200	74,250	2,608	1,443
65,250 65,300	65,300 65,350	2,114 2,117	1,179 1,180	68,250 68,300	68,300 68,350	2,280 2,282	1,253 1,254	71,250 71,300	71,300 71,350	2,445 2,448	1,340 1,341	74,250 74,300	74,300 74,350	2,611 2,614	1,445 1,446
65,350	65,400	2,119	1,182	68,350	68,400	2,285	1,255	71,350	71,400	2,451	1,343	74,350	74,400	2,617	1,448
65,400 65,450	65,450 65,500	2,122 2,125	1,183 1,184	68,400 68,450	68,450 68,500	2,288 2,291	1,256 1,258	71,400 71,450	71,450 71,500	2,454 2,456	1,345 1,347	74,400 74,450	74,450 74,500	2,619 2,622	1,450 1,452
65,500 65,550	65,550 65,600	2,128 2,131	1,185 1,187	68,500 68,550	68,550 68,600	2,294 2,296	1,259 1,260	71,500 71,550	71,550 71,600	2,459 2,462	1,348 1,350	74,500 74,550	74,550 74,600	2,625 2,628	1,453 1,455
65,600	65,650	2,133	1,188	68,600	68,650	2,299	1,261	71,600	71,650	2,465	1,352	74,600	74,650	2,631	1,457
65,650 65,700	65,700 65,750	2,136 2,139	1,189 1,190	68,650 68,700	68,700 68,750	2,302 2,305	1,263 1,264	71,650 71,700	71,700 71,750	2,468 2,470	1,354 1,355	74,650 74,700	74,700 74,750	2,633 2,636	1,459 1,460
65,750	65,800	2,142	1,191	68,750	68,800	2,307	1,265	71,750	71,800	2,473	1,357	74,750	74,800	2,639	1,462
65,800 65,850	65,850 65,900	2,144 2,147	1,193 1,194	68,800 68,850	68,850 68,900	2,310 2,313	1,266 1,267	71,800 71,850	71,850 71,900	2,476 2,479	1,359 1,361	74,800 74,850	74,850 74,900	2,642 2,644	1,464 1,466
65,900 65,950	65,950 66,000	2,150 2,153	1,195 1,196	68,900 68,950	68,950 69,000	2,316 2,318	1,269 1,270	71,900 71,950	71,950 72,000	2,481 2,484	1,362 1,364	74,900 74,950	74,950 75,000	2,647 2,650	1,467 1,469
	66,000	,	,	,	69,000				72,000		,		75,000	,	,
66,000 66,050	66,050 66,100	2,155 2,158	1,198 1,199	69,000 69,050	69,050 69,100	2,321 2,324	1,271 1,272	72,000 72,050	72,050 72,100	2,487 2,490	1,366 1,368	75,000 75,050	75,050 75,100	2,653 2,656	1,471 1,473
66,100 66,150	66,150 66,200	2,161 2,164	1,200 1,201	69,100 69,150	69,150 69,200	2,327 2,329	1,274 1,275	72,100 72,150	72,150 72,200	2,492 2,495	1,369 1,371	75,100 75,150	75,150 75,200	2,659 2,662	1,474 1,476
66,200	66,250	2,166	1,203	69,200	69,250	2,332	1,276	72,200	72,250	2,498	1,373	75,200	75,250	2,666	1,478
66,250 66,300	66,300 66,350	2,169 2,172	1,204 1,205	69,250 69,300	69,300 69,350	2,335 2,338	1,277 1,278	72,250 72,300	72,300 72,350	2,501 2,503	1,375 1,376	75,250 75,300	75,300 75,350	2,669 2,672	1,480 1,481
66,350	66,400	2,172	1,206	69,350	69,400	2,340	1,280	72,350	72,400	2,506	1,378	75,350	75,400	2,675	1,483
66,400 66,450	66,450 66,500	2,177 2,180	1,207 1,209	69,400 69,450	69,450 69,500	2,343 2,346	1,281 1,282	72,400 72,450	72,450 72,500	2,509 2,512	1,380 1,382	75,400 75,450	75,450 75,500	2,678 2,682	1,485 1,487
66,500	66,550	2,183	1,210	69,500	69,550	2,349	1,283	72,500	72,550	2,515	1,383	75,500	75,550	2,685	1,488
66,550 66,600	66,600 66,650	2,186 2,189	1,211 1,212	69,550 69,600	69,600 69,650	2,352 2,354	1,285 1,286	72,550 72,600	72,600 72,650	2,517 2,520	1,385 1,387	75,550 75,600	75,600 75,650	2,688 2,691	1,490 1,492
66,650	66,700	2,191	1,214	69,650	69,700	2,357	1,287	72,650	72,700	2,523	1,389	75,650	75,700	2,694	1,494
66,700 66,750	66,750 66,800	2,194 2,197	1,215 1,216	69,700 69,750	69,750 69,800	2,360 2,363	1,288 1,289	72,700 72,750	72,750 72,800	2,526 2,528	1,390 1,392	75,700 75,750	75,750 75,800	2,697 2,701	1,495 1,497
66,800	66,850	2,200	1,217	69,800	69,850	2,365	1,291	72,800	72,850	2,531	1,394	75,800	75,850	2,704	1,499
66,850 66,900	66,900 66,950	2,202 2,205	1,218 1,220	69,850 69,900	69,900 69,950	2,368 2,371	1,292 1,293	72,850 72,900	72,900 72,950	2,534 2,537	1,396 1,397	75,850 75,900	75,900 75,950	2,707 2,710	1,501 1,502
66,950	67,000	2,208	1,221	69,950	70,000	2,374	1,294	72,950	73,000	2,539	1,399	75,950	76,000	2,713	1,504

58 —

### 2021 NEW JERSEY TAX TABLE (NJ-1040)

2021 NE	W JERSE		IABLE		<u>))</u>										
If Line 41 (New Jerse Income) Is -		And You Checke Status L	d Filing	If Line 41 (New Jerse Income) Is		And You Checked Status L	d Filing	If Line 41 (New Jerse Income) Is		And You Checke Status L	d Filing	If Line 41 (New Jerse Income) Is		And You Checke Status I	d Filing
At	But	1 or 3	2, 4,	At	But	1 or 3	2, 4,	At	But	1 or 3	2, 4,	At	But	1 or 3	2, 4,
Least	Less Than		or 5	Least	Less Than		or 5	Least	Less Than		or 5	Least	Less Than		or 5
	man	Your Ta	ix Is—		man	Your Ta	x Is—		man	Your Ta	ix Is—		man	Your Ta	ix Is—
	76,000				79,000				82,000				85,000		
76,000	76,050	2,717	1,506	79,000	79,050	2,908	1,611	82,000	82,050	3,099	1,757	85,000	85,050	3,290	1,923
76,050 76,100	76,100 76,150	2,720 2,723	1,508 1,509	79,050 79,100	79,100 79,150	2,911 2,914	1,613 1,614	82,050 82,100	82,100 82,150	3,102 3,105	1,760 1,762	85,050 85,100	85,100 85,150	3,293 3,296	1,925 1,928
76,150	76,200	2,726	1,511	79,150	79,200	2,917	1,616	82,150	82,200	3,108	1,765	85,150	85,200	3,299	1,931
76,200	76,250	2,729	1,513	79,200	79,250	2,920	1,618	82,200	82,250	3,111	1,768	85,200	85,250	3,303	1,934
76,250	76,300	2,732	1,515	79,250	79,300	2,924	1,620	82,250	82,300	3,115	1,771	85,250	85,300	3,306	1,936
76,300 76,350	76,350 76,400	2,736 2,739	1,516 1,518	79,300 79,350	79,350 79,400	2,927 2,930	1,621 1,623	82,300 82,350	82,350 82,400	3,118 3,121	1,773 1,776	85,300 85,350	85,350 85,400	3,309 3,312	1,939 1,942
76,400	76,450	2,742	1,520	79,400	79,450	2,933	1,625	82,400	82,450	3,124	1,779	85,400	85,450	3,315	1,945
76,450	76,500	2,745	1,522	79,450	79,500	2,936	1,627	82,450	82,500	3,127	1,782	85,450	85,500	3,319	1,947
76,500	76,550	2,748	1,523	79,500	79,550	2,939 2,943	1,628 1,630	82,500	82,550	3,131 3,134	1,785 1,787	85,500	85,550	3,322	1,950 1,953
76,550	76,600	2,752	1,525	79,550	79,600			82,550	82,600	1 ·		85,550	85,600	3,325	
76,600 76,650	76,650 76,700	2,755 2,758	1,527 1,529	79,600 79,650	79,650 79,700	2,946 2,949	1,632 1,634	82,600 82,650	82,650 82,700	3,137 3,140	1,790 1,793	85,600 85,650	85,650 85,700	3,328 3,331	1,956 1,959
76,700	76,750	2,761	1,530	79,700	79,750	2,952	1,635	82,700	82,750	3,143	1,796	85,700	85,750	3,334	1,961
76,750	76,800	2,764	1,532	79,750	79,800	2,955	1,637	82,750	82,800	3,147	1,798	85,750	85,800	3,338	1,964
76,800 76,850	76,850 76,900	2,768 2,771	1,534 1,536	79,800 79,850	79,850 79,900	2,959 2,962	1,639 1,641	82,800 82,850	82,850 82,900	3,150 3,153	1,801 1,804	85,800 85,850	85,850 85,900	3,341 3,344	1,967 1,970
76,900	76,950	2,774	1,537	79,900	79,950	2,962	1,642	82,900	82,950	3,156	1,804	85,900	85,950	3,344	1,970
76,950	77,000	2,777	1,539	79,950	80,000	2,968	1,644	82,950	83,000	3,159	1,809	85,950	86,000	3,350	1,975
	77,000				80,000				83,000				86,000		
77,000 77,050	77,050 77,100	2,780 2,783	1,541 1,543	80,000 80,050	80,050 80,100	2,971 2,975	1,646 1,649	83,000 83,050	83,050 83,100	3,162 3,166	1,812 1,815	86,000 86,050	86,050 86,100	3,354 3,357	1,978 1,981
77,100	77,150	2,787	1,544	80,100	80,150	2,978	1,652	83,100	83,150	3,169	1,818	86,100	86,150	3,360	1,983
77,150	77,200	2,790	1,546	80,150	80,200	2,981	1,655	83,150	83,200	3,172	1,820	86,150	86,200	3,363	1,986
77,200	77,250	2,793	1,548	80,200	80,250	2,984	1,657	83,200	83,250	3,175	1,823	86,200	86,250	3,366	1,989
77,250 77,300	77,300 77,350	2,796 2,799	1,550 1,551	80,250 80,300	80,300 80,350	2,987 2,990	1,660 1,663	83,250 83,300	83,300 83,350	3,178 3,182	1,826 1,829	86,250 86,300	86,300 86,350	3,369 3,373	1,992 1,994
77,350	77,400	2,803	1,553	80,350	80,400	2,994	1,666	83,350	83,400	3,185	1,831	86,350	86,400	3,376	1,997
77,400	77,450	2,806	1,555	80,400	80,450	2,997	1,668	83,400	83,450	3,188	1,834	86,400	86,450	3,379	2,000
77,450 77,500	77,500 77,550	2,809 2,812	1,557 1,558	80,450 80,500	80,500 80,550	3,000 3,003	1,671 1,674	83,450 83,500	83,500 83,550	3,191 3,194	1,837 1,840	86,450 86,500	86,500 86,550	3,382 3,385	2,003 2,006
77,550	77,600	2,812	1,560	80,550	80,600	3,005	1,677	83,550	83,600	3,194	1,843	86,550	86,600	3,389	2,000
77,600	77,650	2,818	1,562	80,600	80,650	3,010	1,680	83,600	83,650	3,201	1,845	86,600	86,650	3,392	2,011
77,650	77,700	2,822	1,564	80,650	80,700	3,013	1,682	83,650	83,700	3,204	1,848	86,650	86,700	3,395	2,014
77,700 77,750	77,750 77,800	2,825 2,828	1,565 1,567	80,700 80,750	80,750 80,800	3,016 3,019	1,685 1,688	83,700 83,750	83,750 83,800	3,207 3,210	1,851 1,854	86,700 86,750	86,750 86,800	3,398 3,401	2,017 2,019
77,800	77,850	2,831	1,569	80,800	80,850	3,022	1,691	83,800	83,850	3,213	1,856	86,800	86,850	3,405	2,022
77,850	77,900	2,834	1,571	80,850	80,900	3,025	1,693	83,850	83,900	3,217	1,859	86,850	86,900	3,408	2,025
77,900 77,950	77,950 78,000	2,838 2,841	1,572 1,574	80,900 80,950	80,950 81,000	3,029 3,032	1,696 1,699	83,900 83,950	83,950 84,000	3,220 3,223	1,862 1,865	86,900 86,950	86,950 87,000	3,411 3,414	2,028 2,030
,000	78,000	_,,,,,,,,,,,,,,,,,,,,,,,,,,,,,,,,,,,,,,	1 ., , , , , , , , , , , , , , , , , , ,		81,000	1 3,002	.,		84,000	1 -,0	.,000		87,000	1,,,,,,,	,000
78,000	78,050	2,844	1,576	81,000	81,050	3,035	1,702	84,000	84,050	3,226	1,867	87,000	87,050	3,417	2,033
78,050 78,100	78,100 78,150	2,847	1,578	81,050 81,100	81,100 81,150	3,038	1,704	84,050 84,100	84,100 84,150	3,229	1,870	87,050 87,100	87,100 87,150	3,420	2,036
78,100 78,150	78,150 78,200	2,850 2,853	1,579 1,581	81,100 81,150	81,150 81,200	3,041 3,045	1,707 1,710	84,100 84,150	84,150 84,200	3,233 3,236	1,873 1,876	87,100 87,150	87,150 87,200	3,424 3,427	2,039 2,041
78,200	78,250	2,857	1,583	81,200	81,250	3,048	1,713	84,200	84,250	3,239	1,878	87,200	87,250	3,430	2,044
78,250	78,300	2,860	1,585	81,250	81,300	3,051	1,715	84,250	84,300	3,242	1,881	87,250	87,300	3,433	2,047
78,300 78,350	78,350 78,400	2,863 2,866	1,586 1,588	81,300 81,350	81,350 81,400	3,054 3,057	1,718 1,721	84,300 84,350	84,350 84,400	3,245 3,248	1,884 1,887	87,300 87,350	87,350 87,400	3,436 3,440	2,050 2,052
		2,800	1,590	81,400	81,400	3,061	1,721	84,400	84,450	3,252	1,889	87,400		3,443	2,052
78,400 78,450	78,450 78,500	2,869 2,873	1,590	81,400 81,450	81,450 81,500	3,061	1,724	84,400 84,450	84,450 84,500	3,252	1,889	87,400 87,450	87,450 87,500	3,443 3,446	2,055
78,500	78,550	2,876	1,593	81,500	81,550	3,067	1,729	84,500	84,550	3,258	1,895	87,500	87,550	3,449	2,061
78,550	78,600	2,879	1,595	81,550	81,600	3,070	1,732	84,550	84,600	3,261	1,898	87,550	87,600	3,452	2,064
78,600 78,650	78,650 78,700	2,882 2,885	1,597 1,599	81,600 81,650	81,650 81,700	3,073 3,076	1,735 1,738	84,600 84,650	84,650 84,700	3,264 3,268	1,901 1,903	87,600 87,650	87,650 87,700	3,455 3,459	2,066 2,069
78,700	78,750	2,889	1,600	81,700	81,750	3,080	1,740	84,700	84,750	3,200	1,905	87,700	87,750	3,462	2,009
78,750	78,800	2,892	1,602	81,750	81,800	3,083	1,743	84,750	84,800	3,274	1,909	87,750	87,800	3,465	2,075
78,800	78,850	2,895	1,604	81,800	81,850	3,086	1,746	84,800	84,850	3,277	1,912	87,800	87,850	3,468	2,077
78,850 78,900	78,900 78,950	2,898 2,901	1,606	81,850 81,900	81,900 81,950	3,089 3,092	1,749 1,751	84,850 84,900	84,900 84,950	3,280 3,283	1,914 1,917	87,850 87,900	87,900 87,950	3,471 3,475	2,080 2,083
78,950	79,000	2,904	1,609	81,950	82,000	3,096	1,754	84,950	85,000	3,287	1,920	87,950	88,000	3,478	2,086
_															

2021 NE	W JERSE				)	<b>I A B B B B B B B B B B</b>				1					
If Line 41 (New Jerse	v Tavablo	And You Checke		If Line 41 (New Jerse	v Tavablo	And You Checked		If Line 41 (New Jerse	w Tavahlo	And You Checke		If Line 41 (New Jerse	v Tavablo	And You Checke	
(New Jerse Income) Is -		Status L	0	Income) Is		Status L	0	Income) Is		Status L	0	Income) Is -		Status L	
At	But	1 or 3	2, 4,	At	But	1 or 3	2, 4,	At	But	1 or 3	2, 4,	At	But	1 or 3	2, 4,
Least	Less		or 5	Least	Less		or 5	Least	Less		or 5	Least	Less		or 5
	Than	Your Ta	l v Is		Than	Your Ta	l vls		Than	Your Ta	l v ls		Than	Your Ta	l v ls
	88,000		15—		91,000		x 15—		94,000		x 15—		97,000		x 15—
88,000	88,050	3,481	2,088	91,000	91,000	3,672	2,254	94,000	94,000	3,863	2,420	97,000	97,000	4,054	2,586
88,050	88,100	3,484	2,000	91,050	91,100	3,675	2,257	94,050	94,100	3,866	2,423	97,050	97,100	4,057	2,588
88,100	88,150	3,487	2,094	91,100	91,150	3,678	2,260	94,100	94,150	3,870	2,425	97,100	97,150	4,061	2,591
88,150	88,200	3,490	2,097	91,150	91,200	3,682	2,262	94,150	94,200	3,873	2,428	97,150	97,200	4,064	2,594
88,200	88,250	3,494	2,099	91,200	91,250	3,685	2,265	94,200	94,250	3,876	2,431	97,200	97,250	4,067	2,597
88,250 88,300	88,300 88,350	3,497 3,500	2,102	91,250 91,300	91,300 91,350	3,688 3,691	2,268 2,271	94,250 94,300	94,300 94,350	3,879 3,882	2,434 2,436	97,250 97,300	97,300 97,350	4,070 4,073	2,599 2,602
88,350	88,400	3,503	2,108	91,350	91,400	3,694	2,273	94,350	94,400	3,885	2,439	97,350	97,400	4,077	2,605
88,400	88,450	3,506	2,110	91,400	91,450	3,698	2,276	94,400	94,450	3,889	2,442	97,400	97,450	4,080	2,608
88,450	88,500	3,510	2,113	91,450	91,500	3,701	2,279	94,450	94,500	3,892	2,445	97,450	97,500	4,083	2,610
88,500	88,550	3,513	2,116	91,500	91,550	3,704	2,282	94,500	94,550	3,895	2,448	97,500	97,550	4,086	2,613
88,550	88,600	3,516	2,119	91,550	91,600	3,707	2,285	94,550	94,600	3,898	2,450	97,550	97,600	4,089	2,616
88,600 88,650	88,650 88,700	3,519 3,522	2,122 2,124	91,600 91,650	91,650 91,700	3,710 3,713	2,287 2,290	94,600 94,650	94,650 94,700	3,901 3,905	2,453 2,456	97,600 97,650	97,650 97,700	4,092 4,096	2,619 2,622
88,700	88,750	3,522	2,124	91,850	91,700	3,713	2,290	94,650 94,700	94,700 94,750	3,905	2,450	97,850	97,700 97,750	4,098	2,622
88,750	88,800	3,529	2,130	91,750	91,800	3,720	2,296	94,750	94,800	3,911	2,461	97,750	97,800	4,102	2,627
88,800	88,850	3,532	2,133	91,800	91,850	3,723	2,298	94,800	94,850	3,914	2,464	97,800	97,850	4,105	2,630
88,850	88,900	3,535	2,135	91,850	91,900	3,726	2,301	94,850	94,900	3,917	2,467	97,850	97,900	4,108	2,633
88,900 88,950	88,950 89,000	3,538 3,541	2,138 2,141	91,900 91,950	91,950 92,000	3,729 3,733	2,304 2,307	94,900 94,950	94,950 95,000	3,920 3,924	2,470 2,472	97,900 97,950	97,950 98,000	4,112 4,115	2,635 2,638
	89,000	0,011	,		92,000	0,100	2,001	0.,000	95,000	0,021	_,		98,000	1,110	2,000
89,000	89,050	3,545	2,144	92,000	92,050	3,736	2,309	95,000	95,050	3,927	2,475	98,000	98,050	4,118	2,641
89,050	89,100	3,548	2,146	92,050	92,100	3,739	2,312	95,050	95,100	3,930	2,478	98,050	98,100	4,121	2,644
89,100 89,150	89,150 89,200	3,551 3,554	2,149 2,152	92,100 92,150	92,150 92,200	3,742 3,745	2,315 2,318	95,100 95,150	95,150 95,200	3,933 3,936	2,481 2,483	98,100 98,150	98,150 98,200	4,124 4,127	2,646 2,649
	-									1 ·		· ·			1 ·
89,200 89,250	89,250 89,300	3,557 3,561	2,155 2,157	92,200 92,250	92,250 92,300	3,748 3,752	2,320 2,323	95,200 95,250	95,250 95,300	3,940 3,943	2,486 2,489	98,200 98,250	98,250 98,300	4,131 4,134	2,652 2,655
89,300	89,350	3,564	2,160	92,300	92,350	3,755	2,326	95,300	95,350	3,946	2,492	98,300	98,350	4,137	2,657
89,350	89,400	3,567	2,163	92,350	92,400	3,758	2,329	95,350	95,400	3,949	2,494	98,350	98,400	4,140	2,660
89,400	89,450	3,570	2,166	92,400	92,450	3,761	2,331	95,400	95,450	3,952	2,497	98,400	98,450	4,143	2,663
89,450 89,500	89,500 89,550	3,573 3,576	2,168	92,450 92,500	92,500 92,550	3,764 3,768	2,334 2,337	95,450 95,500	95,500 95,550	3,956 3,959	2,500 2,503	98,450 98,500	98,500 98,550	4,147 4,150	2,666 2,669
89,550	89,600	3,580	2,174	92,550	92,600	3,771	2,340	95,550	95,600	3,962	2,505	98,550	98,600	4,153	2,603
89,600	89,650	3,583	2,177	92,600	92,650	3,774	2,343	95,600	95,650	3,965	2,508	98,600	98,650	4,156	2,674
89,650	89,700	3,586	2,180	92,650	92,700	3,777	2,345	95,650	95,700	3,968	2,511	98,650	98,700	4,159	2,677
89,700	89,750	3,589	2,182	92,700 92,750	92,750	3,780 3,784	2,348	95,700	95,750	3,971	2,514 2,517	98,700	98,750 98,800	4,163 4,166	2,680 2,682
89,750	89,800	3,592			92,800		2,351	95,750	95,800	3,975		98,750	-		1 ·
89,800 89,850	89,850 89,900	3,596 3,599	2,188 2,191	92,800 92,850	92,850 92,900	3,787 3,790	2,354 2,356	95,800 95,850	95,850 95,900	3,978 3,981	2,519 2,522	98,800 98,850	98,850 98,900	4,169 4,172	2,685 2,688
89,900	89,950	3,602	2,193	92,900	92,950	3,793	2,359	95,900	95,950	3,984	2,525	98,900	98,950	4,175	2,691
89,950	90,000	3,605	2,196	92,950	93,000	3,796	2,362	95,950	96,000	3,987	2,528	98,950	99,000	4,178	2,693
00.000	90,000	0.000	0.400	00.000	93,000	0.700	0.005	00.000	96,000		0.500	00.000	99,000	4.400	0.000
90,000 90,050	90,050 90,100	3,608 3,612	2,199 2,202	93,000 93,050	93,050 93,100	3,799 3,803	2,365 2,367	96,000 96,050	96,050 96,100	3,991 3,994	2,530 2,533	99,000 99,050	99,050 99,100	4,182 4,185	2,696 2,699
90,100	90,150	3,615	2,204	93,100	93,150	3,806	2,370	96,100	96,150	3,997	2,536	99,100	99,150	4,188	2,702
90,150	90,200	3,618	2,207	93,150	93,200	3,809	2,373	96,150	96,200	4,000	2,539	99,150	99,200	4,191	2,704
90,200	90,250	3,621	2,210	93,200	93,250	3,812	2,376	96,200	96,250	4,003	2,541	99,200	99,250	4,194	2,707
90,250 90,300	90,300 90,350	3,624 3,627	2,213 2,215	93,250 93,300	93,300 93,350	3,815 3,819	2,378 2,381	96,250 96,300	96,300 96,350	4,006 4,010	2,544 2,547	99,250 99,300	99,300 99,350	4,198 4,201	2,710 2,713
90,300 90,350	90,350 90,400	3,627	2,215	93,300 93,350	93,350 93,400	3,819	2,381	96,300 96,350	96,350 96,400	4,010	2,547 2,550	99,300 99,350	99,350 99,400	4,201	2,713
90,400	90,450	3,634	2,221	93,400	93,450	3,825	2,387	96,400	96,450	4,016	2,552	99,400	99,450	4,207	2,718
90,450	90,500	3,637	2,224	93,450	93,500	3,828	2,389	96,450	96,500	4,019	2,555	99,450	99,500	4,210	2,721
90,500	90,550	3,640	2,227	93,500	93,550	3,831	2,392	96,500	96,550	4,022	2,558	99,500	99,550	4,213	2,724
90,550	90,600	3,643	2,229	93,550	93,600	3,834	2,395	96,550	96,600	4,026	2,561	99,550	99,600	4,217	2,727
90,600	90,650	3,647	2,232	93,600	93,650	3,838	2,398	96,600	96,650 96,700	4,029	2,564	99,600	99,650 99,700	4,220	2,729
90,650 90,700	90,700 90,750	3,650 3,653	2,235 2,238	93,650 93,700	93,700 93,750	3,841 3,844	2,401 2,403	96,650 96,700	96,700 96,750	4,032 4,035	2,566 2,569	99,650 99,700	99,700 99,750	4,223 4,226	2,732 2,735
90,750	90,800	3,656	2,240	93,750	93,800	3,847	2,406	96,750	96,800	4,038	2,572	99,750	99,800	4,229	2,738
90,800	90,850	3,659	2,243	93,800	93,850	3,850	2,409	96,800	96,850	4,042	2,575	99,800	99,850	4,233	2,740
90,850	90,900	3,662	2,246	93,850	93,900	3,854	2,412	96,850	96,900	4,045	2,577	99,850	99,900	4,236	2,743
90,900 90,950	90,950 91,000	3,666 3,669	2,249 2,251	93,900 93,950	93,950 94,000	3,857 3,860	2,414 2,417	96,900 96,950	96,950 97,000	4,048 4,051	2,580 2,583	99,900 99,950	99,950 100,000	4,239 4,242	2,746 2,749
30,330	31,000	0,009	2,201	33,330	34,000	0,000	2,+17	30,950	37,000	1,001	2,000	33,350	100,000	7,242	2,143

60 —

## New Jersey Tax Rate Schedules 2021

ILING STAT	U	I partner filir	ng separate return	Tabl	e A
	ivitatilea, e e	STEP 1	STEP 2	STEP 3	
f Taxable Inco	me (Line 41) is:	Enter Line 41	Multiply Line 41 by:	Subtract	Your Tax
Over	But not over				
\$ 0	\$ 20,000		× .014 =	- \$ 0 =	
\$ 20,000	\$ 35,000		× .0175 =	- \$ 70.00	=
\$ 35,000	\$ 40,000		× .035 =	- \$ 682.50	=
\$ 40,000	\$ 75,000		× .05525 =	- \$ 1,492.50	=
\$ 75,000	\$ 500,000		× .0637 =	- \$ 2,126.25	=
\$ 500,000	\$1,000,000		× .0897 =	- \$ 15,126.25	=
¢1 000 000	and over		× .1075 =	- \$ 32,926.25	=
\$1,000,000	US: Married/CU Head of hou	usehold	ng joint return	Tabl	e B
	US: Married/CU Head of hou	usehold widow(er)/su	rviving CU partner		e B
ILING STAT	US: Married/CU Head of hou	usehold		Tabl STEP 3 Subtract	e B Your Tax
ILING STAT	US: Married/CU Head of hou Qualifying	usehold widow(er)/su STEP 1 Enter	The second secon	STEP 3	
ILING STAT	US: Married/CU Head of hou Qualifying me (Line 41) is: But not over \$ 20,000	usehold widow(er)/su STEP 1 Enter	Tryiving CU partner STEP 2 Multiply Line 41 by: × .014 =	<b>STEP 3 Subtract</b> \$ 0	Your Tax
Taxable Inco Over \$ 0 \$ 20,000	US: Married/CU Head of hou Qualifying me (Line 41) is: But not over \$ 20,000 \$ 50,000	usehold widow(er)/su STEP 1 Enter	arviving CU partner         STEP 2         Multiply         Line 41 by:         × .014       =         × .0175       =	<b>STEP 3</b> <b>Subtract</b> 	Your Tax
<b>Taxable Inco</b> <b>Over</b> \$ 0 \$ 20,000 \$ 50,000	US: Married/CU Head of hou Qualifying v me (Line 41) is: But not over \$ 20,000 \$ 50,000 \$ 70,000	usehold widow(er)/su STEP 1 Enter	arviving CU partnerSTEP 2Multiply Line 41 by: $\times .014 = $ $\times .0175 = $ $\times .0245 = $	STEP 3 Subtract 	Your Tax
ILING STAT Taxable Inco Over \$ 0 \$ 20,000 \$ 50,000 \$ 70,000	US: Married/CU Head of hou Qualifying me (Line 41) is: But not over \$ 20,000 \$ 50,000 \$ 70,000 \$ 80,000	usehold widow(er)/su STEP 1 Enter	Answir       STEP 2         Multiply       Line 41 by:	STEP 3           Subtract	Your Tax = = =
<b>Taxable Inco</b> <b>Over</b> \$ 0 \$ 20,000 \$ 50,000 \$ 70,000 \$ 80,000	US: Married/CU Head of hou Qualifying v me (Line 41) is: But not over \$ 20,000 \$ 50,000 \$ 50,000 \$ 70,000 \$ 80,000 \$ 150,000	usehold widow(er)/su STEP 1 Enter	arriviving CU partner         STEP 2         Multiply         Line 41 by: $\times .014 = $	STEP 3           Subtract           - \$ 0           - \$ 70.00           - \$ 420.00           - \$ 1,154.50           - \$ 2,775.00	Your Tax = = = =
ILING STAT F Taxable Inco Over \$ 0 \$ 20,000 \$ 50,000 \$ 50,000 \$ 70,000 \$ 80,000 \$ 150,000	US: Married/CU Head of hou Qualifying v me (Line 41) is: But not over \$ 20,000 \$ 50,000 \$ 50,000 \$ 70,000 \$ 80,000 \$ 150,000 \$ 500,000	usehold widow(er)/su STEP 1 Enter	x       .014       = $\times$ .014       = $\times$ .0175       = $\times$ .0245       = $\times$ .035       = $\times$ .05525       = $\times$ .0637       =	Subtract           - \$ 0           - \$ 70.00           - \$ 420.00           - \$ 1,154.50           - \$ 2,775.00           - \$ 4,042.50	Your Tax = = = =
ILING STAT Taxable Inco Over \$ 0 \$ 20,000 \$ 50,000 \$ 70,000 \$ 80,000	US: Married/CU Head of hou Qualifying v me (Line 41) is: But not over \$ 20,000 \$ 50,000 \$ 50,000 \$ 70,000 \$ 80,000 \$ 150,000	usehold widow(er)/su STEP 1 Enter	arriviving CU partner         STEP 2         Multiply         Line 41 by: $\times .014 = $	Subtract           - \$ 0           - \$ 70.00           - \$ 420.00           - \$ 1,154.50           - \$ 2,775.00           - \$ 17,042.50	Your Tax = = = =



### When You Need Information...

### by phone...

### Call our Automated Tax Information System

**1 (800)323-4400** – (within NJ, NY, PA, DE, and MD) **or** (609) 826-4400. Touch-tone phones only.

- Listen to recorded tax information on many topics.
- Order certain forms and publications through our message system.
- Get information on 2021 refunds from ARIS, our Automated Refund Inquiry System, 7 days a week (hours may vary).

### **Contact our Customer Service Center**

(609) 292-6400 – Speak directly to a representative for tax information and assistance. See website for hours of operation.

### **Deaf, Hard of Hearing, Deaf-Blind, Speech Disability** Visit *njrelay.com* or call 711.

### online...

### Visit the New Jersey Division of Taxation Website

Many State tax forms and publications are available on our website at:

### nj.gov/taxation

You can also reach us by email with general State tax questions at: nj.taxation@treas.nj.gov

Do not include confidential information such as Social Security or federal tax identification numbers, liability or payment amounts, dates of birth, or bank account numbers in your email.

Subscribe to *NJ Tax E-News*, the Division of Taxation's online information service, at:

nj.gov/treasury/taxation/listservice.shtml

### in person...

### Visit a Regional Information Center

Regional Information Centers provide individual assistance at various locations throughout the State. Call the Automated Tax Information System or visit our website for the address of the center nearest you.

### To Get Forms...

- Call New Jersey's Forms Request System at 1 (800) 323-4400 (within NJ, NY, PA, DE, and MD) or (609) 826-4400. Touch-tone phones only
- Visit our website at:
   nj.gov/treasury/taxation/prntgit.shtml
- Write to: NJ Division of Taxation Taxpayer Forms Services PO Box 269 Trenton, NJ 08695-0269

### Who Can Help...

Trained volunteers in the VITA (Volunteer Income Tax Assistance) and TCE (Tax Counseling for the Elderly) programs are available to help prepare both federal and State returns at locations throughout New Jersey. For the location nearest you, contact the Division's Customer Service Center at (609) 292-6400 or the Internal Revenue Service.

### New Jersey Earned Income Tax Credit...

### Call the Customer Service Center

(609) 292-6400 - See website for hours of operation.

### NJ TaxTalk

TaxTalk provides recorded information on many New Jersey tax topics and is available 24 hours a day, 7 days a week. Select the 3-digit number of the topic you want to hear. Then, from a touch-tone phone, call 1 (800) 323-4400 (within NJ, NY, PA, DE, and MD) or (609) 826-4400. Have paper and pencil available to take notes. Additional topics may become available after the printing of this booklet.

## NJ INCOME TAX INFORMATION FOR INDIVIDUALS

### Filing Your New Jersey Return

- 100 Who Must File
- 101 Military Personnel Resident Defined & Income Tax Filing Requirements
- 102 Military Personnel Nonresident Defined & Income Tax Filing Requirements
- 103 How and When to File an Extension
- 104 Military Extensions
- 105 How and When to Amend
- 106 Penalties, Interest & Collection Fees
- 108 Who is Required to Make Estimated Tax Payments
- 110 Interest on Underpayment of Estimated Tax Payments

### TaxTalk – Topic Codes

- 112 Pennsylvania Residents Working in New Jersey/New Jersey Residents Working in Pennsylvania
- 114 Nonresidents
- 115 Nonresidents: Estimated Tax on Income From the Sale or Transfer of New Jersey Real Estate
- 116 Mailing Your Return With Refunds or No Tax Due
- 118 Mailing Your Return With Payments Due
- 119 Mailing Your Property Tax Credit Applications Only (Without NJ-1040 Tax Returns)
- 120 How to Pay

### **Completing Your New Jersey Return**

- 121 Social Security Number
- 122 Filing Status

- 123 Civil Union Partners
- 124 Part-Year Residents
- 128 Deceased Taxpayers
- 130 Personal Exemptions
- 131 Domestic Partnership Exemption
- 132 Dependent Exemptions
- 133 Dependents Attending Colleges Exemptions
- 134 New Jersey Earned Income Tax Credit
- 135 Property Tax Deduction or Credit
- 136 Deductions
- 138 Reporting Wages
- 140 Nontaxable Income
- 142 Reporting Capital Gain Income
- 143 Reporting a Gain From the Sale of a Principal Residence (Main Home)

- 144 Reporting Net Profits From Your Business
- 145 Reporting Distributive Share of Partnership Income
- 146 Reporting Net Pro Rata Share of S Corporation Income
- 147 Use Tax Due on Out-of-State Purchases
- 148 Withholdings and Payments
- 150 Claiming Credit for Income or Wage Tax Paid to Another Jurisdiction
- 152 Claiming Excess Unemployment and Disability

### Pension and IRA Information

- 154 Pension Income
- 156 Pension Exclusion
- 157 Employer Post-Retirement Contributions to Section 403(b) Plan
- 158 IRA Distributions
- 160 Establishing Your Roth IRA
- 162 Qualified Distributions From a Roth IRA
- 164 Nonqualified Distributions From a Roth IRA

### NJ PROPERTY TAX RELIEF PROGRAMS

### **Homestead Benefit**

- 228 General Information on the Homestead Benefit for Homeowners
- 231 Homestead Benefit Amounts for Homeowners
- 233 How to Check the Status of Your Homestead Benefit

### Senior Freeze/Property Tax Reimbursement

- 216 General Information on the Senior Freeze/Property Tax Reimbursement
- 218 Eligibility Requirements
- 220 How to Apply for a Senior Freeze/ Property Tax Reimbursement

### **Property Tax Deduction or Credit**

224 General Information on the Property Tax Deduction or Credit

### PAPERLESS FILING PROGRAMS

### Online Income Tax Filing and Federal/ State E-File

300 Online Income Tax Filing and Federal/State E-File

### NJ TAX AND FEE INFORMATION FOR BUSINESSES

### **Business Registration**

- 400 Starting a Business in NJ
- 401 How to File Taxes and Fees by Phone or Online
- 402 Small Business Workshops
- 404 Electing S Corporation Status
- 410 Ending Your Tax Registration in New Jersey

## Income Tax Withholding Information for Businesses

- 412 Reporting and Remitting NJ Income Tax Withheld
- 414 Reconciling Tax Withheld With Form NJ-W-3
- 416 Employee's Withholding Allowance Certificates, Forms W-4 and NJ-W-4
- 420 Withholding New Jersey Income Taxes
- 421 Withholding New Jersey Income Taxes for Contractor Services
- 422 Penalties, Interest & Collection Fees

### Sales and Use Tax Information for

- Businesses
- 424 Collecting Sales Tax
- 426 Use Tax
- 428 Annual Use Tax
- 429 New Jersey Sales and Use Tax EZ File Systems for Filing Forms ST-50/ST-51
- 430 Filing Forms ST-50/ST-51
- 432 Pay Your Taxes Electronically
- 434 Penalties, Interest & Collection Fees
- 442 Urban Enterprise Zone

## Lease and Rental Information for Businesses

- 444 Lease and Rental Transactions
- 448 Domestic Security Fee

### **Other Fees and Taxes**

- 449 9-1-1 System and Emergency Response Fee
- 454 Domestic Security Fee
- 456 Hotel/Motel State Occupancy Fee and Municipal Occupancy Tax
- 458 Litter Control Fee
- 459 Motor Vehicle Tire Fee

### **CORPORATIONS & PARTNERSHIPS**

### Corporations

- 501 Starting a Corporation
- 502 Filing Responsibilities
- 503 Consequences of Not Dissolving a Corporation
- 504 Tax Rates and Accounting Periods
- 506 Electing S Corporation Status

### **Partnerships**

- 508 Partnership Information
- 510 Partnership Filing Requirements
- 511 Prepayment of Partnership Filing Fee

## INFORMATION FOR INDIVIDUALS ON SALES & USE TAX AND STATE FEES

## General Information on Sales and Use Tax for Individuals

600 General Information on Sales and Use Tax for Individuals

### **Out-of-State Purchases**

602 Out-of-State Purchases

### **Taxability of Leases and Rentals**

608 Taxability of Leases and Rentals

### **Other Fees and Taxes**

- 609 9-1-1 System and Emergency Response Fee
- 610 Atlantic City Luxury Tax, Sales Tax, and Other Fees

63

- 612 Atlantic City Casino Hotel Parking Fee
- 614 Cape May County Tourism Tax and Assessment
- 618 Domestic Security Fee
- 620 Hotel/Motel State Occupancy Fee and Municipal Occupancy Tax
- 621 Motor Vehicle Tire Fee

### OTHER NJ TAX INFORMATION

## New Jersey Division of Taxation Regional Offices

Income Tax Refund Information

Income Tax Refund

Taxpayers' Bill of Rights

720 CATCH Program

718 Taxpayers' Bill of Rights

Inheritance and Estate Tax

722 Inheritance and Estate Tax

713 How to Check the Status of Your

Other Ways to Contact the Division

714 Other Ways to Contact the Division

**CATCH Program/Citizens Against Tax** 

- 702 Camden Office
- 704 Fair Lawn Office
- 705 Neptune Office
- 706 Newark Office
- 708 Galloway Office
- 710 Somerville Office
- 712 Trenton Office

### **Identity Theft**

Cheats

726 Identity Theft

A Accounting Method 7 Address Label 4, 45, 48 Age, Exemption for 6 Alimony 18, 22 Alternative Business Calculation Adjustment 23 Amended Returns 47 Amount You Owe 42 Annuities 12, 15 Archer MSAs 8, 22 Awards, Prizes 18

 B Basis 11 Beneficiaries 18 Blindness, Exemption for 6 Business Income 11, 15

C Cafeteria Plans 8
Capital Gains and Losses 11
Capital Gains Distributions 11
Child and Dependent Care Credit 41
Child Support 8, 18, 22
Civil Unions 4, 5
Commuter Transportation Benefits 8
Contributions to NJ Charitable Funds 43
County/Municipality Code 5, 27, 48, 50
Credit for Employer of Organ/Bone Marrow Donor 34
Credit for Taxes Paid to Other Jurisdictions 30
Credit From 2020 Return 40

D Deceased Taxpayers 46 Dependents 6 Disability— Exemption for 6 Income 8, 12 Disability Insurance Contributions, Excess Withheld 41 Dividends 10 Domestic Partnership 6 Domicile 4 Driver's License Number 44

E Early Retirement Benefits 12 Earned Income Tax Credit 40 Electronic Filing, Opting Out 44 Employee Business Expenses 8 Estates 18 Estimated Tax 40 Exemptions 6, 22 Extension of Time to File 4 Military 46

F Family Leave Insurance Benefits 8 Family Leave Insurance Contributions, Excess Withheld 41
Federal/State Tax Agreement 47
Filing Requirements 3
Filing Status 5
Fiscal Year Filers 5
401(k) Plans 13
Fraudulent Return 47 G Gains and Losses From Disposition of Property 11
Gambling Winnings 18
General Rule Method 12, 15
Gold Star Family Counseling Credit 34
Gubernatorial Elections Fund Check-Off 43

H Health Enterprise Zone Deduction 23 Home, Sale of 11 How to Pay 44

Income— Defined 7 Exclusions 18 Exempt 7 In Respect of Decedent 18, 46 Installment Sales 11 Interest Income 10 Interest on Tax Due 45 Interest on Underpayment of Estimated Tax 34 IRA— Roth 15 Withdrawals 13, 14

K Keogh Plan 12

L Lottery Winnings 18 Lump-Sum Distributions 12, 15, 32

 M Meals and Lodging 8 Medical Expenses 22 Military Personnel (and Spouses) 45 Pensions, Military 12 Moving Expenses 9 Mutual Funds, Reporting Dividends From 10

New York, Income From 32

Organ/Bone Marrow Donation Deduction 23
 Organ/Bone Marrow Donor Employer Credit 34
 Other Retirement Income Exclusion 19

P Part-Year Residents 5

Partners and Partnerships 15, 16
Pass-Through Business Alternative Income Tax Credit 41
Penalties—

Early Withdrawal of Savings 10
On Tax Due 45
Pennsylvania, Income From 30
Pension/Retirement Exclusion 18
Pensions 12, 15
Philadelphia, Income From 32
Postmark Date 4
Principal Residence (Main Home) 4
Privacy Act Notification 47
Prizes, Awards 18

Property Tax Credit **23, 30, 40** Application **47** Property Tax Deduction **23, 27, 30** 

**Q** Qualified Conservation Contributions **22** 

R Refunds 43 Inquiry System 62 Rental Income 15, 17 Residence Furnished by Employer 8, 18 Residency Period 5, 48 Rollovers 12 Roth IRAs 15 Rounding 4 Royalties 15, 17

**S** S Corporations **15**, **16**, **32** Sale of Home 11 Scholarships and Fellowships 18 Self-Employed Health Insurance Deduction 22 Shared Responsibility Payment 36 Sheltered Workshop Tax Credit 34 Sick Pay 8, 9 Signatures 44, 46, 49 Social Security Number 5, 6, 48 Social Security Benefits-Exclusion for Persons not Receiving 19 Taxability of 8 Statutory Employees 9 Students-Dependents Attending Colleges 6

T Tax— Preparers 44 Rate Schedules 61 Table 52 Withheld 40 Tax Assistance 62 Taxpayers' Bill of Rights Inside Back Cover TaxTalk 62 Three-Year Rule Method 12, 15 Trusts 18

U UI/WF/SWF, Excess Withheld **41** Unemployment Compensation **8** Use Tax **34** 

V Veteran, Exemption for 6

W Wage and Tax Statement (W-2) 9
Wages 8
When to File 4, 48
Where to Mail Your Return/Application 45, 49
Which Form to File 3
Who Must File 3
Wounded Warrior Caregivers Credit 41

Application 47

## **Taxpayers' Bill of Rights**

The New Jersey Taxpayers' Bill of Rights simplifies tax administration and ensures that all taxpayers are better informed and receive fair and equitable treatment during the tax collection process. Highlights of the Taxpayers' Bill of Rights include:

### Service-

- Division must respond to taxpayers' questions within a reasonable time period.
- Notices of taxes and penalties due must clearly identify the purpose of the notice and must contain information about appeal procedures.

### Appeals-

• Time to appeal to the Tax Court is generally 90 days.

### Interest on Refunds-

- Interest is paid at the prime rate on refunds for all taxes when the Division takes more than six months to send you a refund.
- You can request that your overpayment of this year's tax be credited towards next year's tax liability; however, interest will not be paid on overpayments that are credited forward.

For more information on the rights and obligations of both taxpayers and the Division of Taxation under the Taxpayers' Bill of Rights, see publication <u>ANJ-1</u>, *New Jersey Taxpayers' Bill of Rights*.

## **Senior Gold Prescription Discount Program**

Senior Gold Prescription Discount Program (Senior Gold) is a State-funded prescription program that helps eligible residents pay for prescribed legend drugs, insulin, and insulin supplies.

### **Eligibility Requirements**

You are eligible for Senior Gold if you meet the following requirements:

- You are a New Jersey resident;
- You are 65 or older **or** you are 18 or older *and* receiving Social Security Title II Disability benefits (you do *not* qualify if you are under age 65 and receiving these benefits on behalf of someone else);
- You meet certain income limits. The annual income limits for 2021 were between \$28,769 and \$38,769 if you are single or between \$35,270 and \$45,270 if you are married or in a civil union (**NOTE:** these limits may change for 2022); and
- If you are Medicare-eligible, you are required to enroll in a Medicare Part D Prescription Drug Plan of your choice. You will be responsible for paying the monthly premium directly to the Medicare Part D plan. You also will be responsible for paying any late enrollment penalty imposed by Medicare for each month you were eligible to enroll in Medicare Part D but did not enroll.

### Benefits

Senior Gold helps eligible New Jersey residents pay for prescription drugs, insulin, insulin needles and syringes, and needles for injectable medicines used for the treatment of multiple sclerosis. Only drugs approved by the Food and Drug Administration are covered. Drugs purchased outside the State of New Jersey are not covered, nor is any pharmaceutical product whose manufacturer has not agreed to provide rebates to the State of New Jersey. The Senior Gold card works together with Medicare Part D Prescription Drug Plans. Senior Gold can reduce out-of-pocket expenses associated with participation in Medicare Part D.

### Where to Get Information

For more information about the Senior Gold program, call 1 (800) 792-9745 or visit the Department of Human Services' website at: *nj.gov/humanservices/doas/home/seniorgolddetail. html* 

# File Electronically skip the paper

## NJE-File

If you're having a tax preparer do your federal <u>and</u> State income tax returns, ask to have them filed electronically. You can also do it yourself through an online tax preparation website or by using off-the-shelf tax software.

## New Jersey Online Filing

Use the free, enhanced, and upgraded New Jersey Online Filing Service to file your 2021 NJ-1040 return. It's simple and easy to follow the instructions, complete your NJ tax return, and file it online. Any resident (or part-year resident) can use it to file their 2021 NJ-1040 for free.

www.njfastfile.com